2020 South Carolina Pest Management Handbook





Table of Measurements and Conversions

Standard Measure	Metric Conversion
Length:	Length:
1 ft = 12 in	1 in = 25.4 mm = 2.54 cm
1 yd = 3 ft	1 ft = 304.8 mm = 30.48 cm
1 mi = 5,280 ft	1 yd = 914.4 mm = 91.44 cm = 0.914 m
1 mph = 88 ft/1 min	1 mi = 1,609 m = 1.61 km
,	1 mm = 0.03937 in
	1 cm = 0.394 in = 0.0328 ft
	1 m = 39.37 in = 3,281 ft
	1 km = 3,281 ft = 0.621 mi
Area:	Area:
1 sq in = 0.007 sq ft	1 sq in = 6.45 sq cm
1 sq ft = 144 sq in	1 sq ft = 929 sq cm
1 sq yd = 1,296 sq in = 9 sq ft	1 sq yd = 8,361 sq cm = 0.8361 sq m
1 ac = 43,560 sq ft = 4,840 sq yd	1 ac = 4,050 sq m = 0.405 h
	1 sq m = 1,550 sq in = 10.76 sq ft
	1 h = 107,600 sq ft = 2.47 ac
Volume:	Volume:
1 tsp = 0.17 fl oz	1 fl oz = 29.5 ml = 0.0295 L
1 tbs = 3 tsp	1 pt = 437 ml = 0.437 L
1 fl oz = 2 tbs = 6 tsp	1 qt = 945 ml = 0.945 L
1 cup = 8 fl oz = 16 tbs	1 gal = 3,785 ml = 3.785 L
1 pt = 2 cups = 16 fl oz	1 ml = 0.033 fl oz
1 qt = 2 pt = 32 fl oz	1 L = 33.8 fl oz = 2.112 pt = 1.057 qt = 0.264 gal
1 gal = $4 \text{ qt} = 8 \text{ pt} = 128 \text{ fl oz} = 231 \text{ cu in}$	
Note: To convert liquid ounces to gallons, multiply by	
0.0078125(.008)	
Weight:	Weight:
4 000000	4 000
1 oz = 0.0625 lb	1 oz = 28.35 g
1 lb = 16 oz	1 lb = 454 g = 0.4536 kg
1 ton = 2,000 lb	1 ton = 907 kg
1 gal of water = 8.34 lb	1 gal of water = 3.786 kg
	1 g = 0.035 oz
	1 kg = 35.27 oz = 2.205 lb
Concentration:	Concentration:
1 part per million (ppm)= 0.00001 percent = 0.013 oz in 100 gal	1 part per million (ppm)= 1 milligram/liter = 1
of water	milligram/kilogram
1 percent = 10,000 ppm	1 percent = 10 grams/liter
0.1 percent = 1,000 ppm	0.1 percent = 1,000 milligrams/liter
0.01 percent = 100 ppm	0.01 percent = 100 milligrams/liter
0.001 percent = 10 ppm	0.001 percent = 10 milligrams/liter
Temperature:	dl 4.0 J - JJ 22
To convert degrees Celsius (°C) to degrees Fahrenheit (°F): multip	ny ny 1.8 and add 32.
Example: 30 degrees °C = 86 degrees °F. (30x1.8+32)	

Example: 50 degrees °F = 10 degrees °C (50-32x0.56). **Abbreviations:** ac = Acre; cm = Centimeter; fl oz = Fluid ounce; ft = Foot or Feet; g = Gram; gal = Gallon; h = Hectare (1h = 10,000 square meters); in = Inch; kg = Kilogram; km = Kilometer; L = Liter; lb = Pound; mi = Mile; oz = Ounce; pt = Pint; m = Meter; mg = Milligram; min = Minute; ml = Milliliter; mm = Millimeter; qt = Quart; sq = Square; tbs = Tablespoon; tsp = Teaspoon; yd = Yard.

To convert degrees Fahrenheit (°F) to degrees Celsius (°C): subtract 32 multiply by 0.56.

2020 South Carolina Pest Management Handbook

The Pest Management Handbook is a set of recommendations developed by Clemson University Extension pest management specialists and university researchers for South Carolina growers. These recommendations were derived from various sources of information available to these contributors at times prior to publishing this handbook and represent their current views on managing field crop pests based on pesticide labels, their own research or experience, and/or through other sources. The chemical recommendations provided here are based on pesticide active ingredients. Pesticide products mentioned here are for applicator convenience and are examples only.

The information in this publication was current as date of printing **January 24, 2020** and applies only to South Carolina. It may not be appriopriate for other states or locations.

The 2020 Pest Management Handbook is also available as an electronic copy on the Clemson University Extension web page: http://www.clemson.edu/extension/rowcrops/

2020 TECHINCAL CONTRIBUTORS

Mike Marshall Extension Weed Specialist, Editor

Edisto Research and Education Center 64 Research Road Blackville, SC 29817 (803) 284-3343 x228 marsha3@clemson.edu

Jeremy Greene Extension Entomologist

Edisto Research and Education Center 64 Research Road Blackville, SC 29817 (803) 284-3343 x245 greene4@clemson.edu

David Gunter Extension Feed Grain Specialist

Edisto Research and Education Center 64 Research Road Blackville, SC 29817 (803) 284-3343 x274 dgunter@clemson.edu

Francis Reay-Jones Extension Entomologist

Pee Dee Research and Education Center 2200 Pocket Road Florence, SC 29506 (843) 662-3526 x208 freayjo@clemson.edu

John Mueller Extension Plant Pathologist

Edisto Research and Education Center 64 Research Road Blackville, SC 29817 (803) 284-3343 x273 imllr@clemson.edu

Dan Anco Extension Peanut Specialist

Edisto Research and Education Center 64 Research Road Blackville, SC 29817 (803) 284-3343 x261 danco@clemson.edu

Katie Moore Pesticide Safety Education Coordinator

Department of Pesticide Regulation 511 Westinghouse Road Pendleton, SC 29670 (803) 417-5198

kcrouch@clemson.edu

Paul Peterson Research Specialist

Pee Dee Research and Education Center 2200 Pocket Road Florence, SC 29506 (843) 307-2966 ppeters@clemson.edu

Benjamin Powell State Extension Pollinator

Baruch Institute of Coastal Ecology and Forest Science Highway 17 North, PO Box 596 Georgetown, SC 29442 (843) 546-1013 bpowel2@clemson.edu

Cory Heaton State Wildlife Specialist

Sandhill Research and Education Center 900 Clemson Road Columbia, SC 29229 (803) 699-3190 heaton2@clemson.edu

Jay Crouch Area Agronomy Agent

Newberry County Extension Office 1860 Wilson Road Newberry, SC 29108 (803) 276-1091 x113 alfredc@clemson.edu

Brian Beer Area Livestock Agent

Lancaster County Extension Office 107 South French Street Lancaster, SC 29721 (803) 283-3302 x115 bbeer@clemson.edu

TABLE OF CONTENTS

Introduction	
Sprayer Calibration	1
Spray Drift Management	3
Sprayer Cleanout	
Pesticide Spray Additivies	
Pesticide Storage and Disposal	
Resistance Management	
Pesticide Application Recordkeeping	
Application Recordkeeping Requirements for Dicamba Tolerant (DT) Crops	
Honeybee Stewardship	
Site of Action for Herbicides	
Crop Replant and Rotation Guide Following Herbicide Application	
Corn	
Weed Control in Corn	19
Corn Insect Control	
Cotton	
Weed Control in Cotton	74
Cotton Insect Management	
Cotton Disease Control	
Cotton Nematode Control	
Forages	
Weed Control in Forage Legumes	127
Weed Control in Grass Forages	
Pasture and Hay Insect Management	
Grain Sorghum	
Weed Control in Grain Sorghum	161
Grain Sorghum Insect Control	
Peanut	
Weed Control in Peanut	179
Peanut Insect Control	
Peanut Disease Management	
Peanut Nematode Control	
Small Grains	
Weed Control in Small Grains	216
Small Grain Insect Control	
Small Grain Disease Control	
Soybean	
Weed Control in Soybean	232
Soybean Insect Control	
Soybean Disease Control	
Soybean Nematode Control	
Sunflower	
Weed Control in Sunflower	286
Tobacco	
Weed Control in Tobacco	292
Tobacco Insect Control	
Tobacco Disease Management	
Tobacco Nematode Control	
Aquatic Weed Control	

INTRODUCTION

SPRAYER CALIBRATION

Mike Marshall, Extension Weed Specialist

Accurate application of pesticides is essential to adequately control target pests, avoid excessive crop injury, and minimize chemical costs and harm to the environment. This has become even more critical in recent years as some pesticide use rates go from pounds per acre to fractions of one ounce per acre. Unfortunately, sprayer calibration is often neglected or avoided. There are many ways to calibrate a sprayer, some more difficult than others. If you have a reliable method with which you are comfortable, stick with it. The following is a guide to a straightforward method.

Sprayer calibration should be done with clean water, *not with the chemical mix in the spray system*. Before you calibrate your sprayer, thoroughly clean it (see Sprayer Cleanout Section for more information). Also, be sure to check for nozzle output uniformity, as defects or uneven wear will cause some nozzles to put out significantly more than others of the same type. To do this, catch and measure the output of *each* nozzle for a specific length of time (30 seconds, 1 minute, etc.) and determine the average output per nozzle (total combined output of all nozzles divided by the number of nozzles). Discard and replace any nozzle that varies more than 5 percent from the average.

1/128 acre method:

This is perhaps the most frequently used and quickest method of calibration. It involves measuring a specific driving distance rather than an area. Follow these steps to calibrate by the 1/128 acre method.

- Measure a specific distance in a field according to table 1. Select a driving distance which matches the nozzle spacing on your boom (for broadcast sprays) or row spacing you use (for band applications). The distance should be measured in a field typical of those you will be spraying, rather than a smooth surface.
- 2. Select a gear and engine speed combination which will allow you to comfortably drive across your fields and develop adequate spray pressure for the selected nozzles on your rig. Drive the measured distance at your preselected gear and engine speed combination and record the time required to drive the distance in *seconds*. To improve precision, you

may want to time two or more separate runs and take the average of two runs.

Table 1. Distance calibration table for sprayers

Nozzle or	Distance to	Nozzle or	Distance to
Row	time for	Row	time for
spacing	calibration	spacing	calibration
(inches)	(feet)	(inches)	(feet)
40	102	26	157
38	107	24	170
36	113	22	185
34	120	20	204
32	127	18	227
30	136	16	255
28	146	14	291

- 3. Park the sprayer and, using a measuring cup or bucket, catch the spray output from a single nozzle for the length of time it took you to drive the measured distance in step one. Be sure that the sprayer is running at the same engine speed and spray pressure. *Note*: For banding rigs where you used row spacing to determine the distance in step 1 and where more than one nozzle is directed to the row, catch the output for all nozzles directed to a single row.
- 4. The total amount of water, measured in ounces, collected per nozzle or row in step 3 equals gallons per acre (GPA).

Determining how much herbicide product to add to the spray tank:

Now that you have successfully calibrated your sprayer, the next step is to determine how much chemical you need to add to the tank.

1. Divide the tank capacity by gallons per acre to get the number of acres a full tank can spray:

[Tank capacity (gallons) ÷ GPA]_= Number of acres covered by one full tank

2. Multiply the recommended pesticide rate from the label (pt/A, oz/A, lb/A, etc.) by the number of acres covered by a full tank (from step 1.)

3. **Note:** All pesticide rates in this handbook are given as *broadcast rates*. For *band applications*, you must adjust the rate using the following formula:

[Band Width × Broadcast Rate] ÷Row Width = Band Rate

Examples of calibration & how much to put in the tank.

Broadcast Application:

You plan to spray generic glyphosate herbicide, plus a nonionic surfactant for burn-down prior to planting cotton. Your sprayer has a uniform nozzle spacing of **18 inches.** You have thoroughly cleaned your sprayer and replaced all non-uniform nozzles (and yes there were some!)

- 1. From **Table 1**, note that the distance to drive is **227 feet**. Measure this distance in the field to be sprayed.
- 2. Set your throttle and drive the **227 feet** for several runs. Let's say that it took you an average of **39 seconds** to drive this distance.
- 3. Now, at the same engine speed and at your desired spray pressure, and with your sprayer standing still, catch the output in *ounces* for 39 seconds from any *one* nozzle, the average time it took your rig to travel the 227 feet. You catch 20 ounces during the 39 second time period. Therefore, your sprayer output is **20 GPA**.
- 4. After reading the generic glyphosate label and the weed control recommendations for cotton, you decide to spray glyphosate at **1 qt/A**, plus a nonionic surfactant at **1 qt/100 gallons** of spray mix. Let's assume you have a 500-gallon spray

How many acres will one tank load cover?

[500 gal tank÷ 20 GPA] = 25 acres covered by one tank load

So, 1 qt/A \times 25 acres = **25 quarts** (\sim 6.25 gallons) of glyphosate per tank load

What about the surfactant:

500 gal × (1 qt/100 gal) = 5 qts. surfactant per spray tank load.

Band Application:

You plan to apply Staple herbicide plus nonionic surfactant in a **19 inch band** on **38 inch rows**. Your banding rig is set up with three nozzles directed to the band on each row. Your sprayer has been thoroughly cleaned, and the nozzles are uniform in output, after replacing those out of range.

- Using the chart again, the distance to travel for a 38 inch row is 107 feet. You measure your course drive it several times. Let's assume it took an average of 18 seconds.
- 2. Park the sprayer and at the same engine speed and your desired pressure, collect the output of each of the three nozzles for 18 seconds. If the *combined* total output of the three-nozzle band cluster is, for example, 25 ounces, the sprayer is applying 25 gallons per acre.
- Now, let's say your sprayer has a 200 gallon tank.
 The broadcast rate for Staple is 2.2 fl oz/A, and nonionic surfactant is to be added at 1 qt/100 gal. of spray mix.

[200 gal tank÷25 GPA] = 8 acres covered per tank

4. Now, reduce the rate for a 19 inch band:

[19 inch band÷ 38 inch broadcast] ×2.2 oz/A Staple product = 1.1 oz/A Staple

Therefore: 8 acres × **1.1 fl oz/A = 8.8 fl oz Staple needed** per tank

Surfactant needed per tank is, 200 gallon tank × (1 qt surfactant/100 gallon spray). = **2 qts. nonionic surfactant** per tank

Note: the surfactant rate in this example is calculated based on *amount per volume of spray mix*, rather than amount per acre, it is calculated the same as for broadcast applications.

Post-Directed and Hood Applications:

You plan to use a hooded sprayer to make post-directed and hooded applications in your **38 inch row** cotton. Given, the gallon per acre (GPA) under the hood needs to match as close as possible to the GPA of your post-directed band. The hooded rig is set up to use **two nozzles** post-directing on a **13 inch band** and has **three nozzles** under the hood spraying a **25 inch band**.

Scenario 1: One pump applying one tank mix.

- The distance to travel for a 38 inch row is 107 feet (Table 1). You measure your course and drive it. Let's assume it took an average of 18 seconds.
- 2. Park the sprayer and at the same engine speed and at the desired pressure and collect the output of the three nozzles under the hood for 18 seconds. Combine the output of the three nozzles and measure. The combined total, for example 20 ounces, equals the application rate in GPA. In this case your hoods are applying at 20 GPA.
- 3. Next, with your sprayer running at the same engine speed and pressure, collect the output of the **two post-directing nozzles**. Combine the output from these **two nozzles** and measure. The combined total, for *example 13 ounces*, equals the application rate in GPA. In this case the post directing nozzles are applying at **13 GPA**.
- 4. Remember, you want the application rate to be the same for both the post-directed and hooded application. To accomplish this, decide which application rate fits your needs. In this example, we will assume that **13 GPA post-directed** is ideal. To get your hooded application to be **13 GPA**, instead of **20 GPA**, reduce the size of the spray tips under the hood and re-run the calibration procedure. Continue this process until your hooded application rate and post-directed application rate are similar.

Scenario 2. Two (2) pumps applying separate tank mixes.

- 1. From **Table 1**, the distance to travel for a **38 inch row** is **107 feet**. Your course is measured, and you drive it. Let's assume it took **18 seconds**.
- Park the sprayer and at the same engine speed and desired pressure, collect the output of the three nozzles under the hood for 18 seconds. Combine the output of the three nozzles and measure. The combined total, for example 18 ounces, equals the application rate in GPA. In this case the hoods are applying at 18 GPA.
- 3. Next, with the sprayer running at the same engine speed and desired pressure, collect the output of the **two post-directing nozzles**. Combine the output from these two nozzles and measure. The combined total, *for example 15 ounces*, equals the application rate in GPA. In this case the post directing nozzles are applying at **15 GPA**.
- 4. Remember, you want the application rate to be the same for both the post-directed and hooded application. To accomplish this, decide which application rate fits your needs. In this example, we will assume that 15 GPA post-directed is ideal. To

- get your hooded application to be 15 GPA instead of 18 GPA, you have two (2) options.
- a) First reduce the pressure for the pump applying under the hood. Caution: Be sure that after reducing the pressure the spray tip still produces an acceptable spray pattern. Repeat the calibration procedure. Continue this process until your hooded application rate and post-directed application rate are similar.
- b) The second option is to *change to a smaller spray tip size under the hood* to reduce the application rate to 15 GPA. Repeat the calibration procedure. Continue this process until your hooded application rate and post-directed application rate are similar.

SPRAY DRIFT MANAGEMENT

Mike Marshall, Extension Weed Specialist

A variety of factors including weather conditions (e.g., wind direction, wind speed, temperature, and relative humidity) and method of application (e.g., ground, aerial, and airblast) can influence pesticide drift. The applicator must evaluate all factors and make appropriate adjustments when applying pesticides.

- ✓ READ the PESICIDE LABEL for guidelines on preventing drift!
- ✓ Select a nozzle that maximizes product performance (i.e., small droplets for contact herbicides, such as paraquat) and minimizes spray drift potential (i.e., ultra-coarse droplets for auxin type herbicides, such as dicamba).
- ✓ Use recommended spray pressure according to the nozzle manufacturer guidelines.
- ✓ Don't apply pesticides under windy or gusty conditions (do not spray when wind speeds are greater than 15 mph).
- ✓ Use the minimum boom height according to nozzle manufacturers recommendations. Spray drift increases as boom height increases.
- ✓ Use a hand-held anemometer to determine wind speed and direction at the application site.
- ✓ Don't spray when the wind is less than 3 mph to avoid spraying in temperature inversions where vertical mixing of the air is limited.
- ✓ Maintain required buffer zones according the label instructions.
- ✓ Utilize drift control/reduction agents in your tank mix.
- ✓ *If possible*, don't spray when the temperature is above $90 95^{\circ}F$.

✓ Before spraying, document your surroundings, especially the location, direction, and distance of susceptible crops and sensitive sites relative to the treated site.

As an applicator, **YOU** are responsible for where the chemicals from your spray rig go!

SPRAYER CLEANOUT

Mike Marshall, Extension Weed Specialist

Residues of pesticide solutions left in sprayer tank or lines can cause severe damage later if applied to susceptible crops. For example, traces of growth regulator type herbicides used for burndown and/or pasture weed control, including 2,4-D amine/ester, can create serious problems if accidently applied to susceptible broadleaf crops such as tobacco, cotton, tomatoes fruiting vegetables, and other susceptible plants. Most of these herbicides, particularly the oilbased formulations of 2,4-D and Crossbow, are difficult to thoroughly wash out of a sprayer. Therefore, using a dedicated sprayer for application of these growth regulator type herbicides is recommended.

The sulfonylureas and imidazolinones herbicides, including Accent, Classic, Exceed, Staple, and Scepter, have also created sprayer cleaning challenges. These herbicides have a high unit activity (a small amount of product that is left in the sprayer is very active on a per acre basis). Tiny amounts of these dry materials can cause severe damage to non-target, susceptible crops. Some pesticides have specific clean-out instructions outlined on the label and should be followed explicitly to prevent subsequent contamination and injury of the next sensitive crop sprayed by the applicator.

Your tank is only one part of the sprayer. It is relatively easy cleaning the tank, but if chemical residues are left in the hoses, strainers, and pump, serious crop damage can still occur. Pesticides can be absorbed into the hoses, especially if left for extended period of time, in addition to polyethylene or fiberglass tanks, where they can remain for a long time. Some dry flowable and wettable powder formulations can precipitate out of solution and accumulate on the bottom of the spray tank and suction line, particularly in sprayers with poor agitation. The longer a spray mix is left in the system, the greater is the potential contamination problem the next time you use the sprayer. Sprayers should be cleaned as soon as possible and pesticide spray mixtures (especially dry pesticide formulations suspended in water) should never be allowed to sit in the sprayer overnight or longer.

Personal protective equipment that is recommeded on the pesticide label for that product should be worn during clean-up. Do not clean sprayers near wells, sink holes, creeks or other surface water, or near desirable vegetation.

Some pesticide labels recommend a specific sprayer cleaning agent and procedures on the label. For example, Valor SX product label recommends a specific tank mix cleaner product (i.e., Valent tank cleaner) after each use of a flumioxazin containing product. Other pesticides recommend adding household ammonia at 1 gallon of ammonia for each 100 gallons of water. Ammonia is also useful for removing 2,4-D ester residues left in the sprayer because ammonia changes the less soluble ester into a more highly water-soluble ammonium salt of 2,4-D. Many commercial tank cleaners are available and most do an excellent job, if properly used, of cleaning a sprayer tank and components. They are just like ammonia in that plenty of water and proper procedure are required.

Sprayer cleaning procedure for pesticides

- 1. After spraying, drain the sprayer, boom and lines in an area appropriate for rinsate disposal. Do not allow the spray solution to remain in spray boom lines overnight prior to flushing the system.
- 2. Flush the tank, hoses, boom, and nozzles with clean water. Open boom ends and flush if appropriate.
- 3. Inspect and clean all strainers, screens, and filters.
- Prepare a commercial detergent, sprayer cleaner, or ammonia according to the manufacturer's directions.
- 5. Take care to wash all parts of the tank including the inside top surface. Start agitation in the sprayer and thoroughly recirculate the cleaning solution for at least 15 minutes. All visible deposits must be removed from the spraying system.
- 6. Flush hoses, spray lines, and nozzles for at least 1 minute with the cleaning solution.
- 7. Repeat the previous steps for 2 additional times to accomplish an effective triple rinse.
- 8. Remove nozzles, screens, and strainers and clean separately in the cleaning solution after completing the above procedures. Drain the sump, filter, and lines.
- 9. Rinse the complete system with clean water.
- 10. Clean and wash off the outside of the entire sprayer and boom.
- 11. Dispose of rinsate from all the steps above in an appropriate manner that complies with all applicable local, state, and federal requirements, laws, and regulations.

Sprayer cleaning procedure for Xtendimax, Engenia, FeXapan, Enlist One, Enlist Duo herbicides:

- 1. Completely drain the spray system including pumps, lines, and spray boom for at least 5 minutes.
- 2. Fill the spray tank with clean water to at least 10% of the total tank volume and circulate the solution through the entire system so that all internal surfaces are contacted for at least 15 minutes to complete the first rinse of the application equipment. Spray the solution from the tank out through the boom.
- 3. Completely drain the spray system including pumps, lines, and spray boom for at least 5 minutes; remove and clean filters and strainers.
- 4. During the second rinse, fill the container with clean water to at least 10% of the total tank volume. The addition of tank cleaning agents may be used at the manufacturer's recommended rates. Circulate the solution through the entire system for at least 15 to 20 minutes. Let the solution stand for several hours or overnight. Spray the solution out of the tank through the boom.
- 5. Completely drain the spray system including pumps, lines, and spray boom for at least 5 minutes.
- 6. Fill the spray tank with clean water to at least 10% of the total tank volume and circulate the solution through the entire system so that all internal surfaces are contacted for at least 15 minutes to complete the third rinse of the application equipment. Spray the solution out of the tank through the boom.
- 7. Completely drain the spray system, remove nozzles tips and strainers and clean them separately.
- 8. Clean and wash off the outside of the entire sprayer and boom.
- 9. Dispose of rinsate from all the steps above in an appropriate manner that complies with all applicable local, state, and federal requirements, laws, and regulations.

Important: Remember to clean all other associated application equipment. Personal protective equipment, as prescribed on the label, should be worn during the clean-up process and do not clean sprayers near wells, sink holes, creeks or other surface water, or near desirable vegetation.

PESTICIDE SPRAY ADDITIVES

Mike Marshall, Extension Weed Specialist

Spray Additives

A spray additive is any substance added to an herbicide tank mix to enhance performance. Adjuvants are classified based on their use rather than chemistry. Adjuvants types include surfactants, emulsifiers, wetting agents, stickers, de-foamers, compatibility agents, crop oils, and drift control agents.

Types of Spray Additives:

Surfactants (surface-active-agent): Are used to improve emulsifying, dispersing, spreading, wetting, or other surface modifying properties of a liquid. Three types of surfactants are emulsifiers, wetting agents, stickers. Choose a non-ionic surfactant based on composition. A surfactant with 80% or greater active ingredient is a desirable choice.

Emulsifiers: Substances that promote suspension of one liquid in another. They are most commonly used to disperse oil in water. These are usually contained in the herbicide package formulation.

Wetting agents: Reduce interfacial tensions between surfaces that would normally repel each other. These allow a spray solution to spread and adhere better to waxy cuticles of plants. Nonionic surfactants (NIS) are the type usually added to a spray tank. They are good dispersing agents, stable in cold water, and have low toxicity to plants and animals.

Stickers: Adjuvants that promote adherence of herbicides to the plant foliage. They reduce runoff potential during application and wash off by rainfall. These are usually blended with wetting agents to provide better coverage and are called spreader-stickers.

Antifoaming Agents: These materials reduce foaming tendency of some pesticides in a sprayer system so that pumps and nozzles can operate effectively.

Compatibility Agents: Aid in holding herbicides in solution when mixed with pesticides or fertilizers.

Crop Oils: These are non-phytotoxic light petroleum or vegetable oils that contain surfactants. Crops oils are used much like a surfactant; but they tend to temporarly burn crop foliage. Choose crop oil which contains 80% or greater oil, and the rest as surfactants or emulsifiers.

Drift Control Agents: Materials used to reduce the number of fine particles in the spray pattern which could move from the application site and result in drift damage.

PESTICIDE STORAGE AND DISPOSAL

Mike Marshall, Extension Weed Specialist

Store pesticides in a cool and dry place, preferably in a locked, detached structure, in their original container with intact and readable labels. Also, pesticides should not be stored with seed, gasoline, fuels, and other flammable solvents.

The proper container rinse procedure requires that you plan accordingly:

- ✓ Read and follow label directions!
- ✓ Wear the required protective clothing and equipment.
- ✓ Rinse containers immediately after emptying because pesticides will dry or solidify quickly and become difficult to remove.
- ✓ Consider the volume of the rinsate when filling the sprayer tank. Leave enough room in the sprayer tank to accommodate the rinsate before filling the tank.
- ✓ Have back-flow protection when filling the sprayer tank and rinsing the container.

There are two acceptable ways to rinse empty pesticide containers:

1) Triple-rinsing or

2) Pressure-rinsing (jet-rinsing) using an EPA approved device specifically manufactured to wash container interiors.

Triple-rinse container instructions:

- Allow empty pesticide container to drain into the sprayer tank for at least 30 seconds.
- ✓ Fill container one-quarter full of clean water or appropriate spray rinse diluent. Replace cap securely and roll, swirl and shake the contents vigorously for at least one full minute to rinse all surfaces!
- ✓ Remove container cap and empty rinsate into the spray tank. Allow the container to drain for at least 30 seconds.
- ✓ Repeat the fill, shake and drain procedure two (2) more times, using clean water.
- ✓ Properly dispose of the rinsed containers as soon as possible. Dispose of caps with the containers unless recycling.
- ✓ Plastic and plastic-lined bags can be triple-rinsed. For paper and fiber bags and similar containers, completely empty the contents into the tank. Open both ends of the container to remove any remaining pesticide and to prevent reuse.

How to pressure-rinse containers:

- ✓ Allow the empty pesticide container to drain into the sprayer tank for at least 30 seconds.
- ✓ Hold the container upside down over the sprayer tank opening so that rinsate will run into the sprayer tank. For ease and safety, puncture through the bottom of metal containers and through the side of plastic containers with appropriate tool or pressure-rinsing nozzle-follow specific manufacturer directions.
- ✓ Thoroughly rinse the empty container for the time interval recommended by the pressure-rinse nozzle manufacturer, but no less than 30 seconds, using at least 40 psi water pressure.
- ✓ Properly dispose of your rinsed containers as soon as possible. Dispose of caps with containers, unless recycling. Caps are not recyclable.

RESISTANCE MANAGEMENT

Mike Marshall, Extension Weed Specialist

Repeated applications or use of pesticides with the same mode-of-action – herbicides, insecticides, fungicides, nematicides, rodenticides, and others - can lead to the selection of individuals or biotypes that are resistant to that pesticide. Applicators are encouraged to rotate products with differing modes of action within a crop year. Many pesticide labels now give detailed guidance.

Resistance may be defined as "a heritable change in the sensitivity of a pest population that is reflected in the repeated failure of a product to achieve the expected level of control when used according to the label recommendation for that pest species".

Resistance arises through the over-use and/or misuse of a pesticide against a pest species and results from the selection of resistant biotypes and the resulting populations that are resistant to that pesticide and its mode of action (MOA). Pesticides do NOT cause the mutations for resistance.

In most cases, not only does resistance render the selecting compound much less effective but it often also confers cross-resistance to other chemically related compounds. Cross-resistance occurs when resistance to one pesticide confers resistance to another pesticide, even where the pest has *not* been exposed to the latter product.

The objective of successful Pesticide Resistance Management is to delay the evolution of pest resistance to pesticides, or to help regain susceptibility in pest populations in which resistance has already arisen.

Because many pest populations are usually present in large numbers and quickly reproduce (especially mites, many insects and most plant pathogens), there is always a risk that pesticide resistance may evolve quickly, especially when pesticide are misused or over-used.

If you obtain less control of a pest with a given pesticide than you are accustomed to, or believe is reasonable to expect, *first* check to be sure that you applied the pesticide properly according to the label instructions. If you made your application properly, next consider if there were any extreme environmental conditions – very hot, very cool, heavy rain, etc. If none of these conditions existed, or are not believed to influence the product's performance, then pesticide resistance is a possibility.

Doing everything you can to delay pesticide resistance is important for the obvious reasons. Currently, there are few to no new modes-of-action being developed in the pesticide market. This lack of new alternatives gives us few choices when it comes to switching to a different pesticide when resistance arises. For instance, there have not been any significant new modes-of-action for herbicides in about three decades. While new herbicide products are coming onto the market, often in conjunction with herbicide resistant crop varieties, the herbicides themselves are some of the oldest herbicides we have, for instance 2,4-D.

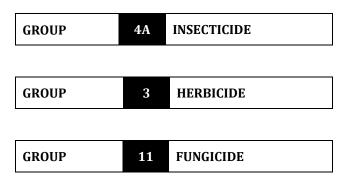
There are several ways to delay pesticide resistance. The best is to use Integrated Pest Management (IPM) and to use economic injury thresholds to determine when to apply a pesticide(s). Other methods include rotating crops to prevent buildup of the same pest populations over time, to use the lowest effective rate or rate recommended by the pesticide label or a knowledgeable expert and make spot or perimeter applications on small or defined pest populations. When using pesticides, rotate pesticide modes of action by rotating pesticide chemical families.

For most growers, however, knowing what pesticides to use to do this has been difficult because of a lack of knowledge of the many different modes of action. Until recently pesticide labels did not provide much information to assist in these decisions.

To help growers and others combat pesticide resistance several national and international resistance action committees have been formed by the pesticide industry and others to address the problem of pesticide resistance. These committees are based on the different major pesticide groups. So, for herbicides there is an

Herbicide Resistance Action Committee (HRAC), an Insecticide Resistance Action Committee (IRAC) for insecticides, a Fungicide Resistance Action Committee (FRAC) for fungicides, and so on. These committees have studied the modes of action of the respective pesticide families and developed a system to help growers and others better select pesticides from different pesticide chemical families to allow users to effectively rotate the modes of action and thus combat pesticide resistance in their pests. This information is now appearing on pesticide labels. In addition to the system developed by the respective Action Resistance Committees, many pesticide manufacturers are beginning to supply information on resistance management on their labels in "Resistance titled sections Management". To date, generic pesticide products tend not to have as much information as brand name pesticide products.

When you want to rotate modes of action against your pests, first make sure that whatever pesticide you select is labeled for your intended use. Next, look for a pesticide group number on the label, or a statement indicating the pesticide group. Using these pesticide group numbers, you do not have to know or understand the complex modes of action of these chemicals, you should select a product(s) with a *different* group number that is labeled for your pest management need. Examples of group numbers when they appear on pesticide labels are usually in the upper right-hand corner of the label, look like this:



PESTICIDE APPLICATION RECORDKEEPING

Katie Moore, Pesticide Safety Coordinator

Certified Private Applicators are required to keep records of their applications of Restricted Use Pesticides (RUPs). This federal requirement is administered by the

USDA and in South Carolina is enforced by the Department of Pesticide Regulation.

The information – "data elements" – required to be kept are minimal. Private Applicators will likely want to record more information on their applications, all their applications, to help with their present and future pest management efforts. Good records help you trouble-shoot application problems and duplicate pest management successes.

The data elements required to be kept on each RUP application are:

The brand/product/trade name of the pesticide
EPA product Registration Number
Total amount of pesticide product applied
Size of area or the number of units treated
Crop or Site applied to
Actual location of the application
Date of application: Month, Day, Year
Certified applicator name and license number

Records must be made within 14 days of each application of a RUP. Records must be maintained for a minimum of two (2) years from the date of the application.

Spot treatments: Spot applications are small applications which total less than 1/10th of an acre, and

they are made in the same day. Spot applications do *not* apply to nurseries or greenhouses.

F	or Spot treatments, you must record:
	Date of application - month, day, year
	Brand or product name
	EPA Registration Number
	Total amount of pesticide applied
	Location of the pesticide application, designated as
	"spot application" with a brief description.

Record keeping tips:

Record all three (3) identifiers for your RUP. *They're all on the label!*

- The Product or Brand (Trade) name
- The Common Chemical name of the active ingredients
- The EPA Registration No.

Keep additional information that will help YOU better achieve YOUR pest and pesticide management objectives. For instance, amount of water used, spray pump pressure, boom height, nozzle spacing tip used, tractor speed or rpms, other equipment settings, and weather information such as temperature, rainfall the 24 hours before and 24 hours after the application, wind speed (recorded at the site of the application at the time of the application), notes on any application problems, and any other information that would be useful to *you*.

You are required to keep records of any worker or handler pesticide safety training you conduct or have conducted for your ag employees.

APPLICATION RECORD KEEPING REQUIREMENTS FOR DICAMBA TOLERANT CROPS

Mike Marshall, Extension Weed Specialist

Applicators must keep the following records for a period of two years, records must be generated within 72 hours of application of a DICAMBA product in a DT crop, and a record must be kept for every individual application. Records must be made available to State Pesticide Control Official(s), USDA, and EPA upon request. The following information must be recorded and kept as required by the Federal Pesticide Record Keeping Program, 7 CFR Part 110:

- 1. Full name of certified applicator
- 2. Certification number of certified applicator
- 3. **Product name**
- 4. **EPA registration number**
- 5. **Total amount applied**
- 6. **Application month, day, and year**
- 7. **Crop Planting Date**
- 8. **Start and Finish Times:** the time the applicator begins and the times the applicator completes applications of the dicamba product.
- 9. **Location of the application**
- 10. Crop or site receiving the application
- 11. Size of the treated area
- 12. **Training requirement*:** Proof that the applicator completed a dicamba specific training course.
- 13. **Application Timing:** Whether the applicator applied this product preemergence or, the number of days after planting if applicator applied this product postemergence.
- 14. **Receipts of purchase:** Receipts for the purchase of the dicamba product.
- 15. **Product Label:** A copy of the dicamba product label(s), and any state special local needs label that supplements this label.
- 16. Sensitive Areas, Sensitive Crops, and Residential Area Awareness: Document/record that the applicator checked an applicable sensitive crop/speciality crop registry; and document that the applicator surveyed neighboring fields for any sensitive areas or sensitive crops prior to application. The applicator must be aware that WIND DIRECTION may vary during the application. If wind direction shifts

- such that the wind is blowing toward neighboring sensitive crops or residental areas, **STOP** the application. At minimum, records must include the date of applicator consulted the sensitive crop/speciality crop registry, and the name of the speciality crop registry that applicator consulted.
- 17. **Buffer Requirement:** Record of the buffer distance calculation and any areas included within the buffer distance calculations.
- 18. **Spray System Cleanout:** Document that the applicator complied with the Spray System Cleanout section of the product label. At a minimum, records must include the date the applicator performed the cleanout, and cleanout method that the applicator followed.
- 19. **Tank Mix Products:** A list of all products (pesticides, adjuvants, and other products) that the applicator tank mixed with this product for each application. Include EPA registration numbers in the case of any pesticides.
- 20. **Nozzle Selection:** Which spray nozzle the applicator used to apply this product, and the nozzle pressure the applicator set the sprayer to perform.
- 21. **Air Temperature**: The air temperature at boom height at the time the applicator starts and finishes applications of the dicamba product.
- 22. **Wind Speed and Direction:** The wind speed at boom height at the time the applicator starts and finishes applications of this product, and the wind direction at the time the applicator starts and finishes applications of the dicamba product.

^{*}Training Requirements: Prior to applying a dicamba product in a DT crop, ALL CERTIFIED APPLICATORS must attend a dicamba training course provided by Clemson Extension and your County Agent. Dicamba application recordkeeping forms can be downloaded from the following websites: www.xtendimaxapplicationrequirements.com and www.engeniastewardship.com/documents/Application Record Keeping Dicamba 2019.pdf.

HONEY BEE STEWARDSHIP

Benjamin Powell, Extension Apiculturist

Honey bees are our most beneficial insect. The estimated value of honey bee pollination in the US is \$19 billion. Many commercially grown crops in South Carolina are heavily dependent on honey bees for good pollination. Annual farm cash receipts of crops harvested in South Carolina that are dependent on honey bees for pollination are estimated at \$25 million. This does not include homegrown vegetables and fruits and plants for wildlife that are highly dependent on bees for pollination. Some of the fruits and vegetables that are highly dependent on bees for pollination are apples, cantaloupes, cucumbers, squash, strawberries, and watermelon.

Use integrated pest management recommendations whenever possible to minimize harmful effects to our beneficial insects. Many pesticides are extremely toxic to bees. Those pesticides that are toxic or highly toxic to bees will have a bee protection warning statement on the label. The pesticide applicator should always review the product label directions carefully before each use and follow the guidelines to protect our pollinators, which include native bees as well as honey bees. Keep in mind that even herbicides and fungicides can have negative effects on insect pollinators and can have synergistic effects when combined with other pesticides.

It is not only the formulation of the chemical pesticide that is important, applicators must also be aware of the proper dose. Pesticides should be used only when necessary, especially if flowering plants are present or nearby and are attractive to bees. Select the least toxic pesticide to get the job done when possible and use the least hazardous method of application. Granular pesticide formulations are safest. Directed sprays applied with ground equipment are the next safest method for applying pesticides to protect bees. Aerially applied dusts or sprays are the most likely to contact bees and cause problems. Apply pesticides when air is calm to reduce drift into areas where bees may be foraging or nesting. If a pesticide application is necessary, apply in the evening when bees are not present. If managed bee colonies are present, it is best to give the beekeeper plenty of notice (3-4 days if possible) of your intentions. The beekeeper has the option to relocate their beehives if adjacent fields are to be sprayed. If there are many beehives or hives that cannot be moved on short notice, the beekeeper may cover their beehives with wet burlap for no longer than 2 days. It will be necessary for the beekeeper to spray covered hives with water and keep the burlap wet, especially in hot weather.

Beekeepers are advised to cooperate with growers in the area to help protect bees and are encouraged to have a contract with the landowner. Beekeepers should scout the area before bee colony placement to gain a good understanding of local farming practices, especially the use of highly toxic pesticides. Beekeepers are ill advised to place their colonies in high pest density areas, as they may require multiple pesticide applications. An example is cotton-growing areas where various pests are expected. Beekeepers should post their name and contact information in the apiary or on colonies for identification purposes. Information on the relative toxicities and environmental impacts of specific pesticides to honey bees and natural enemies may be found at www.ipm.ucdavis.edu and nysipm.cornell.edu/eiq.

Mosquito abatement programs should take into consideration the protection of our insect pollinators. Many of the pesticides used to kill mosquitoes will also kill honey bees. Beekeepers are urged to contact county officials who manage mosquito abatement programs to inform them of the location of their apiaries, so their honey bees can be protected.

Clemson University has started a bee stewardship program to facilitate communication between beekeepers and pesticide applicators and prevent accidental poisoning of honey bees. Beekeepers can map their hive locations and licensed pesticide applicators can access this information when they have an application planned. The applicator can then contact the beekeepers in the area or avoid applying pesticides near the hives. Interested individuals from both sides of this issue are encouraged to read more about the program on the Clemson University Beekeeping website. To sign up, please use the appropriate link below.

For pesticide applicators:

http://www.kellysolutions.com/clemson/pesticideapplicationnotifications/

For beekeepers:

http://www.kellysolutions.com/clemson/beekeepers/

SITE OF ACTION FOR HERBICIDES

Mike Marshall, Extension Weed Specialist

Site of Action Group	MOA	Chemical Family (ies)	How it kills the plant	Product Examples
1	ACCase Inhibitors	Arloxyphenoxy propionate (FOPS)	Blocks the first step in fatty acid synthesis in grasses, broadleaves are naturally resistant to the fops and dims due to an insensitive ACCase	FOPS: Assure II, Fusilade DX
		Cyclohexanedione (DIMS)	enzyme.	DIMS: Select MAX, Poast Plus
2	ALS Inhibitors	Sulfonylurea (SU)	Blocks the production of branched chain amino acids (isoleucine, leucine, and valine) in the plant. Plant death occurs due to insufficient	SU: Accent, Classic, Beacon
		Imidazonlinone (IMI)	branched chain amino acid levels at the growing points.	IMI: Cadre, Raptor, Scepter
		Pyrimidines (PM)		PM: Staple
3	Microtubule Protein Inhibitor	Dinitroaniline (DNA)	Interferes with the alignment of the spindle apparatus during mitosis and prevents normal cell division in root tissue.	DNA: Prowl, Treflan, Sonolan
4	Synthetic Auxins	Phenoxy (PX)	Synthetic auxins mimic the natural plant hormone IAA. These herbicides affect cell wall	PX: 2,4-D, 2,4-DB
		Benzoic Acid (BA)	plasticity and nucleic acid metabolism which leads to inhibited cell division and growth in the meristem regions (growing points).	BA: Clarity, Banvel, Status
		Carboxylic Acid (CA)		CA: Stinger, Milestone
5	Photosystem II Inhibitor	Triazine (TZ)	PS II herbicides inhibit photosynthesis by binding to the Q _B -binding site on the D1 protein of the photosystem II complex in the chloroplast. It blocks electron flow from Q _A to	TZ: Atrazine, Simazine, Caparol
		Triazinone (TN)	Q _B and stops CO ₂ fixation and production of ATP	TN: Sencor
6		Nitriles (NT)	and NADPH ₂ which is the energy needed for plant growth and development. Plant death occurs due to excess free radicals destroying cell	NT: Buctril
		Benzothiadiazinones (BZ)	membranes.	BZ: Basagran
7		Ureas (UR)		UR: Lorox, Direx, Cotoran
8	Fatty Acid/Lipid Biosynthesis Inhibitor	Thiocarbamate (TB)	Most susceptible plants fail to emerge from the soil. Germination is not inhibited but growth of grass coleoptiles/broadleaf epicotyls ceases below soil surface	TB: Tillam
9	EPSP Synthase Inhibitor	Glycines (GC)	Glycines inhibit EPSP synthase enzyme which leads to the depletion of the aromatic amino acids tryptophan, tyrosine, and phenylalanine.	GC: Glyphosate

Site of Action Group	MOA	Chemical Family (ies)	How it kills the plant	Product Examples
10	Glutamine Synthesis Inhibitor	Phosphinic Acids (PA)	Phosphinic acids inhibit the activity of glutamine synthetase which converts glutamate and ammonia to glutamine. Accumulation of ammonia to lethal levels destroys plant cells and tissue.	PA: Liberty
12	Phytoene Desaturase Inhibitor	Pyridazinone (PZ)	Pyridazinone inhibits the phytoene desaturase enzyme in the carteniod biosynthesis pathway Isoxazolidinone inhibits the 1-deoxy-D-	PZ: Solicam, Zorial, Brake
13	DOXP synthase Inhibitor	Isoxazolidinone (IA)	xyulose 5-phosphate synthase (DOXP), a key component in the plastid isoprenoid biosynthesis pathway. Pyrazole and triketones inhibit the 4-	IA: Command
28	HPPD inhibitor	Pyrazole (PA)	hydroxyphenyl-pyruvate dioxygenase (4-HPPD) which affects carotenoid biosynthesis.	PA: Balance, Corvus
		Triketone (TE)	These herbicide families deplete the carotenoid (accessory pigments in photosynthesis) pool that protects chlorophyll in the plant which results in a characteristic bleaching (white) of the plant tissue.	TE: Callisto, Impact, Laudis
14	PPO inhibitors	Diphenylether (DE)	These herbicides inhibit the photoporphyrinogen oxidase (PPO), an enzyme that is responsible for chlorophyll and	DE: Flexstar, Reflex, Blazer, Cobra
		N- phenylphthalimide (NP)	heme biosynthesis. PPO inhibition leads to accumulation of PPIX (protoporphyrin IX) which creates free radical oxygen in the cell	NP: Resource, Valor
		Ary triazinone (AT)	and destroys cell membranes.	AT: Spartan, Aim, Cadet
15	VLFA inhibitors	Chloroacetamide (CA)	Acetamides are herbicides that inhibit very long chain fatty acid synthesis (VLFA) in shoot tissue during germination of sensitive plants.	CA: Dual Magnum, Intrro, Warrant, Outlook, Parrlay, Zidua
22	Photosystem I Inhibitor	Bipyridyliums (BP)	Bipyridyliums are herbicides that capture electrons from photosystem I complex in the chloroplast and are reduced to form herbicide free radicals. These free radicals destroy cell membranes.	BP: Gramoxone, Reward

CROP REPLANT GUIDELINES FOLLOWING HERBICIDE APPLICATION

Mike Marshall, Extension Weed Specialist

	Corn	Cotton	Grain Sorghum	Peanuts	Soybeans	Sunflower	Tobacco	Wheat		
M = months, D = days, Spring = The spring following application, = no information on label										
Acuron	0 D	10 M	10 M	10 M	10 M	18 M	18 M	4 M		
Accent/Q	0 D	10 M	10 M	10 M	15 D	10 M	10 M	4 M		
Aim	0 D	0 D	0 D	0 D	0 D	0 D	12 M	0 D		
Anthem	0 D	4 M	18 M	4 M	0 D	4 M	18 M	4 M		
Anthem ATZ	0 D	Spring	Spring	Spring	Spring	Spring	Spring	Spring		
Anthem FLEXX										
1.82 oz/A	0 D	0 D	6 M	4 M	0 D	4 M	18 M	0 D		
3.64 oz/A	0 D	2 M	6 M	4 M	0 D	4 M	18 M	1 M		
5.46 oz/A	0 D	4 M	10 M	4 M	0 D	4 M	18 M	4 M		
6.38 oz/A	0 D	4 M	10 M	4 M	4 M	4 M	18 M	6 M		
7.28 oz/A	0 D	4 M	12 M	4 M	4 M	4 M	18 M	6 M		
Armezon	0 D	9 M	9 M	9 M	9 M	9 M	18 M	3 M		
Assure II	120 D	0 D	120 D	120 D	0 D	0 D	120 D	120 D		
Atrazine	0 D	Spring	0 D	Spring	Spring	Spring	Spring	Spring		
Authority MAXX	10 M	12 M	10 M	9 M	0 D	18 M	10 M	4 M		
Authority MTZ	10/4 ¹ M	12 M	18/12 ² M	12 M	0 D	12 M	12 M	4 M		
Authority Supreme	•		•							
≤3.27 fl. oz/A	4 M	12 M	10 M	4 M	0 D	0 D	18 M	4 M		
6.54 fl. oz/A	4 M	12 M	10 M	4 M	0 D	0 D	18 M	4 M		
9.8 fl. oz/A	4 M	12 M	10 M	4 M	0 D	0 D	18 M	4 M		
13.07 fl. oz/A	4 M	12 M	12 M	4 M	4 M	2 M	18 M	6 M		
16.4 fl. oz/A	4 M	18 M	12 M	4 M	4 M	4 M	18 M	6 M		
Axial XL	90 D	90 D	90 D	90 D	90 D	90 D	90 D	0 D		
Axiom	0 D	8 M	12 M	12 M	0 D	12 M	12 M	7 D/4 M ³		
Balance Flexx	0 D	10 M	6 M	11 M	6 M	6 M	18 M	4 M		
Banvel	120 D	120 D	120 D	120 D	120 D	120 D	120 D	7.5 D		
Basagran										
Beacon	14 D	8 M	8 M	8 M	8 M	8 M	8 M	3 M		
Beyond	0 D ⁴ /8.5 M ⁵	9 M	9 M	9 M	0 D	0 D ⁴ /9 M ⁵	9 M	0 D ⁴ /3 M ⁵		
Bicep II Magnum	0 D	Spring	0 D	Spring	Spring	Spring	Spring	Spring		
Boundary	4 M	8 M	12 M	12 M	12 M	12 M	12 M	4.5 M		
Brake								-		
≤16 fl oz/A	10 M	0 D	10 M	8 M	2 M	18 M	18 M	8 M		
17-21 fl oz/A	12 M	0 D	12 M	8 M	4 M	18 M	18 M	8 M		
22-32 fl oz/A	18 M	0 D	18 M	8 M	12 M	18 M	18 M	12 M		
Breakfree	0 D	Spring	Spring	Spring	Spring	Spring	Spring	4 M		
Breakfree ATZ	0 D	Spring	Spring	15 M	Spring	15 M	15 M	15 M		
Buctril	30 D	30 D	30 D	30 D	30 D	30 D	30 D	30 D		
Bullet/Lariat	0 D	Spring	0 D	Spring	Spring	Spring	Spring	Spring		
Cadet	0 D	Spring	Spring	Spring	0 D	Spring	Spring	Spring		
Cadre	9 M	18 M	18 M	0 D	9 M	26 M	9 M	4 M		
Callisto	0 D	10 M	0 D	10 M	10 M	10 M	10 M	120 D		
Canopy	10 M	10 M	10 M	8 M	0 D	18 M	10 M	4 M		
Caparol	Spring	Spring	Spring	Spring	Spring	Spring	Spring	Spring		
1Field corn may be planted										

¹Field corn may be planted 4 months after Authority MTZ was applied at 14 oz/A or less; ²Grain sorghum may be planted 12 months after Authority MTZ was applied at 20 oz/A or less; ³Rotation is 7 days when rates of 10 oz/A of Axiom or less have been applied; otherwise, wait 4 months to plant wheat; ⁴Clearfield corn, sunflower, and wheat; ⁵Non-Clearfield corn, sunflower, and wheat.

Crop Replant and Rotation Restrictions Guide for Herbicides (cont)

Crop Replant and Rotation Restrictions Guide for Herbicides (cont)									
	Corn	Cotton	Grain Sorghum	Peanuts	Soybeans	Sunflower	Товассо	Wheat	
<i>M</i> = mont	ths, D = days, Sp	ring = The sprin			on, = no info		n label		
Capreno	0 D	10 M	10 M	11 M	10 M	18 M	12 M	4 M	
Cinch	0 D	0 D	0 D	0 D	0 D	0 D	Spring	4.5 M	
Cinch ATZ	0 D	Spring	0 D	Spring	Spring	Spring	Spring	Spring	
Clarity									
8 fl oz/A	0 D	21 D	15 D	120 D	14 D	120 D	120 D	15 D	
16 fl oz/A	0 D	120 D	120 D	120 D	28 D	120 D	120 D	30 D	
24 fl oz/A	120 D	120 D	120 D	120 D	120 D	120 D	120 D	45 D	
25-64 fl oz/A	120 D	120 D	120 D	120 D	120 D	120 D	120 D	120 D	
Classic	8 M	7 M	9 M	6 M	0 D	18 M	9 M	3 M	
Cobra	None	None	None	None	None	None	None	None	
Command	9 M	0 D	9 M	9 M	0 D	12 M	0 D	12 M	
Corvus	0 D	10 M	17 M	11 M	9 M	17 M	17 M	4 M	
Cotoran	8 M	0 D	9 M	8 M	9 M	12 M	12 M	3 M	
Crusher	0 D	1 M	10 M	1.5 M	1 M	10 M	10 M	3 M	
Dawn	10 M	0 D	18 M	10 M	0 D	18 M	18 M	4 M	
Define	0 D	4 M	12 M	12 M	0 D	12 M	12 M	12 M	
Degree	0 D	Spring	0 D	Spring	0 D	Spring	0 D	Spring	
Degree Xtra	0 D	Spring	0 D	Spring	Spring	Spring	Spring	4 M	
Devrinol	12 M	12 M	12 M	12 M	12 M	12 M	0 D	180 D	
Direx/Diuron									
USE PATTERN 1 ¹	4 M	4 M	4 M	4 M	4 M	4 M	4 M	4 M	
USE PATTERN 22	Spring	Spring	Spring	12 M	12 M	12 M	12 M	12 M	
LAYBY	Spring	Spring	Spring	12 M	12 M	12 M	12 M	12 M	
Distinct	30 D	30 D	30 D	120 D	30 D	120 D	120 D	30 D	
Dual 8E	12 M	12 M	12 M	12 M	12 M	12 M	Spring	4.5 M	
Dual Magnum	12 M	12 M	12 M	12 M	12 M	12 M	Spring	4.5 M	
Dual II Magnum	12 M	12 M	12 M	12 M	12 M	12 M	Spring	4.5 M	
Engenia									
≤6.4 fl oz/A	0 D	0 ³ /21 D ⁴	14 D	120 D	03/14 D4	120 D	120 D	14 D	
9.6 fl oz/A	0 D	$0^3/28 D^4$	21 D	120 D	$0^{3}/21 D^{4}$	120 D	120 D	21 D	
12.8 fl oz/A	0 D	$0^{3}/42 D^{4}$	28 D	120 D	03/28 D4	120 D	120 D	28 D	
Enlist Duo	0 D/7-14 D	0 D/30 D			0 D/30 D				
Enlist One	0 D/7-14 D	0 D/30 D			0 D/30 D				
Envive	8 M	10 M	12 M	8 M	0 D	18 M	10 M	4 M	
EverpreX	12 M	12 M	12 M	12 M	12 M	12 M	Spring	4.5 M	
Envoke	7 M	7 M	7 M	7 M	7 M	18 M	7 M	3 M	
ET/ETX	0 D	0 D	30 D	30 D	0 D	30 D	30 D	0 D	
Evik	11 M	11 M	11 M	11 M	11 M	11 M	11 M	3 M	
Expert	0 D	Spring	0 D	Spring	Spring	Spring	Spring	Spring	
Express	14 D	14 D	14 D	45 D	14 D	45 D	45 D	0 D	
Fierce	112	112	112	10 2	112	10.2	10.2	0.2	
3.0 oz/A	7 D ⁵ /1 M ⁶	30 D5/45 D6	18 M	4 M	0 D	4 M	18 M	30 D	
3.75 oz/A	30 D	2 M	18 M	4 M	0 D	4 M	18 M	2 M	
Fierce EZ									
6 fl. oz/A	7 D	1 M	18 M	4 M	0 D	4 M	12 M	1 M	
7.5 fl. oz/A	1 M	2 M	18 M	4 M	0 D	4 M	12 M	2 M	
9 fl. oz/A	1 M	2 M	18 M	4 M	0 D	4 M	12 M	2 M	
1DIDEV LICE DATTEDN 1 - Do					2DIDEV HCE DATT				

¹DIREX USE PATTERN 1 = Banded DIREX Preemergence or Postemergence application only; ²DIREX USE PATTERN 2 = Banded DIREX Preemergence and Postemergence or Broadcast DIREX Preemergence (and preplant) or Broadcast DIREX preemergence plus Banded DIREX postemergence applications; ³Xtend cotton/soybean varieties; ⁴non-Xtend cotton/soybean varieties; ⁵Reduced tillage production; ⁶Conventional tillage production;

Crop Replant and Rotation Restrictions Guide for Herbicides (cont)

•			u		SI	er			
	Corn	Cotton	Grain Sorghum	Peanuts	Soybeans	Sunflower	Товассо	Wheat	
M = months, D = days, Spring = The spring following application, = no information on label									
Fierce XLT	18 M	18 M	18 M	18 M	0D	18 M	18 M	4 M	
Finesse	18 M	18 M	18 M		18 M/6 M ¹			0 D	
Firestorm	0 D	0 D	0 D	0 D	0 D	0 D	0 D	0 D	
FirstRate	9 M	9 M	9 M	9 M	0 D	30 M	18 M	4 M	
FirstShot	14 D	14 D	14 D	45 D	7 D	45 D	45 D	0 D	
Flexstar	10 M	0 D	10 M	10 M	0 D	18 M	18 M	4 M	
Flexstar GT/GT 3.5	10 M	0 D	10 M	10 M	0 D	18 M	18 M	4 M	
FulTime NXT	0 D	Spring	Spring	Spring	Spring	Spring	Spring	4 M	
Fusilade DX	60 D	0 D	60 D	0 D	0 D	0 D	0 D	60 D	
Fusion	60 D	0 D	60 D	0 D	0 D	0 D	0 D	60 D	
Gangster	9 M	9 M	9 M	9 M	0 D	30 M	30 M	3 M	
Glyphosate	0 D	0 D	0 D	0 D	0 D	0 D	1 M	0 D	
Goal/GoalTender	10 M	7 D	10 M	60 D	7 D	60 D	60 D	10 M	
Gramoxone SL	0 D	0 D	0 D	0 D	0 D	0 D	0 D	0 D	
Guardsman Max	0 D	Spring	0 D	Spring	Spring	Spring	24 M	Spring	
Halex GT	0 D	10 M	0 D	10 M	10 M	10 M	10 M	120 D	
Harmony Extra	21 D	21 D	21 D	45 D	14 D	45 D	45 D	0 D	
Harmony GT/XP	0 D	7 D	0 D	45 D	0 D	45 D	45 D	0 D	
Hornet WDG	0 D	18 M	12 M	18 M	10.5 M	18 M	18 M	4 M	
Huskie	4 M	***2	7 D	***2	4 M	9 M	***2	7 D	
Impact	0 D	9 M	9 M	9 M	9 M	9 M	18 M	3 M	
ImpactZ	0 D	9 M	9 M	9 M	9 M	9 M	18 M	9 M	
Instigate	0 D	10 M	10 M	18 M	10 M	10 M	18 M	4 M	
Interline	0 D	0 D	180 D	180 D	0 D	180 D	180 D	70 D	
Intrro								70 D	
Keystone NXT	0 D	Spring	Spring	Spring	Spring	Spring	Spring	4 M	
Kerb 50-W	0.0	Spring	Spring	Spring	Spring	Spring	Spring	T IVI	
1.0 lb/A		90 D						365 D	
2.0 lb/A		90 D						365 D	
3.0 lb/A		120 D						365 D	
Laudis	0 D	10 M	10 M	18 M	8 M	18 M	18 M	4 M	
Layby Pro ³	0.5	10 1.1	10 1.1	10 14	0 1/1	10 14	1014	1 1.1	
0-0.6 lb ai	4 M	4 M	4 M	4 M	4 M	4 M	4 M	3 M	
0.61-1.0 lb ai	4 M	4 M	4 M	8 M	8 M	12 M	8 M	4 M	
1.01-1.6 lb ai	4 M	4 M	4 M	12 M	8 M	12 M	8 M	8 M	
1.61-2.2 lb ai	8 M	8 M	8 M	12 M	12 M	12 M	12 M	12 M	
Leadoff	0 D	1 M	10 M	10 M	1 M	10 M	10 M	3 M	
Liberty 280 SL	0 D	0 D	180 D	180 D	0 D	180 D	180 D	70 D	
Linex/Lorox	0 D	0 D	0 D	4 M	0 D	4 M	4 M	4 M	
Lumax/Lexar	0 D	Spring	Spring	Spring	Spring	18 M	18 M	4.5 M	
Marksman	0 D	Spring	0 D	Spring	Spring	Spring	24 M	10 M	
MCPA	None	None	None	None	None	None	None	None	
Micro-Tech	None	None	None	None	None	None	None	None	
MSMA	None	None	None	None	None	None	None	None	
NIC-IT	0 D	10 M	18 M	18 M	15 D	10 M	18 M	8 M	
Nimble	21 D	21 D	21 D	45 D	14 D	45 D	45 D	0 D	
NIMDIE STS tolerant souheans only:								-	

¹STS tolerant soybeans only; ²A field bioassay must be conducted for crops not listed on the label. To conduct a field bioassay, plant strips of the crop you want to grow the season following herbicide application and moniter for crop safety; ³Crop rotation intervals are based on the cumulative amount of DIURON in LAYBY PRO applied to a site in the preceding 12 months;

Crop Replant and Rotation Restrictions Guide for Herbicides (cont)									
	Corn	Cotton	Grain Sorghum	Peanuts	Soybeans	Sunflower	Tobacco	Wheat	
<i>M</i> =	months, D = days,	Spring = The	spring followin	g applicati	on, = no infori	nation on la	bel		
Optill	8.5 M	18 M	18 M	4 M	0-1 M ¹	18 M	9.5 M	4 M	
Option	7 D	60 D	60 D	60 D	14 D	60 D	60 D	60 D	
Osprey	90 D	90 D	90 D	90 D	90 D	30 D	10 M	7 D	
Outlook	0 D	Spring	Spring	0 D	0 D	Spring	Spring	4 M	
Parallel PCS	12 M	12 M	12 M	12 M	12 M	12 M	Spring	4.5 M	
Parazone	0 D	0 D	0 D	0 D	0 D	0 D	0 D	0 D	
Peak	1 M	10 M	1 M	10 M	10 M	22 M	18 M	0 D	
Poast/Poast Plus	30 D	0 D	30 D	0 D	0 D	30 D	0 D	30 D	
PowerFlex/HL	9 M	9 M	9 M	9 M	5 M	9 M	12 M	30 D	
Prefix	10 M	1 M	18 M	10 M	0 M	18 M	18 M	4.5 M	
Princep	0 D	Spring	Spring	Spring	Spring	Spring	24 M	Spring	
Prowl/Prowl H ₂ O	Spring	0 D	10 M	0 D	0 D	0 D	0 D	4 M	
Pursuit	8.5 M	18 M	18 M	0 D	0 D	18 M	9.5 M	4 M	
Python	0 D	18 M	12 M	4 M	0 D	18 M	9 M	4 M	
Raptor	8.5 M	9 M	9 M	9 M	0 D	9 M	9 M	3 M	
Quelex	3 M	3 M	3 M	9 M	3 M	3 M	15 M	0 D	
Reflex	10 M	0 D	10 M	10 M	0 D	18 M	18 M	4 M	
Realm Q	0 D	10 M	10 M	10 M	10 M	10 M	10 M	4 M	
Report Extra	18 ² M	18 M	18 ² /4 ³ M		63/182 M			04/45 M	
Resicore	0 D	18 M	10.5 M	18 M	10.5 M	18 M	18 M	4 M	
Resolve DF									
1.0 oz/A	0 D	10 M	10 M	18 M	10 M	10 M	18 M	3 M	
2.0 oz/A	0 D	10 M	18 M	18 M	10 M	10 M	18 M	3 M	
Resolve Q/Q (mp)									
1.25 oz/A	0 D	1 M	10 M	10 M	10 M	10 M	10 M	3 M	
2.5 oz/A	0 D	10 M	18 M	18 M	10 M	10 M	18 M	3 M	
Resolve SG									
1.0 oz/A	0 D	1 M	10 M	18 M	10 M	10 M	18 M	4 M	
2.0 oz/A	0 D	10 M	18 M	18 M	10 M	10 M	18 M	4 M	
Resource	0 D	30 D	30 D	30 D	0 D	30 D	30 D	30 D	
Revulin Q	0 D	10 M	10 M	10 M	10 M	10 M	10 M	4 M	
Rhythm	8 M	0 D	18 M	10 M	0 D	18 M	18 M	4 M	
Sandea	1 M	4 M	2 M	6 M	9 M	18 M	36 M	2 M	
Scepter	9.5 M	18 M	11 M	11 M	0 D	18 M	9.5 M	3 M	
Sentrallas	0 D	120 D	0 D	120 D	120 D	120 D	120 D	0 D	
Select/Select MAX	None	None	None	None	None	None	None	None	
Sequence	0 D	0 D	0 D	0 D	0 D	Spring	Spring	4.5 M	
Sharpen	0.0	1534	0.5	4 3 4	0.1346	4 3 4	4 3 4	0.0	
1.0 oz/A	0 D	1.5 M	0 D	4 M	0-1M ⁶	4 M	4 M	0 D	
2.0 oz/A	0 D 0 D	3 M	0 D	5 M	1-2 M ⁶	5 M	5 M	0 D 0 D	
3.0 oz/A Solida	עט	4 M	0 D	6 M	2-3 M ⁶	6 M	6 M	עט	
1.0 oz/A	0 D	1 M	10 M	18 M	1 M	10 M	18 M	3 M	
2.0 oz/A	0 D	10 M	10 M 18 M	18 M	10 M	10 M	18 M	4 M	
,	nin the renges listed	L 10 IVI	10 141	1 10 141	10 171		/ · 2Applicatio	- T IVI	

⁴Use the longer interval within the ranges listed for crops grown on coarse textured soils with organic matter less than 2.0%; .²Application rates above 0.4 oz/A; follow the 18-month rotation interval for grain sorghum, non-STS tolerant soybeans, and field corn; ³Application rates 0.2 to 0.4 oz/A; follow the 4-month rotation interval for grain sorghum; ³Application rates 0.2 to 0.5 oz/A; follow the 6-month rotation if planting STS tolerant soybeans; ⁴Application rates 0.2 to 0.4 oz/A; no waiting interval for wheat; ⁵Application rates 0.5 oz/A; following the 4-month rotation interval for wheat; ⁶Use the longer interval within the ranges listed for replanting soybeans (i.e., 2 months for coarse textured soils with organic matter less than 2.0% and a 1 month for coarse textured soils with organic matter greater than or equal to 2.0%);

Crop Replant and Rotation Restrictions Guide for Herbicides (cont)

Crop Replant and Rotation Restrictions Guide for Herbicides (cont)									
	Corn	Cotton	Grain Sorghum	Peanuts	Soybeans	Sunflower	Tobacco	Wheat	
M = months, $D = days$, $Spring = The spring following application, = no information on label$									
Sonalan	Spring	Spring	Spring	0 D	0 D	0 D	Spring	Spring	
Sonic	10 M	12-18 M ¹	12 M	12 M	0 D	30 M	30 M	4 M	
Spartan	10 M	12 M	10 M	12 D	0 D	0 D	0 D	4 M	
Spartan Charge	4 M	12 M	10 M	4 M	0 D	0 D	0 D	4 M	
Stanza	0 D	18 M	12 M	18 M	10.5 M	18 M	18 M	4 M	
Staple LX	10 M	0 D	24 M	10 M	10 M	10 M	10 M	6 M	
Starane Ultra	0 D	120 D	0 D	120 D	120 D	120 D	120 D	0 D	
Status	7 D	120 D	120 D	120 D	120 D	120 D	120 D	120 D	
Steadfast	0 D	10 M	10 M	18 M	15 D	10 M	18 M	4 M	
Steadfast Q	0 D	10 M	10 M	18 M	15 D	10 M	18 M	4 M	
Steadfast ATZ	10 M	10 M	10 M	18 M	10 M	10 M	18 M	8 M	
Stinger	0 D	10.5 M	10.5 M	10.5 M	10.5 M	10.5 M	10.5 M	0 D	
Storm	100 D	100 D	100 D	100 D	100 D	100 D	100 D	40 D	
Stout	0 D	10 M	10 M	18 M	15 D	10 M	18 M	4 M	
Strongarm	18 M	10 M	18 M	0 D	0 D	30 M	18 M	4 M	
Suprend	7 M	7 M	7 M	7 M	7 M	18 M	7 M	3 M	
SureStart II	0 D	26 M	12 M	26 M	Spring	18 M	26 M	4 M	
Surpass	0 D	Spring	0 D	Spring	Spring	Spring	Spring	4 M	
Surpass NXT	0 D	Spring	0 D	Spring	Spring	Spring	Spring	4 M	
Surveil	9 M	9 M	9 M	9 M	0 D	30 M	30 M	3 M	
Synchrony XP	7 M	8 M	9 M	30 M	0 D	30 M	9 M	3 M	
Tavium	4 M	0 D ⁵ -42 D ⁶	6 M	6 M	0 D ⁵ -28 D ⁶	6 M	Spring	4.5 M	
Tillam	None	None	None	None	None	None	None	None	
TopNotch	0 D	Spring	Spring	Spring	Spring	Spring	Spring	4 M	
Treflan	5 M	0 D	5 M	0 D	0 D	0 D	5 M	5 M	
Trivence	10 M	18 M	18 M	18 M	0 D	18 M	18 M	4 M	
Ultra Blazer	100 D	100 D	100 D	0 D	0 D	100 D	100 D	40 D	
Valor SX/Valor EZ									
1.0 oz/A	7-30 D ²	7-28 D ³	30 D	0 D	0 D	30 D	30 D	30 D	
1.5-2.0 oz/A	7-30 D ²	7-28 D ³	30 D	0 D	0 D	30 D	30 D	30 D	
2.1-3.0 oz/A	14-30 D ¹	2 M	30 D	0 D	0 D	2 M	2 M	2 M	
Valor XLT									
Soil pH<7.0	10 M	10 M	10 M	18 M	0 D	10 M	10 M	4 M	
Soil pH>7.0	18 M	30 M	18 M	30 M	0 D	30 D	18 M	4 M	
Verdict									
10-12 oz/A	0 D	Spring	0 D	Spring	1 M ⁴ -2 M ⁵	Spring	Spring	4 M	
13-15 oz/A	0 D	Spring	0 D	Spring	2 M ⁴ -3 M ⁵	Spring	Spring	4 M	
Warrant	0 D	0 D	0 D	Spring	0 D	Spring	Spring	4 M	
Warrant Ultra	10 M	1 M	18 M	10 M	0 D	18 M		4 M	
WideMatch	0 D	18 M	12 M	10.5 M	10.5 M	10.5 M	10.5 M	0 D	
Xtendimax/Fexapan									
Up to 33 fl oz/A	15-45 D	0 D6/15-45 D7	15-30 D	120 D	0 D ⁶ /15-45 D ⁷	120 D	120 D	15-45 D	
34-88 fl oz/A	120 D	0 D6/120 D7	120 D	120 D	0 D6/120 D7	120 D	120 D	120 D	

¹Cotton may be planted after 12 months where SONIC was applied at rates of 5 oz/A or less and meet the following conditions: medium/fine soils; pH<7.2; and rainfall or irrigation exceed 15 inches after application; ²For **corn**: Plant a minimum of 14 days (minimum or strip-till) or 30 days after VALOR SX (conventional tillage system); ³For **cotton**: After Valor SX (2.0 oz/A or less) application, conduct strip till operation a minimum of 7 days before planting (regardless of crop residue levels). After conducting strip-till operation, apply Valor SX herbicide a minimum of 28 days before planting (<30% crop residue levels) or 21 days before planting (>30% crop residue levels); ⁴For coarse textured soils with less than 2% organic matter; ⁵All other soil types; ⁶Xtend cotton or soybean varieties only; ⁷Non-Xtend soybean and cotton varieties.

Crop Replant and Rotation Restrictions Guide for Herbicides (cont)

crop Replant and Rotation Restrictions datae for the believes (cone)								
	Corn	Cotton	Grain Sorghum	Peanuts	Soybeans	Sunflower	Tobacco	Wheat
M = m	onths, D = days	, Spring = The spri	ng following	g applicati	on, = no informa	ition on la	bel	
Yukon	30 D	4 M	2 M	6 M	9 M	18 M		2 M
WideMatch	0 D	18 M	12 M	10.5 M	10.5 M	10.5 M	10.5 M	0 D
Zest	0 D	10 M	18 M	10 M	15 D	11 M	10 M	4 M
Zidua								
1.0 oz/A	0 D	1 M	6 M	4 M	0 D	4 M	18 M	1 M
2.0 oz/A	0 D	2 M	6 M	4 M	0 D	4 M	18 M	1 M
3.0 oz/A	0 D	4 M	10 M	4 M	0 D	4 M	18 M	4 M
4.0 oz/A	0 D	4 M	12 M	4 M	4 M	4 M	18 M	6 M
Zidua SC								
1.75 fl oz/A	0 D	1 M	6 M	1 M	0 D	1 M	18 M	1 M
3.25 fl oz/A	0 D	2 M	6 M	2 M	0 D	2 M	18 M	1 M
5.00 fl oz/A	0 D	4 M	10 M	4 M	0 D	3 M	18 M	4 M
6.50 fl oz/A	0 D	4 M	12 M	4 M	4 M	3 M	18 M	6 M
Zidua PRO	8.5 M	18 M	18 M	4 M	30 D	18 M	18 M	4 M
2,4-D		Only replant in th	e same grov	ving seaso	n with crops regis	tered for 2	2,4-D use	
2,4-DB	(only replant in the	same grow	ing seasoi	n with crops regist	ered for 2	,4-DB use	

WEED CONTROL IN FIELD CORN

Mike Marshall, Extension Weed Specialist

Preplant/Burndown Herbicides for Weed Management in Field Corn

Herbicide	Rate/Ac	re Broadcast	Mode of Action	Preharvest	Restricted
	Formulation	Active Ingredient	Mode of Action	Interval	
Balance Flexx 2 SC	6.0 fl oz			45 days	12 hours
(isoxaflutole)		0.094 lb	27		

Comments: BALANCE FLEXX is a RESTRICTED USE PESTICIDE. Apply BALANCE FLEXX up to 30 days before planting corn. Add MSO at 0.5 gal per 100 gal or COC at 1.0 gal per 100 gal of spray solution for weeds 3 inches or less in height. BALANCE FLEXX may be tank mixed with PARAQUAT, GLYPHOSATE, or 2,4-D if weeds are greater than 3 inches in height. If the water table (level of saturation) is less than 25 feet below the ground surface, do not use BALANCE FLEXX on soils where the subsoil is loamy sand or sand (i.e., no clay subsoil). Do not apply more than 6.0 fl oz BALANCE FLEX per 365 day period. **Rainfast interval = N/A (suggest 1 hour).**

Clarity/Banvel 4 S	8.0-16 oz			 24 hours
(dicamba)		0.25-0.5 lb	4	

Comments: Apply any time prior to planting corn. Use 16 oz/A rate on medium to fine texture soils with >2.5% organic matter. Use 8 oz/A rate on coarse textured soils with less than 2.5% organic matter.

Corvus 2.63 SC	3.33 fl oz			45 days	12 hours
(thiencarbazone		0.012 lb	2		
+		+			
isoxaflutole)		0.031 lb	27		

Comments: CORVUS is a RESTRICTED USE PESTICIDE. Apply CORVUS up to 30 days before planting corn. Add MSO at 0.5 gal per 100 gal or COC at 1.0 gal per 100 gal of spray solution for weeds 6 inches or less in height. CORVUS may be tank mixed with PARAQUAT, GLYPHOSATE, or 2,4-D if weeds are greater than 6 inches in height. Do use seed or soil-applied CHLORPYRIFOS, TERBUFOS, PHORATE, FONOPHOS, and other organophosphate or carbamate insecticides in the same season as CORVUS. If the water table (level of saturation) is less than 25 feet below the ground surface, do not use CORVUS on soils where the subsoil is loamy sand or sand (i.e., no clay subsoil). Do not apply more than 5.6 fl oz/A of CORVUS per 365 day period. **Rainfast interval = N/A (suggest 1 hour).**

Direx 4 L	0.5-0.8 qt			 12 hours
(diuron)		0.5-0.8 lb	7	

Comments: Apply any time from fall through spring prior to planting corn. Heavy textured soils will require higher application rate. DIREX 4L may be tank mixed with other burndown herbicides, consult tank mix partner label for more details. Plant corn at least 1.5" deep and make sure seed slot is closed. *Do not apply more than 1.6 qt/A of DIREX 4L per year.*

ET 0.208 EC	0.5-2.0 oz			 12 hours
(pyraflufen ethyl)		0.0008-0.003 lb	14	

Comments: Field corn may be planted any time after ET application. For best result, apply ET to broadleaf weeds less than 4 inches tall or rosettes less than 3 inches in diameter. Ground application requires minimum of 10 gallons/A.

Herbicide	Rate/A	cre Broadcast	Mada of Astion	Preharvest Interval	Restricted Entry Interval
	Formulation	Active Ingredient	Mode of Action		
Fierce 76WDG	3.0-4.5 oz			60 days	12 hours
(flumioxazin +		0.063-0.094 lb +	14		
pyroxasulfone)		0.080-0.120 lb	15		
Fierce EZ 2.04SC	6.0 fl oz				

Comments: Apply FIERCE/EZ 7 to 30 days prior to planting field corn. Do not apply more than 4.5 oz/A of FIERCE (6.0 fl oz/A of FIERCE EZ) during a single growing season. Add a COC or methylated seed oil at 1 to 2 pt/A or non-ionic surfactant at 0.25% v/v. Use only on no-till or minimum tillage fields where last year's crop residue has not been incorporated into the soil. Do not use on popcorn, sweet corn, or corn grown for seed. Tank mix partners include GLYPHOSATE, 2,4-D LVE, ATRAZINE, BASIS, EXPRESS, HORNET, PYTHON, RESOLVE, SIMAZINE, DICAMBA, PARAQUAT, or WEEDMASTER. Spray equipment, including mixing vessels and nurse tanks, must be cleaned each day following a FIERCE application.

Keystone NXT 5.6SC	1.4-3.0 qt			60 days	12 hours
(acetochlor	-	1.09-2.33 lb	15	-	
+		+			
atrazine)		0.88-1.88 lb	5		

Comments: KEYSTONE NXT is a RESTRICTED USE PESTICIDE. Apply KEYSTONE NXT up to 45 days prior to planting field corn; However, planting should be done as close as possible to the time of application of KEYSTONE NXT to provide effective weed control during critical early season corn development. For control of emerged weeds at the time of application, tank mix KEYSTONE NXT with GLYPHOSATE, LIBERTY, BANVEL, CLARITY, 2,4-D, or GRAMOXONE. Do not apply KEYSTONE NXT (acetochlor) to the following soils within 50ft of any well where depth to ground water is 30 feet or less: sands with less than 3% organic matter; loamy sands with less than 2% organic matter; or sandy loams with less than 1% organic matter. Do not apply more than 3.8 qt per of KEYSTONE NXT per season.

Liberty 280 2.34SL	29-36 oz			70 days	12 hours
(glufosinate)		0.53-0.66 lb	10		

Interline 2.34SL

Comments: Thorough spray coverage is essential for optimum performance. Ground application requires a minimum of 15 gallons of water/acre. Dense weed canopies require 20 to 40 gallons per acre. See label for further application instructions and tank-mix partners.

Glyphosate acid equivalent (ae)			9	 4 hours
3 lb ae/gal 4.17 lb ae/gal 4.5 lb ae/gal	32-47 oz 23-45 oz 22-32 oz	0.75-1.13 lb ae		

Comments: Apply in 10-20 gal of water 2 to 4 weeks prior to your anticipated planting date to control existing groundcover. In most fields, a follow-up application of PARAQUAT will be needed at planting. Consult product label to determine if a surfactant is needed.

2,4-D LVE	1.0-2.0 pt			 48 hours
(various)	_	0.5-1.0 lb	4	

Comments: Apply 7 to 14 days prior to planting field corn. Do not use on a light, sandy soil, or where soil moisture is limiting weed growth. Very effective for cutleaf evening primrose control. Can be tank-mixed with other burndown herbicides (see label).

Harbicida	Rate/Acre Broadcast		Mode of Action	Preharvest	Restricted
Herbicide	Formulation	Active Ingredient	Mode of Action	Interval	
Paraquat 2S	2.0-4.0 pt	0.5-1.0 lb	22		12 hours
Paraquat 3S	1.3-2.7 pt				

Comments: PARAQUAT is a RESTRICTED USE PESTICIDE. Apply at planting as a follow-up to an earlier application of GLYPHOSATE. Provides better control of chickweed, henbit, purple deadnettle, and cutleaf eveningprimrose than GLYPHOSATE. Add NIS at 1 qt per 100 gal of spray solution. **Rainfast interval = 30 minutes.**

Hornet 68.5 WDG	4.0-5.0 oz			85 days	48 hours 14
(flumetsulam		0.046-0.057 lb	2	•	
+		+			
clopyralid)		0.125-0.156 lb	4		

Stanza 68.5 WDG

Comments: Apply HORNET up to 30 days before planting corn. If weeds are present at time of application, tank mix HORNET with PARAQUAT, GLYPHOSATE, or 2,4-D. Add COC or NIS at 1.0-2.0 qt per 100 gal of spray solution. **Rainfast interval = 2 hours**.

Leadoff 33.4 DF	1.5-2.7 oz			 4 hours
(rimsulfuron		0.0157-0.0282 lb	2	
+ +h:forguffuron)		0.0157.0.0202.lb	2	
thifensufluron)		0.0157-0.0282 lb	Z	

Comments: Apply LEADOFF any time after harvest until right before planting corn. LEADOFF tank mix partners may include GLYPHOSATE, PARAQUAT, 2,4-D LVE, DICAMBA, or GLUFOSINATE. No additional surfactant is needed if tank mixed with GLYPHOSATE or LIBERTY with a built-in adjuvant system. Otherwise, add NIS at 1 qt per 100 gal or COC at 1 gal per 100 gal or MSO at 0.5 gal per 100 gal of spray solution plus an ammonium nitrogen fertilizer (AMS at 2 lb/A or UAN at 2 qt/A). Do not apply postemergence to corn.

Resicore 3.29SC	2.25-2.5 qt			 12 hours
(acetochlor		1.58-1.75 lb	15	
+		+		
mesotrione		0.17-0.19 lb	27	
+		+		
clopyralid)		0.11-0.12 lb	4	

Comments: Apply RESICORE up to 28 days before planting corn. RESICORE should be tank mixed with GLYPHOSATE, PARAQUAT, GLUFOSINATE, and/or 2,4-D for control of existing emerged weeds at the time of application. Do not apply more than 3.25 qt of RESICORE per acre per year. Do not make more than two applications of RESICORE per year. Do not apply RESICORE (acetochlor) to the following soils within 50ft of any well where depth to ground water is 30 feet or less: sands with less than 3% organic matter; loamy sands with less than 2% organic matter; or sandy loams with less than 1% organic matter.

Hawki aida	Rate/Ac	cre Broadcast	Made of Astion	Preharvest	Restricted
Herbicide	Formulation	Active Ingredient	Mode of Action	Interval	Entry Interval
Sharpen 2.85SC	2.0-3.0 fl oz			80 days	12 hours
(saflufenacil)		0.045-0.067 lb	14		

Comments: Apply SHARPEN 14 to 30 days before planting corn. For optimum SHARPEN burndown activity, add MSO at 1 gal per 100 gal of spray solution plus ammonium nitrogen fertilizer (UAN at 1.25-2.5 gals per 100 gal or AMS at 8.5-17 lbs/100 gals). SHARPEN may be tank mixed with GLYPHOSATE, CLARITY, ATRAZINE, STATUS, HARNESS, HARNESS XTRA, VERDICT, PROWL H2O, OUTLOOK, GUARDSMAN MAX, and GUARDSMAN MAX LITE. Do not apply SHARPEN after corn emergence or severe crop injury will occur. Do not apply more than 6.0 fl oz (0.134 lb ai/A) of SHARPEN per cropping season. Do not apply SHARPEN where an at-planting application of an organophoshate or carbamate insecticide is planned or has occurred, or severe crop injury may occur. However, SHARPEN may be applied when AZTEC or FORTRESS insecticides if applied at planting as a BAND, T-BAND, or IN-FURROW. SHARPEN may be applied with all other classes of at-planting insecticides including pyrethroids, neonictinoids, and fipronil. **Rainfast interval = 1 hour.**

SureStart II 4.25	1.5-3.0 pt			85 days	12 hours
(acetochlor	_	0.703-1.406 lb	15		
+		+			
flumetsulam		0.023-0.046 lb	2		
+		+			
clopyralid)		0.071-0.142 lb	4		

Comments: Apply SURESTART II up to 14 days before planting corn. For enhanced control of emerged weeds at the time of burndown application, SURESTART II may be tank mixed with GLYPHOSATE, 2,4-D, LIBERTY, or GRAMOXONE. Do not apply SURESTART II (acetochlor) to the following soils within 50ft of any well where depth to ground water is 30 feet or less: sands with less than 3% organic matter; loamy sands with less than 2% organic matter; or sandy loams with less than 1% organic matter. Do not apply more than 3 pt/A of SURESTART II in a single application.

Valor SX 51 WDG	2.0-3.0 oz			 12 hours
(flumioxazin)		0.064-0.096 lb	14	

Comments: Apply 14 to 30 days prior to planting field corn. Do not apply more than 3 oz/A of VALOR SX during a single growing season. Do not irrigate when corn is emerging to the 2-leaf stage. Do not use on popcorn, sweet corn, or corn grown for seed. Can be tank-mixed with other burndown herbicides (see label).

Verdict 5.57EC	10-15 fl oz			80 days	12 hours
(saflufencil		0.045-0.067 lb	14		
+		+			
dimethenamid-p)		0.391-0.586 lb	15		

Comments: Apply VERDICT 14 to 30 days before planting corn. For optimum VERDICT burndown activity, add MSO at 1 gal per 100 gal of spray solution plus ammonium nitrogen fertilizer (UAN at 1.25-2.5 gals per 100 gal or AMS at 8.5-17 lbs/100 gals). VERDICT may be tank mixed with GLYPHOSATE, CLARITY, ATRAZINE, STATUS, and SHARPEN. Do not apply VERDICT after corn emergence or severe crop injury will occur. Do not apply more than 0.134 lb ai/A saflufenacil from all product sources per cropping season. Do not apply more than 25 fl oz of VERDICT per cropping season. Do not apply VERDICT where an at-planting application of an organophoshate or carbamate insecticide is planned or has occurred, or severe crop injury may occur. However, VERDICT may be applied when AZTEC 2.1% granular, AZTEC 4.67 G granular, or FORTRESS 5G granular insecticides is applied at planting as a BAND, T-BAND, or IN-FURROW. VERDICT may be applied with all other classes of at-planting insecticides including pyrethroids, neonictinoids, and fipronil.

Howhioido	Rate/A	cre Broadcast	Made of Astion	Preharvest	Restricted
Herbicide	Formulation	Active Ingredient	Mode of Action	Interval	Entry Interval
Zidua 0.85WG	1.5-3.0 oz	•			12 hours
(pyroxasulfone)		0.080-0.16 lb	15		

Comments: Apply ZIDUA 15 to 45 days before planting corn. ZIDUA tank mix partners include ATRAZINE, GLYPHOSATE, LIGHTNING, OUTLOOK, PROWL H2O, SHARPEN, and STATUS. On coarse textured soils, do not apply more than 2.75 oz/A of ZIDUA (0.142 lb ai/A of pyroxasulfone) per cropping season. On all other soil types, do not apply more than 5.0 oz/A of ZIDUA (0.266 lb ai/A of pyroxasulfone) per cropping season.

Weed and Cover Crop Response to Burndown/Preplant Herbicides in Field Corn¹

	ET2	Glyphosate ²	Glyphosate + 2,4-D ²	Glyphosate + Atrazine²	Glyphosate + Clarity ²	Glyphosate + Direx ²	Glyphosate + Leadoff ²	Glyphosate + Sharpen ²	Glyphosate + Valor SX ²	Gramoxone ²	Gramoxone + 2,4-D²	Gramoxone + Clarity ²	Gramoxone + Valor SX ²	Gramoxone + Direx²	${\sf Liberty}^2$
barley, little	F	Е	Е	Е	Е	Е	Е	Е	Е	G	G	G	G	G	G
bluegrass, annual	G	F	F	E	F	E	E	E	E	G	G	G	G	G	P
buttercups	G	E	E	E	E	E	E	E	E	E	E	E	E	E	E
chickweed, common	G	F	G	Е	GE	GE	E	Е	Е	Е	Е	GE	Е	Е	E
clovers	P	PF	F	F	FG	F	G	Е	F	G	G	GE	GE	GE	F
cudweed	G	Е	Е	Е	Е	Е	Е	Е	Е	FG	FG	FG	FG	FG	G
dandelion	Р	P	Е	GE	Е	GE	Е	G	G	N	Е	GE	Р	GE	FG
dock, curly	P	PF	G	G	GE	F	F	F	G	F	FG	GE	P	F	G
eveningprimrose, cutleaf	GE	PF	Е	E	GE	GE	Е	Е	FG	F	E	GE	Е	GE	G
geranium, Carolina	GE	FG	Е	Е	Е	GE	Е	Е	Е	GE	Е	GE	Е	Е	GE
henbit/deadnettle	G	F	G	Е	GE	Е	Е	Е	Е	G	GE	Е	Е	GE	G
horseweed (marestail)	G	Е	GE	Е	E	Е	GE	Е	GE	F	GE	Е	GE	GE	GE
mustard, wild	G	FG	Е	GE	G	GE	G	Е	GE	FG	Е	G	GE	G	GE
pansy, field	G	F	F	GE	F	G		Е	F	G	G	G	G	GE	G
peanut, volunteer	F	F	F	F	G	F	P	GE	FG	P	F	GE	F	F	GE
pepperweed, Virginia	G	G	Е	GE	GE	GE	Е	Е	G	G	GE	G	G	GE	G
radish, wild	G	FG	GE	GE	GE	GE	G	Е	GE	G	GE	GE	GE	GE	GE
ryegrass, Italian	F	G	F	GE	F	FG	Е	Е	G	FG	FG	FG	FG	G	P
sorrel, red	F	E	Е	Е	E	Е	G	G	Е	Е	Е	E	Е	Е	PF
spurry, corn	G	GE	GE	GE	GE	GE	Е	Е	G	FG	G	G	G	G	
swinecress	G	FG	G	G	G	G	Е	Е	FG	PF	FG	FG	PF	FG	GE
vetch	GE	F	Е	E	E	G	Е	Е	FG	G	GE	GE	GE	G	GE
wheat/rye cover crop	P	E	E	E	E	G	E	E	E	FG	F	F	G	G	F

^{**}IKey to Response Ratings*: E = excellent control, 90% or better; G = good control, 80 to 90%; F = fair control 70 to 80%; P = poor control, less than 70%; --- = Insufficient Data.

²Herbicide rates for burndown are Atrazine at 1.0 lb/A; ET at 1.0 oz/A; Glyphosate at 0.75 lb ae/A (22 oz/A of 4.5 lb ae/gal or 32 oz/A of 3.0 lb ai/gal); 2,4-D at 1-2 pt/A; Clarity at 8 oz/A; Direx at 1.6 pt/A; Leadoff at 1.5 oz/A; Sharpen at 1.0 oz/A; Gramoxone at 3.0 pt/A; Valor SX at 2.0 oz/A; and Liberty at 29 oz/A.

Weed Response to Soil Applied Preemergence Herbicides for Corn Weed Management¹

weed Response to Son Applied Fre	Cinci	gene	C IICI	Dicio	ics jo			CU 1-1	unug			,
	Acuron	Anthem	Anthem ATZ	Atrazine (ATZ)	Acetochlor	Acetochlor+ATZ	Alachlor	Alachlor+ATZ	Balance Flexx	Corvus	Dimethenamid-p	Hornet
anoda, spurred	G		GE	GE		GE		GE				G
barnyardgrass	FG	Е	Е	G	Е	Е	Е	Е	Е	Е	Е	P
beggarweed, Florida	G		Е	Е	F	P		Е			P	FG
bermudagrass	P	P	P	P	P	P	P	P	P	P	P	P
citronmelon			G	G	P	G	P	G			P	
cocklebur, common	G	P	GE	GE	P	GE	P	GE	F	F	P	Е
crabgrass	E	E	E	G	E	E	E	E	E	E	E	P
cowpea	E	P	E	E	P	E	P	E	GE	GE	P	G
crotalaria, showy		P	GE	GE	P	GE	P	GE	GE	GE	P	G
croton, tropic	E	P	G	G	P	G	P	G	GE	GE	P	P
crowfootgrass	E	GE	GE	G	E	E	E	E	E	E	E	P
dayflower, Benghal	GE	GE	GE	F	GE	GE					F	
eclipta	GE	G	GE	GE		GE		GE	GE	GE		
_	E	GE	GE	G	E	E	E	E	E	E	E	P
goosegrass jimsonweed	E		E	E	P	E	P	E	E	E	P	GE
<u></u>				P	г Р	P	P	P				P
johnsongrass, seedling	E P	 P	 P	P	P	P	P	P	GE P	GE P	P P	P
johnsongrass, rhizome	_	I -	_	_	_	_	_	_			F	
lambsquarters, common			E	Е	F	E	FG	Е	G	G		E
morningglory, annual	G	P	G	G	P	G	P	G	F	F	P	FG
nutsedge, purple	P	P	P	P	P	P	P	P	P	P	P	P
nutsedge, yellow	FG	P	P	P	F	FG	F	FG	P	P	FG	P
panicum, fall	Е	GE	GE	P	Е	Е	Е	Е	GE	GE	Е	P
panicum, Texas	F	F	F	P	PF	P	PF	PF	F	F	PF	P
pigweed	Е	GE	Е	Е	G	Е	G	Е	Е	Е	G	E
ALS-resistant DNA-resistant	E E	GE GE	E E	E E	G G	E E	G G	E E	E E	E E	G G	E E
poinsettia, wild			GE	GE	P	GE	P	GE	G	G	P	G
purslane, common	 E		E E	E	G	GE E	G	E	G	G	G	
pusley, Florida	E	G	E	E	GE	E	GE	E			GE	G
ragweed, common	E		E	E	P	E	P	E	GE	GE	P	G
ryegrass, annual sandbur, field	GE	GE GE	GE GE	 P	FG	FG	FG	FG	 F	 F	FG	P P
		ŀ						↓				
senna, coffee	GE		FG FG	FG FG	P P	FG FG	P	FG FG	G G	G	P	
sesbania, hemp	GE						P			G	P	
sicklepod	Е	F	G	G	P	G	P	G	GE	GE	P	FG
sida, prickly	E		E	E	P	E	P	E	G	G	F	E
signalgrass, broadleaf	GE	FG	FG	Р	G	G	FG	FG	G	G	G	P
smartweed, Pennsylvania	GE	P	GE	GE	P	GE	P	GE	GE	GE	P	G
spurge	GE		GE	GE		GE		GE	GE	GE		G
starbur, bristly	GE		GE	GE	PF	GE	P	GE	G	G	P	G
velvetleaf	E	P	G	G	P	G	P	G	G	G	P	Е
vol. peanut	G	P	GE	Е	P	GE	P	GE	GE	GE	P	GE

¹Key to Response Ratings: E = excellent control, 90% or better; G = good control, 80 to 90%; F = fair control, 70 to 80%; P = poor control, less than 70%; --- = Insufficient Data.

Weed Response to Soil Applied Preemergence Herbicides for Corn Weed Management(cont)¹

weed Response to Son Applied Pred		Jene	IICI	Dicia		- CO11	1 11 6	Lu M	mag	JIIICII	ιίτοι	10)
	Instigate	Lumax/Lexar	S-Metolachlor	S-Metolachlor+ATZ	Princep	Prowl	Python	Resolve	Sharpen	SureStart II	Verdict	Zidua/Zidua SC
anoda, spurred		GE		GE	G		G			GE		
Barnyardgrass	GE	GE	Е	Е	G	GE	P	G	P	GE	E	Е
beggarweed, Florida		Е	F	Е	G		FG					P
Bermudagrass	Р	P	P	Р	P	P	P	P	P	P	P	Р
citronmelon			P	G	F					G		P
cocklebur, common	G	GE	P	GE	G	P	Е	G	G	GE	G	P
crabgrass	GE	GE	Е	Е	G	GE	P	G	P	GE	Е	Р
cowpea		Е	P	Е	G	P	G		Е	Е	G	Е
crotalaria, showy		GE	P	GE	G		G	G	G	GE	P	P
croton, tropic	G	G	P	G	G	P	P			GE		
crowfootgrass	GE	Е	Е	Е	G	Е	P	G	P	E	Е	Е
dayflower, Benghal			GE	GE							F	GE
eclipta	G	GE		GE	GE	G	G		GE	GE	GE	
goosegrass	GE		Е	Е	G	Е	P	F	P	Е	Е	GE
jimsonweed	GE	Е	P	Е	Е	P	GE	G	G	G	G	GE
johnsongrass, seedling	GE	F	F	F	P	Е	P	F	P	Р	P	GE
johnsongrass, rhizome	P	P	P	P	P	P	P	P	P	P	P	P
lambsquarters, common	G	Е	G	Е	Е	G	Е	G	Е	Е	Е	G
morningglory, annual	FG	G	Р	G	G	P	FG	F	G	FG	G	Р
nutsedge, purple	P	P	P	P	P	P	P	P	P	P	P	P
nutsedge, yellow	P	FG	FG	FG	P	P	P	P	P	P	FG	FG
panicum, fall	GE	GE	Е	Е	G	FG	P	G	P	Е	Е	GE
panicum, Texas	GE	PF	PF	P	P	PF	P	F	P	PF	PF	FG
pigweed	G	Е	G	Е	Е	FG	Е	FG	Е	E	E	GE
ALS-resistant	G	Е	G	Е	Е	FG	P	P	Е	E	E	GE
DNA-resistant	G	Е	G	Е	Е	P	E	FG	Е	Е	Е	GE
poinsettia, wild			P	GE	G	P	G			GE		
purslane, common	G	G	G	E		GE				GE	G	
pusley, Florida	G		GE	Е	G	Е	G		F	GE	F	G
ragweed, common	G	E	PF	E	E	P	G	F		G		
ryegrass, annual	GE		G	G	E	FG	P	F	P			G
sandbur, field	GE	FG	FG	FG	G	GE	P				GE	GE
senna, coffee	G		P	F		P	FG	G		FG		
sesbania, hemp	G		P	F		P	FG	G		FG		
sicklepod	GE	G	P	G	G	P	FG	FG	GE	G	GE	F
sida, prickly		FG	P	Е	Е	P	Е	F	G	G	F	G
signalgrass, broadleaf	FG	FG	FG	FG	P	GE	P	F	P	FG	FG	G
smartweed, Pennsylvania	G	GE	P	GE	G	P	G	G	G	G	P	P
spurge	G	G		GE	G	G			GE	GE	G	G
starbur, bristly		G	P	GE	GE	P	G		P	G	P	
velvetleaf	GE	G	P	G	G	P	Е	F	G	Е	G	P
vol. peanut	F	G	P	GE	G	P	P	P		GE		P

Important Ground and Surface Water Considerations Regarding the Use of Atrazine and Simazine Containing Herbicide Products.

ATRAZINE and SIMAZINE users are strongly encouraged to follow label guidelines, discussed below, to share in the responsibility of preserving the future use of ATRAZINE and SIMAZINE. These restrictions apply to all formulations of ATRAZINE and SIMAZINE, and all pre-mix package products that contain ATRAZINE and SIMAZINE.

Application Rate Restrictions: For soils that are not defined as highly erodible, the maximum use rate for ATRAZINE is 2.0 lb ai (active ingredient) per acre and for SIMAZINE is 2.0 lb ai per acre per season. For soils classified as highly erodible (as defined by NRCS), If conservation tillage is practiced with at least 30 percent crop residue coverage at planting, the maximum use rate is 2.0 lb ai per acre for ATRAZINE and SIMAZINE. If crop residue coverage is less than 30 percent, then the maximum rate for ATRAZINE and SIMAZINE is 1.6 lb ai per acre. If ATRAZINE **was not** applied prior to corn emergence, then the total amount applied should not exceed 2.0 lb ai per acre. If ATRAZINE was applied to a field preemergence, then the total amount of ATRAZINE **should not** exceed 2.5 lb ai per acre per calendar year. The total amount of SIMAZINE **should not** exceed 2.0 lb ai per acre per calendar year.

Setbacks: Operations that involve mixing, loading, rinsing, or washing ATRAZINE or SIMAZINE within 50 feet of wells (including abandoned wells, drainage wells, or sink holes), rivers, intermittent streams, lakes, or reservoirs is prohibited. This restriction does not apply to operations within a properly designed impervious pads and diked mixing/loading areas. ATRAZINE or SIMAZINE must not be applied aerially or by ground equipment within 66 feet of points where field surface water enters perennial or intermittent streams and rivers or within 200 feet around natural or impounded lakes and reservoirs. If ATRAZINE or SIMAZINE is applied to highly erodible land, the 66-foot buffer or setback from runoff entry points must be planted to crop, seeded with grass, or other suitable crop.

If ATRAZINE or SIMAZINE is applied to tile-terraced fields containing standpipes, then users are advised to follow one the following restrictions: 1) do not apply ATRAZINE or SIMAZINE within 66 feet of standpipes; 2) After applying ATRAZINE or SIMAZINE to the entire field, immediately incorporate it to a depth of 2-3 inches; or 3) Apply ATRAZINE or SIMAZINE to the entire field under conservation tillage practices where high crop residue levels are present.

Examples of Herbicide Products that Contain Atrazine or Simazine

Trade Name	Active Ingredient(s)	Trade Name	Active Ingredient(s)
Aatrex	atrazine	Harness Xtra	acetochlor + atrazine
Bicep II Magnum	atrazine + s-metolachlor	Guardsman MAX	dimethenamid-p + atrazine
Bicep Lite II Magnum	atrazine + s-metolachlor	Keystone	acetochlor + atrazine
Bullet	alachlor + atrazine	Lariat	alachlor + atrazine
Cinch ATZ	s-metolachlor + atrazine	Lumax	s-metolachlor + atrazine + mestrione
Degree Xtra	acetochlor + atrazine	Marksman	dicamba + atrazine
Expert	glyphosate + s-metolachlor + atrazine	Princep	simazine
Fultime	acetochlor + atrazine	Steadfast ATZ	nicosulfuron + rimsulfuron + atrazine

Management of Glyphosate-Resistant Palmer Amaranth in Field Corn

Palmer amaranth populations have been documented in South Carolina to be resistant to acetolactate synthase (ALS) inhibiting herbicides (i.e., Accent, Resolve, Steadfast, and Option) and dinitroaniline (yellow) herbicides (i.e., Prowl), and glyphosate (i.e., Roundup, Touchdown). The following table is designed to aid producers in managing and/or preventing herbicide-resistant Palmer amaranth populations in corn.

Seed Program		Herbicide Program	
	PRE ¹	POST ²	POST-DIRECTED ³
Conventional Hyb	rids		
	atrazine, Harness, Bicep II Magnum, Cinch ATZ, Guardsman, Lexar, Corvus, Verdict, Sharpen, Bullet, Breakree, Balance Flexx, Acuron	dicamba, Status, 2,4-D, Impact, Laudis, Callisto, Capreno, atrazine, Armezon, Balance Flexx, Acuron	2,4-D, Evik, Lorox, Status, Clarity
	No PRE applied	dicamba, Laudis, Callisto, Impact Corvus, Capreno, Balance Flexx, Marksman, Buctril + atrazine	Clarity
Liberty-Link Hybr	l ids	atraznie	
	atrazine, Harness, Bicep II Magnum, Cinch ATZ, Guardsman, Lexar, Corvus, Verdict, Sharpen, Bullet, Breakree, Balance Flexx	Liberty + Banvel or Clarity, Liberty + dicamba Liberty + 2,4-D Liberty + Armezon Liberty + Warrant Liberty + atrazine + Callisto	2,4-D, · Evik, Lorox, Status, Clarity
	No PRE applied	Liberty + dicamba Liberty + atrazine + Laudis Liberty + atrazine + Impact Liberty + atrazine + Warrant	Giai ity
Roundup Ready H	ybrids		
	atrazine, Harness, Bicep II Magnum, Cinch ATZ, Guardsman, Lexar, Corvus, Verdict, Sharpen, Bullet, Breakree, Balance Flexx	glyphosate + atrazine glyphosate + dicamba glyphosate + 2,4-D glyphosate + Armezon glyphosate + Warrant Halex GT	2,4-D,
	No PRE applied	glyphosate + s-metolachlor + atrazine glyphosate + atrazine + Laudis glyphosate + s-metolachlor + Callisto glyphosate + atrazine + Impact glyphosate + atrazine + Warrant Halex GT	Evik, Lorox, Status, Clarity

¹ PRE = Preemergence. Apply to soil surface after all tillage and planting has occurred.

² POST = Postemergence. Consult individual product labels for corn height restrictions, e.g., atrazine applied POST limited to corn 12 inches tall or less.

³ Consult individual product label regarding specific corn height restrictions.

Preemergence Herbicides for Weed Management in Field Corn

Herbicide	Rate/Acre Broadcast		Made of Astion	Preharvest	Restricted
	Formulation	Active Ingredient	Mode of Action	Interval	Entry Interval
Acuron 3.44 SC	2.5 qt			60 days	24 hours
(s-metolachlor	-	1.34 lb	15	-	
+		+			
atrazine		0.625 lb	5		
+		+			
mesotrione		0.15 lb	27		
+		+			
bicyclopyrone)		0.038 lb	27		

Comments: ACURON is a RESTRICTED USE PESTICIDE. Provides good to excellent control of most grass and broadleaf weeds. Tank mix partners include ATRAZINE, PRINCEP, GLYPHOSATE, and WARRIOR.

Aatrex 4 SC	1.6-2.0 qt			60 days	12 hours
(atrazine)		1.6-2.0 lb	5		

Comments: ATRAZINE is a RESTRICTED USE PESTICIDE. Use to control mostly broadleaf weeds and a few grasses. Tank mix with ACETOCHLOR, S-METOLACHLOR, ALACHLOR, or DIMETHENAMID-P for improved grass control.

Acetochlor			15	120 days	12 hours
(Breakfree 6.4 EC	1.5-2.5 pt	1.2-2.0 lb			
Harness 7 E	1.5-3.0 pt	1.3-2.6 lb			
Harness 20 G	6.0-10.0 lb	1.2-2.0 lb			
Surpass 6.4 EC	1.5-2.5 pt	1.2-2.0 lb			
Surpass NXT 7EC	1.25-2.25 pt	1.1-2.0 lb			
TopNotch 3.2 ME	2.0-3.0 qt	1.6-2.4 lb			
Degree 3.8 ME)	2.25-4.25 pt	1.1-2.0 lb			

Comments: HARNESS is a RESTRICTED USE PESTICIDE. Controls most annual grasses (*except Texas panicum*) and small-seeded broadleaf weeds. ACETOCHLOR can be tank-mixed with ATRAZINE for improved broadleaf weed control. Do not apply ACETOCHLOR to the following soils within 150ft (50ft for SURPASS/NXT) of any well where depth to ground water is 30 feet or less: sands with less than 3% organic matter; loamy sands with less than 2% organic matter; or sandy loams with less than 1% organic matter. Do not apply more than 3 lb ai ACETOCHLOR per acre per year.

Alachlor		2.0-2.75 lb	15	None	12 hours
(Micro-Tech 4 ME)	2.0-2.75 qt				

Comments: MICRO-TECH is a RESTRICTED USE PESTICIDE. Controls small seeded annual grasses (*except Texas panicum*) and broadleaf weeds.

Anthem 2.15EC	5.0-10.0 fl oz			70 days	12 hours
(pyroxasulfone		0.082-0.163 lb	15		
+		+			
fluthiacet-methyl)		0.003-0.005 lb	14		

 $\textbf{Comments:} \ \ Provides \ small \ seeded \ grass \ and \ broadleaf \ weed \ control. \ Application \ rate \ is \ based \ on \ soil \ texture: \ coarse \ textured \ 5.0-8.0 \ floz/A; \ medium \ textured \ 6.5-10.0 \ floz/A. \ Tank \ mix \ with \ ATRAZINE, \ BALANCE, \ or \ HORNET \ for \ control \ of \ additional \ weed \ species.$

Preemergence Herbicides for Weed Management in Field Corn (cont)

	Rate/Acre Broadcast			Development	Do ataliata d
Herbicide	Formulation	Active Ingredient	Mode of Action	Preharvest Interval	Restricted Entry Interval
Anthem ATZ 4.505 SC	1.75-2.5 pt			60 days	12 hours
(atrazine	•	0.88-1.25 lb	5	•	
+		+			
pyroxasulfone		0.106-0.152 lb	15		
+		+			
fluthiacet-methyl)		0.003-0.004 lb	14		

Comments: ANTHEM ATZ is a RESTRICTED USE PESTICIDE. Application rate is based on soil texture: coarse textured 1.75-2 pt/A; medium textured 2.0-2.5 pt/A. Provides small seeded grass and broadleaf weed control. Tank mix with ATRAZINE, BALANCE, or HORNET for control of additional weed species.

Balance Flexx 2 SC	6.0 fl oz			45 days	12 hours
(isoxaflutole)		0.094 lb	27	·	
+	+	+			
atrazine 4 SC	1.5 qt	1.5 lb	5		

Comments: BALANCE FLEXX is a RESTRICTED USE PESTICIDE. Apply BALANCE FLEXX during planting (behind the planter after furrow closure) or after planting, but before weeds emerge. Failure to thoroughly close and firm the seed furrow may allow herbicide to directly contact seed which can cause injury. Controls *glyphosate- and ALS-resistant Palmer amaranth.* Add 1.5 lb/A ATRAZINE to enhance residual control of weeds. If the water table (level of saturation) is less than 25 feet below the ground surface, do not use BALANCE FLEXX on soils where the subsoil is loamy sand or sand (i.e., no clay subsoil).

Bicep II Magnum 5.5 SC	1.3-2.1 qt			60 days	24 hours
(s-metolachlor	-	0.78-1.27 lb	15		
+		+			
atrazine)		1.0-1.63 lb	5		

Comments: BICEP II MAGNUM is a RESTRICTED USE PESTICIDE. *Application use rate is based on soil texture:* Sandy soils = 1.3-1.6 qt/A, Medium textured soils = 1.6-2.1 qt/A. Use higher rate for each soil type if applying in a reduced tillage system. Available as a pre-mix with glyphosate (EXPERT).

Breakfree ATZ 5.25 SC	2.2-2.8 qt			60 days	12 hours
(acetochlor		1.65-2.1 lb	15		
+		+			
atrazine)		1.24-1.58 lb	6		

Comments: BREAKFREE ATZ is a RESTRICTED USE PESTICIDE. Application use rate is based on soil texture and organic matter content: Sandy soils = 2.2-2.6 qt/A, medium textured soils = 2.4-2.8 qt/A. Use higher rate for each soil texture if applying in a reduced tillage system. Do not apply BREAKFREE ATZ to the following soils within 150ft of any well where depth to ground water is 30 feet or less: sands with less than 3% organic matter; loamy sands with less than 2% organic matter; or sandy loams with less than 1% organic matter. Do not apply more than 3 lb ai ACETOCHLOR per acre per year. Do not apply ACETOCHLOR through any irrigation system or using aerial application equipment.

Preemergence Herbicides for Weed Management in Field Corn (cont)

Herbicide	Rate/Acre Broadcast		Made of Astion	Preharvest	Restricted
	Formulation	Active Ingredient	Mode of Action	Interval	Entry Interval
Bullet 4 ME	2.5-3.75 qt			60 days	12 hours
Lariat 4 EC (<i>alachlor</i>		1.56-2.34 lb	15		
+		+			
atrazine)		0.94-1.41 lb	5		

Comments: BULLET and LARIAT are RESTRICTED USE PESTICIDES. *Application rate is based on soil type and organic matter:* Sandy soils = 2.5-3.0 qt/A, medium textured soils = 3.0-3.75 qt/A. Use higher rate for each soil type if applying in a reduced tillage system.

Corvus 2.63 SC	3.33 fl oz			45 days	12 hours
(thiencarbazone		0.012 lb	2		
+		+			
isoxaflutole)		0.049 lb	27		
+	+	+			
atrazine 4 SC	1.0 qt	1.0 lb	5		

Comments: CORVUS is a RESTRICTED USE PESTICIDE. Apply CORVUS during planting (behind the planter after furrow closure) or after planting, but before weeds emerge. Failure to thoroughly close and firm the seed furrow row may allow herbicide to directly contact seed which can cause injury. Controls *glyphosate- and ALS-resistant Palmer amaranth*, sicklepod, and prickly sida. Add 1.0 lb/A ATRAZINE to enhance residual control of weeds. If the water table (level of saturation) is less than 25 feet below the ground surface, do not use CORVUS on soils where the subsoil is loamy sand or sand (i.e., no clay subsoil).

Cinch ATZ 5.5 SC	2.6-3.2 pt			60 days	24 hours
(s-metolachlor		0.78-0.96 lb	15		
+		+			
atrazine)		1.0-1.24 lb	5		

Comments: CINCH ATZ is a RESTRICTED USE PESTICIDE. *Application rate is based on soil type:* Sandy soils = 2.6 pt/A, medium textured soils = 3.2 pt/A. Use higher rate for each soil type if applying in a reduced tillage system.

Dimethenamid-p		0.47-0.75 lb	15	40 days	12 hours
(Outlook 6 EC)	10-16 oz				

Comments: Controls most annual grasses (*except Texas panicum*) and some broadleaf weeds. DIMETHENAMID-P may be tank-mixed with ATRAZINE or SIMAZINE.

FulTime NXT 4.04 SC	2.0-3.7 qt			60 days	12 hours
(acetochlor	•	1.35-2.50 lb	15	•	
+					
atrazine)		0.67-1.24 lb	5		

Comments: FULTIME NXT is a RESTRICTED USE PESTICIDE. The application rate of FULTIME NXT is based on organic matter content of the soil: For soils with less than 1.5% organic matter, application rate range is 2.0-2.9 qt/A. For soils with 1.5% organic matter or more, the application rate range is 2.3-3.7 qt/A. Use only on sorghum seed treated with a safener. Do not apply FULTIME to the following soils within 50ft of any well where depth to ground water is 30 feet or less: sands with less than 3% organic matter; loamy sands with less than 2% organic matter; or sandy loams with less than 1% organic matter. Do not apply more than 3 lb ai ACETOCHLOR per acre per year.

Herbicide	Rate/Acre Broadcast		Mode of Action	Preharvest	Restricted
	Formulation	Active Ingredient	Mode of Action	Interval	Entry Interval
Hornet 68.5 WDG	4.0-5.0 oz			85 days	48 hours
(flumetsulam		0.046-0.057 lb	2	-	
+		+			
clopyralid)		0.125-0.156 lb	4		

Stanza 68.5 WDG

Comments: Apply HORNET at the time of planting or after planting, but prior to crop or weed emergence. Corn must be planted a minimum of 1.5 inches deep. Application of HORNET WDG or STANZA on soils with less than 1.5% organic matter may result in crop injury. Soil applied organophosphate insecticides should be applied in a T-band or a band to avoid potential crop injury. Do not apply HORNET WDG or STANZA if COUNTER (*terbufos*) or THIMET (*phorate*) insecticides were applied previously. Other corn insecticides should be applied in a T-band to avoid injury. *Do not plant cotton within 18 months of application*.

Instigate 45.8 WDG	6.0 oz			None	12 hours
(rimsulfuron		0.034 lb	2		
+		+			
mesotrione)		0.34 lb	27		

Comments: Apply INSTIGATE after corn planting but before crop emergence. Seed furrow must be firmly closed so that INSTIGATE spray does not contact the seed. Do not apply more than 0.0625 lb ai of RIMSULFURON (i.e., from LEADOFF, PREQUEL, REALM Q, or STEADFAST Q) during the crop year. Do not apply COUNTER (*terbufos*) within 60 days of a preemergence or preplant application of INSTIGATE. Do not apply INSTIGATE preemergence to coarse-textured soils (sand, loamy sand, or sandy loam) with less than 1% organic matter. INSTIGATE may be tank mixed with ATRAZINE, GLYPHOSATE, DICAMBA, 2,4-D, CINCH, or BREAKFREE.

Keystone NXT 5.6 SC	1.4-3.0 qt			60 days	12 hours
(acetochlor		1.09-2.33 lb	15		
+		+			
atrazine)		0.88-1.88 lb	5		

Comments: KEYSTONE NXT is a RESTRICTED USE PESTICIDE. Apply KEYSTONE NXT after planting (or after corn emergence up to 11 inches in height). Planting should be done as close as possible to the time of application of KEYSTONE NXT to provide effective weed control during critical early season corn development. Do not apply more than 3.8 qt per of KEYSTONE NXT per season. KEYSTONE NXT may be tank mixed with AIM, ATRAZINE, BALANCE PRO, BALANCE FLEXX, BANVEL, CALLISTO, CALLISTO XTRA, CLARITY, DISTINCT, DURANGO DMA, HORNET WDG, LINEX 4L, LOROX DF, MARKSMAN, PRINCEP, PYTHON WDG, RESOURCE, or 2,4-D.

Lexar 3.7 SC	3.0 qt			60 days	24 hours
(s-metolachlor	•	1.31 lb	15	•	
+		+			
mesotrione		0.17 lb	27		
+		+			
atrazine)		1.31 lb	5		

Comments: LEXAR is a RESTRICTED USE PESTICIDE. Apply LEXAR after planting (or after corn emergence up to 12 inches in height). Do not apply more than 3.5 qt per acre of LEXAR per season. LEXAR may be tank mixed with 2,4-D, ATRAZINE, PRINCEP, GRAMOXONE, GLYPHOSATE, LIBERTY, and WARRIOR. Conduct a tank mix compatability test each time 2,4-D is added to the tank mixture with LEXAR. Temporary corn injury may occur if LEXAR is applied to emerged corn that has received an at-plant application of an organophosphate insecticide (except COUNTER). Do not make a postemergence application of LEXAR to emerged corn with any organophosphate or carbamate insecticide, or severe crop injury may occur. Do not apply a solo HPPD inhibitor postemergence (i.e., CALLISTO, IMPACT, or LAUDIS) to ground that has been treated with LEXAR in the same season.

Herbicide	Rate/Acre Broadcast		Mode of Action	Preharvest	Restricted
Hel bicide	Formulation	Active Ingredient	Mode of Action	Interval	Entry Interval
Lumax 3.95 SC	2.5 qt			60 days	24 hours
(s-metolachlor		1.68 lb	15		
+		+			
mesotrione		0.17 lb	27		
+		+			
atrazine)		0.63 lb	5		

Comments: LUMAX is a RESTRICTED USE PESTICIDE. Apply LUMAX after planting (or after corn emergence up to 12 inches in height). Do not apply more than 3.0 qt per acre of LUMAX per season. LUMAX may be tank mixed with ATRAZINE, PRINCEP, GRAMOXONE, GLYPHOSATE, LIBERTY, and WARRIOR. Tank mixes with 2,4-D are allowed but should be done with extreme care with regard to compatability before mixing a load. 2,4-D batches vary greatly and should be tested for compatability each time a water or carrier source, water or carrier temperature, product source, or tank mixture recipe is changed.

Prowl H ₂ O 3.8 CS (pendimethalin)	1.55-3.13 pt	0.74-1.49 lb	3	21 days	24 hours
Prowl 3.3 EC	1.8-3.6 pt	0.74-1.49 lb			

Comments: Do not apply *pendimethalin* preplant incorporated or serious corn injury may result. Plant corn at least 1.5 in. deep. Corn seed must be completely covered with soil. Apply after planting before emergence of weeds. Use the higher rates on fine-textured soils. In case of stand failure, corn seed should be replanted below the herbicide treated zone. Add ATRAZINE at 1.0 to 2.0 qt/A for control of broadleaf weeds.

Python 80 WDG	1.0 oz			85 days	12 hours
(flumetsulam)		0.05 lb	2		

Comments: For areas where ATRAZINE cannot be used or in fields prone to flooding where soybeans may be re-planted. Plant corn at least 1.5" deep. Mix with a preemergence grass herbicide and apply on the surface. Soil applied organophosphate insecticides should be applied in a T-band or a band to avoid potential crop injury. Do not apply PYTHON if COUNTER or THIMET insecticides were applied previously. Other corn insecticides should be applied in a T-band to avoid injury. Do not plant cotton within 18 months of application.

Resicore 3.29SC	2.25-2.5 qt			 12 hours
(acetochlor		1.58-1.75 lb	15	
+		+		
mesotrione		0.17-0.19 lb	27	
+		+		
clopyralid)		0.11-0.12 lb	4	

Comments: Apply RESICORE after planting corn into a clean seedbed. RESICORE may be tank mixed with ATRAZINE for enhance residual broadleaf weed activity. Do not apply more than 3.25 qt of RESICORE per acre per year. Do not make more than two applications of RESICORE per year. Do not apply RESICORE (acetochlor) to the following soils within 50ft of any well where depth to ground water is 30 feet or less: sands with less than 3% organic matter; loamy sands with less than 2% organic matter; or sandy loams with less than 1% organic matter.

Resolve 25 DF	0.5-2.0 oz			30 days	4 hours
(rimsulfuron)		0.008-0.031 lb	2		

Comments: Controls most annual grasses and broadleaves including broadleaf signal grass. For control of emerged weeds at the time of application, add NIS at 1 qt/100 gal or COC at 1 gal/100 gal of spray solution plus 2 qt/A of UAN (28-32% N) or 2 lb/A of spray grade AMS.

Herbicide	Rate/Acre Broadcast		Mode of Action	Preharvest	Restricted
nerbicide	Formulation	Active Ingredient	Mode of Action	Interval	Entry Interval
(s)-metolachlor			15	30 days	24 hours
(Dual 8E/II	1.5-2.0 pt	1.5-2.0 lb			
Dual 25G/II G Mag.	6.0-8.0 lb	1.5-2.0 lb			
Dual Mag.7.62 EC	1.0-1.33 pt	0.96-1.27 lb			
Dual II Mag. 7.64 EC	1.0-1.33 pt	0.96-1.27 lb			
Cinch 7.64 EC)	1.0-1.33 pt	0.96-1.27 lb			

Comments: METOLACHLOR and S-METOLACHLOR can be tank mixed with ATRAZINE. Generic formulations of METOLACHLOR are also available. DUAL II and DUAL II MAGNUM contain a safener that helps reduce the possibility of injury from S-METOLACHLOR applications.

Sharpen 2.85SC	2.0-3.0 fl oz			80 days	12 hours
(saflufenacil)		0.045-0.067 lb	14		

Comments: Apply SHARPEN after planting but before crop emergence. For control of weeds that are emerged at time of planting, add MSO at 1 gal per 100 gal of spray solution plus ammonium nitrogen fertilizer (UAN at 1.25-2.5 gals per 100 gal or AMS at 8.5-17 lbs/100 gals). SHARPEN may be tank mixed with GLYPHOSATE, CLARITY, ATRAZINE, STATUS, HARNESS XTRA, VERDICT, PROWL H2O, OUTLOOK, GUARDSMAN MAX, and GUARDSMAN MAX LITE. Do not apply SHARPEN after corn emergence or severe crop injury will occur. Do not apply more than 6.0 fl oz (0.134 lb ai/A of saflufenacil) of SHARPEN per cropping season. Do not apply SHARPEN where an at-planting application of an organophoshate or carbamate insecticide is planned or has occurred, or severe crop injury may occur. However, SHARPEN may be applied when AZTEC or FORTRESS insecticides if applied at planting as a BAND, T-BAND, or IN-FURROW. SHARPEN may be applied with all other classes of at-planting insecticides including pyrethroids, neonictinoids, and fipronil.

SureStart II 4.25	1.5-3.0 pt			85 days	12 hours
(acetochlor	•	0.703-1.406 lb	15	•	
+		+			
flumetsulam		0.023-0.046 lb	2		
+		+			
clopyralid)		0.071-0.142 lb	4		

Comments: SURESTART II is a RESTRICTED USE PESTICIDE. Apply SURESTART II after planting (or after crop emergence up to 11 inches in height) into a clean seedbed. Plant corn at least 1.5" deep. Use of SURESTART II on soils with less than 1.5% organic matter may result in crop injury. If an ALS herbicide such as CANOPY, CLASSIC, PURSUIT, SCEPTER, or SQUADRON was applied in the previous year, apply SURESTART II to corn only if the rotational restrictions have been met. Extended cold, wet conditions following application of SURESTART II to corn during germination and early crop development may result in crop injury. Injury symptoms including yellowing leaves or stunting are usually temporary and plants recover without affecting yield. Soil applied organophosphate insecticides (except TERBUFOS or PHORATE) must be applied in a T-band or a band and not in-furrow to avoid potential crop injury. Do not use COUNTER (TERBUFOS) or THIMET (PHORATE) insecticides. Other corn soil insecticides from other classes of chemistry may be applied in-furrow, T-banded, or banded. Do not apply SURESTART II (acetochlor) to the following soils within 50ft of any well where depth to ground water is 30 feet or less: sands with less than 3% organic matter; loamy sands with less than 2% organic matter; or sandy loams with less than 1% organic matter. Do not apply more than 3 pt/A of SURESTART II in a single application. *Do not plant cotton within 18 months of application*.

Herbicide	Rate/Ad	cre Broadcast	Mode of Action	Preharvest	Restricted	
Her bicide	Formulation	Active Ingredient	Mode of Action	Interval	Entry Interval	
Verdict 5.57EC	10-15 fl oz			80 days	12 hours	
(saflufencil		0.045-0.067 lb	14			
+		+				
dimethenamid-p)		0.391-0.586 lb	15			

Comments: Apply VERDICT after corn planting but before crop emergence. If weeds are present at planting, add MSO at 1 gal per 100 gal of spray solution plus ammonium nitrogen fertilizer (UAN at 1.25-2.5 gals per 100 gal or AMS at 8.5-17 lbs/100 gals). VERDICT may be tank mixed with GLYPHOSATE, CLARITY, ATRAZINE, STATUS, and SHARPEN. Do not apply VERDICT after corn emergence or severe crop injury will occur. Do not apply more than 0.134 lb ai/A saflufenacil from all product sources per cropping season. Do not apply more than 25 fl oz of VERDICT per cropping season. Do not apply VERDICT where an at-planting application of an organophoshate or carbamate insecticide is planned or has occurred, or severe crop injury may occur. However, VERDICT may be applied when AZTEC 2.1% granular, AZTEC 4.67 G granular, or FORTRESS 5G granular insecticides is applied at planting as a BAND, T-BAND, or IN-FURROW. VERDICT may be applied with all other classes of at-planting insecticides including pyrethroids, neonictinoids, and fipronil.

Warrant 3.0 ME	1.5-2.75 qt			 12 hours
(acetochlor)		1.125-2.063 lb	15	

Comments: Apply WARRANT after corn planting but before weeds germinate. Provides residual control of small seeded broadleaves and grasses. The optimum rate of WARRANT is 3 pt/A. Do not exceed 4.0 qt/A of WARRANT per season. Labeled tank mix partners include AIM, BALANCE PRO, BALANCE FLEXX, CALLISTO, CLARITY, DISTINCT, GLYPHOSATE, LINEX 4L, LOROX DF, MARKSMAN, PRINCEP, RESOURCE, 2,4-D, ATRAZINE, and PARAQUAT. Do not apply ACETOCHLOR within 50ft of any well where depth to ground water is 30 feet or less: sands with less than 3% organic matter; loamy sands with less than 2% organic matter; or sandy loams with less than 1% organic matter. Application of WARRANT followed by poor environmental conditions (cool wet soils and/or waterlogged soils) may result in crop response. Do not use WARRANT preplant, at-planting, or preemergence to sweet corn.

Zidua 0.85WG (pyroxasulfone)	1.5-3.0 oz	0.080-0.16 lb	15	 12 hours
Zidua SC 4.17SC	2.5-5.0 fl oz			

Comments: Apply ZIDUA after planting corn but before crop emergence. Corn seed must be planted at least 1 inch deep. ZIDUA tank mix partners include ATRAZINE, GLYPHOSATE, LIGHTNING, OUTLOOK, PROWL H2O, SHARPEN, and STATUS. On coarse textured soils, do not apply more than 2.75 oz/A of ZIDUA or 4.5 fl oz/A of ZIDUA SC per cropping season. On all other soil types, do not apply more than 5.0 oz/A of ZIDUA or 8.25 fl oz/A of ZIDUA SC per cropping season.

2,4-D LVE	1.0-2.0 pt			 48 hours
(various)	_	0.5-1.0 lb	4	

Comments: Apply after planting field corn, but before crop emergence to control existing broadleaf weed seedlings. Do not use on a light, sandy soil, or where soil moisture is limiting weed growth. Very effective for cutleaf evening primrose control. Can be tank-mixed with other preemergence herbicides (see label).

Weed Response to Postemeraence Herbicides for Field Corn Weed Management¹

weed Response to Poste	POSTEMERGENCE																				
			1		1			1	PC	STE	MEK	GEN	CE	1							
	Acuron	Accent/NIC-IT	Aim	Atrazine (ATZ)	Balance Flexx	Basagran	Banvel/Clarity	Beacon	Buctril	Cadet	Callisto	Capreno	Corvus	Distinct/Status	Expert ²	${f Glyphosate}^2$	Halex GT²	Impact/Armezon	Keystone/Fultime ⁴	Laudis	Liberty ³
anoda, spurred	G	FG	P	Е		P	GE	F			G			GE	Е	GE	GE		Е		G
barnyardgrass	FG	GE	P	GE	GE	G	P	P	P	G	G	GE	Е	P	Е	Е	Е	GE	GE	GE	G
beggarweed, Florida	G	G	F	G	GE	P	G	GE	G	G	G	GE	GE	GE	Е	Е	E	G	G	GE	GE
bermudagrass	P	P	P	P	P	P	P	P	P	P	P	P	P	P	F	F	F	P	P	P	P
citronmelon			FG	E	GE	P	E		G	FG	G	GE	GE	E	E	E	E		E		E
cocklebur, common	G	F	G	Е	G	Е	Е	GE	Е	G	Е	Е	G	Е	Е	Е	Е	Е	Е	Е	Е
cowpea	GE		FG	G	GE	P	Е		FG	FG	GE	GE	GE	Е	G	G	GE	GE	G	GE	G
crabgrass	Е	GE	P	G	G	P	P	P	P	P	P	GE	G	P	Е	Е	Е	P	G	P	G
crotalaria, showy			F	GE	GE	P	G		G	G		GE	GE	GE	G	Е	Е	GE	GE	GE	G
croton, tropic	Е		G	G	G	GE	GE		FG	G	P	G	G	GE	G	G	G		G		G
crowfootgrass	Е	E	P	G	GE	P	P	P	P	P	P			P	Е	Е	Е	P	G	P	G
dayflower, Benghal	F		GE	P		FG	P									F	F				PF
eclipta	GE		FG	GE	GE	FG	G		G	FG	G	GE	GE	GE	Е	Е	Е	GE		GE	G
goosegrass	Е	E	P	G	GE	P	P	P	P	P	P	Е	G	P	Е	Е	Е	P	G	P	G
jimsonweed	Е	FG	G	Е	Е	Е	Е	Е	Е	G	Е	Е	Е	Е	Е	GE	GE	GE	Е	GE	G
johnsongrass, seedling	Е	Е	Р	F	G	P	P	Е	Р	P	P	Е	G	F	Е	Е	Е	P	F	P	GE
johnsongrass, rhizome	P	GE	P	P	P	P	P	G	P	P	P	P	P	P	Е	Е	Е	P	P	P	F
lambsquarters, common	GE	P	GE	Е	GE	FG	Е	PF	G	G	Е	GE	GE	Е	Е	Е	E	GE	E	GE	E
morningglory, annual	G	F	Е	G	G	P	Е	PF	G	G	GE	GE	G	Е	FG	FG	GE	GE	G	GE	Е
nutsedge, purple	P	P	P	P	F	P	P	P	P	P	F	F	F	P	G	G	G	P	P	P	P
nutsedge, yellow	FG	P	P	PF	F	G	P	PF	P	P	F	F	F	P	FG	FG	FG	P	PF	P	P
panicum, fall	Е	G	Р	G	G	P	P	G	Р	P	P	Е	G	F	Е	Е	Е	P	G	P	G
panicum, Texas	F	GE	P	F	FG	P	P	PF	P	P	P	GE	F	P	Е	Е	Е	P	F	P	F
pigweed	Е	GE	G	Е	Е	P	GE	GE	G	G	Е	GE	Е	Е	Е	Е	Е	GE	GE	GE	FG
glyphosate-resistant	Е	GE	G	E	Е	P	GE	GE	G	G	E	GE	E	Е	G	P	E	GE	GE	GE	FG
ALS-resistant	Е	P	G	Е	Е	P	GE	P	G	G	Е	GE	Е	Е	Е	Е	Е	GE	GE	GE	FG
poinsettia, wild							G							GE	GE	GE	GE				
purslane, common	E		G	Е		P	E							Е	G	G	G				G
pusley, Florida	E	P	FG	G		P	G	GE	E			GE		G	P	P	P		G		FG -
ragweed, common	Е	P	F	GE		G	E		G		F	Е		E	E	GE	GE	F	GE	GE	Е
ryegrass, annual	P	GE	P	FG	GE	P	P	FG	F	F	P	GE	GE	P	Е	Е	Е			F	FG
sandbur, field	GE	Е	P	F	G	P	P	PF	P	P	P	Е	F	P	GE	GE	GE	P	F	P	G
senna, coffee	GE	FG	P	FG		P	Е	FG	F		F			GE	GE	GE	GE		FG		G
sesbania, hemp	GE	PF	F	FG	GE	P	Е	P	G	G	P			Е	F	F	F	G		G	GE
sicklepod	Е	PF	P	P	GE	P	GE	GE	P	G	P	P	GE	GE	Е	Е	Е	GE	G	P	Е
sida, prickly	Е	P	F	GE	G	G	G	G	F	G	P	G	G	GE	Е	G	G		GE	E	GE
signalgrass, broadleaf	GE	GE	P	F	P	P	P	P	P	P	P	GE		P	GE	GE	GE	P	F	P	G
smartweed, Pennsylvania	GE	G	G	G		Е	Е	G	GE	 	G	GE		Е	G	G	G	GE	G	GE	Е
spurge	GE		FG	GE	GE	F	G	G	GE	G	G	GE	GE	GE	E	Е	E	GE	FG	G	G
starbur, bristly	GE		P	Е		Е	Е		F		Е			GE	Е	GE	Е		Е		G
velvetleaf	Е	F	E	G	Е	GE	FG	PF	G	F	GE	Е	Е	GE	G	G	GE	GE	G	GE	GE
vol. peanut	FG	G	P	G	GE	P	G	F	P	P	P	GE	GE	GE	G	G	G	GE	G	GE	E
vol. RR soybean	GE	G	P	Е	E	P	Е	P	F	P	G	GE	E	GE	Е	P	G	GE	E	GE	G

Insufficient Data.

²Use only on glyphosate-tolerant (Roundup Ready, Roundup Ready 2, Agrisure GT) corn hybrids.
³Use only on Liberty Link corn hybrids.
⁴For control of listed weeds, these herbicides must be applied prior to weed emergence or tank mixed with a foliar active herbicide.

Weed Response to Postemergence Herbicides for Field Corn Weed Mamt (cont)1

Weed Response to Post	em	erg	enc	ce r	ieri			_			Cor	'n v	vee	a IV	ıgm	it (co	ntj			
	POSTEMERGENCE								POSTEMERGENCE-DIRECTED											
	Marksman	Option	Prowl ⁴	Pursuit ²	Realm Q	Resolve	Resolve Q	Revulin Q	Sandea	Sequence ³	Steadfast/Q	Steadfast ATZ	Stinger	Warrant ⁴	2,4-D	Aim	Evik	Linex/Lorox	Gramoxone	2,4-D
anoda, spurred	GE		P					G	P	GE	FG	Е	P		G	P	G		GE	G
barnyardgrass	P	G	GE	P	GE	G	GE	G	P	Е	Е	Е	P	GE	P	G	E	Е	G	P
beggarweed, Florida	FG	P		P				G	P	Е			GE		P		E	E	E	P
bermudagrass	Р	Р	Р	Р	Р	Р	P	P	Р	F	Р	Р	Р	Р	P	Р	Р	P	Р	P
citronmelon	G	P		PF				GE	PF	Е		G	FG		Е	G	G	Е	F	E
cocklebur, common	E	G	P	Е		P	PF	E	G	Е	FG	Е	GE	P	Е	G	F	Е	G	E
cowpea	Е	P		P				GE		Е		G	GE	P	Е		G	G	G	Е
crabgrass, large	P	FG	GE	F	G	F	F	GE	P	Е	PF	FG	P	GE	P	P	Е	G	G	P
crotalaria, showy		P		P					P	Е			GE		G	G	E	Е	G	G
croton, tropic	GE	P	Р	PF						GE		GE	G		G		G	G	G	G
crowfootgrass	P	F	GE	F	F	PF	PF	GE	P	Е	Е	GE	P	G	P	P	Е	Е	G	P
dayflower, Benghal		P		FG					P	F					GE		GE	F	GE	GE
eclipta	G		G	GE	GE	G	G	G	Р	Е				G	G	FG	G	G	FG	G
goosegrass	P	F	GE	F	F	PF	PF	GE	P	Е	P	GE	P	GE	P	P	Е	Е	G	P
jimsonweed	Е	G	P	PF	G	P	P	GE		GE	G	Е	G	G	Е	GE	Е	Е	G	Е
johnsongrass seedling	Р	Е	G	PF	F	PF	PF	GE	Р	Е	Е	Е	Р	G	P	Р	Е	Е	G	P
johnsongrass rhizome	P	G	P	P	P	P	P	G	P	Е	G	GE	P	P	P	P	P	P	P	P
lambsquarters, common	Е	G	P	P	G	PF	PF	GE	PF	GE	F	Е	P	G	Е	G	Е	Е	FG	E
morningglory spp.	Е	F	Р	FG	F	Р	P	G	PF	G	G	G	Р	FG	GE	G	G	G	G	GE
nutsedge, purple	F	P	P	G	PF	P	P	P	G	FG	P	P	P	P	P	P	G	F	F	P
nutsedge, yellow	F	P	P	F	F	P	P	F	GE	FG	P	PF	P	P	PF	P	G	F	F	PF
panicum, fall	Р	G	GE	F	G	F	F	FG	Р	Е	G	G	Р	GE	P	P	Е	Е	G	P
panicum, Texas	P	F	F	PF	G	F	F	F	P	Е	G	Е	P	G	P	P	GE	GE	E	P
pigweed	Е	G	F	G	GE	PF	PF	GE	FG	Е	G	Е	G	G	GE	G	Е	G	G	GE
glyphosate-resistant	E	G	F	G	GE	PF	PF	GE	FG	P	G	Е	G	G	GE	G	Е	G	G	GE
ALS-resistant	Е	P	F	P	GE	P	P	GE	P	Е	P	Е	G	G	GE	G	Е	G	G	GE
poinsettia, wild		P		Е						Е		Е				FG			FG	
purslane, common		P		P						Е		Е			G	G	E	G	G	G
pusley, Florida	GE	P	GE	PF			 	FG		FG	FG	GE	FG	FG	G	FG	E	G	FG	G
ragweed, common	E	G	P	P	G	P	P	FG	GE	GE	FG	E	G	F	E	P	E	E	G	E
ryegrass, annual		G	GE	P	F	G	G	G	P	E	F	F	P	GE	P	P	E	E	G	P
sandbur, annual	P	F	G	P	F	F	PF	G	P	Е	PF	PF	P	GE	P	P	E	Е	G	P
senna, coffee	GE	P	P	FG				G		GE	FG	FG	G		G	P	E	G	G	G
sesbania, hemp	GE	P	P	P	G	P	P	G	FG	GE		E			G	P	PF	G	PF	G
sicklepod	GE	F	P	P	F			FG	P	GE	PF	Е	FG	P -	E	P	E	E	G	E
sida, prickly	E		P	GE	F	P	P	FG	F	GE	P	GE		F	G	G	E	G	FG	G
signalgrass, broadleaf	P	F	GE	P	F	PF	PF	F	P	E	GE	GE	P	GE	Р	P	GE	G	G	P
smartweed, Pennsylvania	E	PF	P	G	G	P	P	G	FG	GE	FG	GE	F	P	PF	G	G	G	FG	PF
spurge	G		G	G						E		GE	G		G	F	G	G	FG	G
starbur, bristly	GE	P	P	F					G	GE		E	FG		GE		E	G	G	GE
velvetleaf	E	G	P	G	G	PF	PF	G	E	G	F	G		G	G	E	G	G	GE	G
vol. peanut	E	P	P	P					P	G	G	G	FG	P	P	P	GE	G	P	Р
vol. RR soybean	Е	P	P	P						P	G	Е	E	P	FG	P	Е	P	G	GE

¹Key to Response Ratings: E = excellent control, 90% or better; G = good control, 80 to 90%; F = fair control, 70 to 80%; P = poor control, less than 70%; --- = Insufficient Data.

²Use only on Clearfield corn hybrids.

³Use only on glyphosate-tolerant (Roundup Ready, Roundup Ready 2, Agrisure GT) corn hybrids. ⁴For control of listed weeds, these herbicides must be applied prior to weed emergence or tank mixed with a foliar active herbicide.

Herbicide	Rate/A	cre Broadcast	Mode of	Preharvest	Restricted	
Herbiciae	Formulation	Active Ingredient	Action	Interval	Entry Interval	
Aatrex 4 SC	1.0-2.0 qt			None	12 hours	
(atrazine)		1.0-2.0 lb	5			

Comments: Apply ATRAZINE to corn from emergence up to 12 inches in height. Add COC at 1 gal per 100 gal of spray mix. If ATRAZINE was not applied prior to corn emergence, up to 2 lbs ai/A may be applied. If an earlier ATRAZINE application was made, the total ATRAZINE applied may not exceed 2.5 lbs ai/acre per calendar year. **Rainfast interval not indicated on label (suggest 1 hour minimum).**

Accent 75 DF (nicosulfuron)	0.67 oz	0.031 lb	2	30 days	4 hours
Accent Q 54.5 WDG	0.9 oz				
NIC-IT 2 EC	2.0 oz				

Comments: Apply ACCENT, ACCENT Q, or NIC-IT overtop or with drop nozzles to control rhizome johnsongrass 8 to 18" tall. ACCENT, ACCENT Q, and NIC-IT may be applied overtop corn up to 20 inches tall. For corn from 20 to 36 inches tall, use drop nozzles to avoid spraying in to the whorl of the plant. Add NIS at 1 qt/100 gal or COC at 1 gal/100 gal of spray mix plus 2 qt/A of UAN or 2 lb/A of AMS. Do not apply ACCENT, ACCENT Q, or NIC-IT to corn previously treated with COUNTER 15G, or COUNTER 20CR (in-furrow) unless hybrid is IR (imidazolinone resistant). Injury may occur when ACCENT, ACCENT Q, or NIC-IT is applied to corn previously treated with soil-applied THIMET, LORSBAN or COUNTER 20CR T-banded. In fields heavily infested with johnsongrass, apply only to virus tolerant hybrids. Do not use on sweet corn. Do not tank mix ACCENT, ACCENT Q, or NIC-IT with foliar-applied organophosphate insecticides as severe crop injury may occur. Certain corn hybrids are sensitive to ALS-inhibitor herbicides (MOA=2), consult your local seed dealer for more information. **Rainfast interval = 4 hours**.

Acuron 3.44 SC	1.25-2.5 qt			60 days	24 hours
(s-metolachlor	•	0.67-1.34 lb	15	•	
+		+			
atrazine		0.313-0.625 lb	5		
+		+			
mesotrione		0.075-0.15 lb	27		
+		+			
bicyclopyrone)		0.019-0.038 lb	27		

Comments: ACURON is a RESTRICTED USE PESTICIDE. Apply ACURON from emergence up to 12 inches in height before broadleaf weeds are greater than 3 inches in height. Do not apply ACURON in liquid fertilizer or severe crop injury may occur. ACURON applied alone will not provide consistent postemergence control of emerged grass weeds. Do not apply more than 2.5 qt/A of ACURON per growing season. Tank mix partners include ATRAZINE, ACCENT Q, STEADFAST Q, GLYPHOSATE, and WARRIOR. **Rainfast interval not indicated on label (suggest 1 hour minimum).**

Aim 2 EC	0.5-1.0 fl oz			3 days	12 hours
(carfentrazone)		0.008-0.016 lb	14		

Aim 1.9 EW

Comments: Apply AIM broadcast to corn from emergence until 8 leaf collar growth stage (V8). Excellent control of small sicklepod, *glyphosate-resistant Palmer amaranth*, and morningglory. Add a COC (1-2 gal/100 gals), NIS (1 qt/100 gals), or MSO (1-2 gal/100 gals). May be tank mixed with GLYPHOSATE for broader spectrum weed control in Roundup Ready corn. **Consult AIM product label regarding specific recommendations for preharvest intervals. **Rainfast interval = 6 hours**

Hawkielda	Rate/A	Acre Broadcast	Mode of	Preharvest	Restricted
Herbicide	Formulation	Active Ingredient	Action	Interval	Entry Interval
Armezon 2.8SC	0.75-1.0 fl oz			45 days	12 hours
(topramezone)		0.016-0.022 lb	28		
+	+	+			
atrazine 4 SC	1.0-2.0 pt	0.5-1.0 lb	5		

Comments: Apply ARMEZON overtop corn from emergence up to 12 inches tall. For best results, add MSO or a COC at 1.0-1.5 gal per 100 gal of spray mix plus a fertilizer solution of UAN at 1.25-2.5 gal or spray grade AMS at 8.5-17 lb per 100 gal (use higher adjuvant rates for periods where hot dry weather is expected). Do not apply more than 1.0 fl oz/A per season. Good to excellent control of *glyphosate- and ALS-resistant and Palmer amaranth* (less than 6" tall). **Rainfast interval = 1 hour.**

Balance Flexx 2 SC	6.0 fl oz			45 days	12 hours
(isoxaflutole)		0.094 lb	27		
+	+	+			
atrazine 4 SC	1.0 pt	0.5 lb	5		

Comments: BALANCE FLEXX is a RESTRICTED USE PESTICIDE. Apply BALANCE FLEXX overtop on corn from spiking through the 2-leaf collar stage (V2). Controls *glyphosate- and ALS-resistant Palmer amaranth*, sicklepod, and prickly sida. Add 0.5 lb/A ATRAZINE to enhance control of weeds larger than 6 inches (*restricts broadcast application to corn 12 inches tall or less*). Do not use COC or MSO with BALANCE FLEXX applied to emerged corn. Do not apply tank-mixes of BALANCE FLEXX with organophosphate or carbamate insecticides to emerged corn. Foliar applications of organophosphote or carbamate insecticides should not be made within 7 days of an application of BALANCE FLEXX. If the water table (level of saturation) is less than 25 feet below the ground surface, do not use BALANCE FLEXX on soils where the subsoil is loamy sand or sand (i.e., no clay subsoil). **Rainfast interval = N/A (suggest 1 hour).**

Banvel/Clarity 4 S	0.5-1.0 pt			**	24 hours
(dicamba)		0.25-0.5 lb	4		

Comments: Apply BANVEL or CLARITY at the 1.0 pt rate overtop corn from the spike stage up to 8-inch tall corn or 5 leaf collar stage (V5) to provide early control of vines and broadleaf weeds. Apply the 0.5 pt/A rate from the 8-inch tall up to 36-inch tall corn or 15 days before tassel emergence, whichever comes first. For best performance, apply when weeds are less than 3 inches tall. Use directed applications when corn leaves prevent proper spray coverage, sensitive crops are growing nearby, or tank mixing with 2,4-D. Do not apply BANVEL or CLARITY under conditions which favor drift onto nearby crops. **Corn treated with BANVEL or CLARITY may be harvested or used for feed once the crop has reached the milk stage of development. **Rainfast interval not indicated on label (suggest 1 hour minimum).**

Basagran 4 S	1.5-2.0 pt			12 days	48 hours
(bentazon)		0.75-1.0 lb	6		

Comments: Treat when broadleaf weeds are small and actively growing. Do not apply to weeds that are under stress such as moisture or herbicide injury, as unsatisfactory control may result. Adjust rate according to weed size as indicated on the product label. Add COC to the spray tank at rate of 1 qt/A. Do not apply more than 4 pt per acre of BASAGRAN per season. **Rainfast interval = 4 hours.**

Beacon 75 DF	0.76 oz			60 days	12 hours
(primisulfuron)		0.036 lb	2		

Comments: Apply BEACON overtop, directed or semi-directed to control rhizome johnsongrass 8 to 16 inches tall. BEACON may be applied broadcast overtop corn up to 20 inches tall. Directed or semi-directed applications may improve weed coverage and minimize crop injury. Add NIS at 1.0 qt/100 gal of spray mix, or COC at 1.0 to 4.0 pt/A. *Do not apply BEACON to corn previously treated with COUNTER 15G, or COUNTER 20 CR (in-furrow) unless hybrid is IR (imidazolinone resistant).* Injury may occur where BEACON is applied to corn previously treated with soil-applied LORSBAN or COUNTER 20CR T-banded. Certain corn hybrids are sensitive to ALS-inhibitor herbicides (MOA=2), consult your local seed dealer for more information. **Rainfast interval = 4 hours.**

Herbicide	Rate/Acre Broadcast		Mode of	Preharvest	Restricted
	Formulation	Active Ingredient	Action	Interval	Entry Interval
Buctril 4 EC	0.5-0.75 pt			45 days	24 hours
(bromoxynil)	•	0.25-0.38 lb	6	-	
+	+	+			
atrazine 4 SC	1.0-2.0 qt	1.0-2.0 lb	5		

Comments: Apply BUCTRIL overtop corn from 4 leaf growth stage (V4) up to before tassel emergence to control *glyphosate- and ALS-resistant and Palmer amaranth (less than 2 inches in height)*. Apply when weeds are in the 2- to 4-leaf stage or less than 6 inches tall. Less danger of volatility drift than 2,4-D or BANVEL. Tank mixtures with BANVEL, 2,4-D, or CLARITY may cause stalk brittleness. Tank mixes with liquid fertilizers may cause excessive leaf burn. **Rainfast interval not indicated on label (suggest 1 hour minimum).**

Cadet 0.91EC	0.0 07	0.006 lb	1.4	60 days	12 hours
(fluthiacet methyl)	0.9 oz	0.006 10	14	60 days	12 hours

Comments: Apply CADET broadcast to corn from 2 leaf growth stage (V2) up to 48 inches in height, but before tasseling. Excellent control of small sicklepod, *glyphosate-resistant Palmer amaranth*, and morningglory. Add either a COC (1-2 pt/A) or NIS (1 qt/100 gals) plus UAN at 1-2 qt/A or spray grade AMS at 8.5 lb/100 gals. May be tank mixed with glyphosate for broader spectrum weed control in Roundup Ready corn. Do not apply more than 1.25 oz/A CADET per season. **Rainfast interval = 4 hours.**

Callisto 4 SC	3.0 fl oz			45 days	12 hours
(mesotrione)		0.094 lb	27		
+	+	+			
atrazine 4 SC	1.0 qt	1.0 lb	5		

Comments: Apply CALLISTO + ATRAZINE overtop corn up to 12 inches tall. [Note: without ATRAZINE, CALLISTO may be applied to corn up to 30 inches tall or 8 leaf growth stage (V8)]. Provides good control of *glyphosate- and ALS-resistant and Palmer amaranth*. Apply before Palmer amaranth reaches 5 inches. Always add COC at 1 gal/100 gal of spray mix and UAN at a rate of 2.5% v/v or AMS at a rate of 8.5 lbs/100 gal. Do not use MSO adjuvants with CALLISTO as severe crop injury may occur. Do not apply more than 7.7 fl oz/A of CALLISTO per season. Do not make more than 2 applications of CALLISTO per season. Delay second application until 14 days after the first. **Rainfast interval = 12 hours.**

Capreno 3.45 SC	3.0 fl oz			45 days	12 hours
(thiencarbazone		0.013 lb	2		
+		+			
tembotrione)		0.068 lb	27		
+	+	+			
atrazine 4 SC	1.0 qt	1.0 lb	5		

Comments: Apply CAPRENO overtop on corn from the 1 leaf collar stage (V1) up to the 6-leaf collar stage (V6). Controls *glyphosate- and ALS-resistant Palmer amaranth*, sicklepod, and prickly sida. Add 0.5 lb/A ATRAZINE to enhance control of weeds larger than 6 inches (*restricts broadcast application to corn 12 inches tall or less*). Add COC at 1 gal/100 gal of spray mix plus 1.5 qt/A of UAN or 1.5 lb/A of spray grade AMS. The use of NIS will decrease weed control performance. A sequential application of 3.0 fl oz can be made (wait a minimum of 14 days). Do not exceed 6.0 fl oz/A in a growing season. Do not use CAPRENO in the same season as LORSBAN, COUNTER, DYFONATE, or THIMET. Foliar applications of organophosphote or carbamate insecticides should not be made within 7 days of an application of CAPRENO. Certain corn hybrids are sensitive to ALS-inhibitor herbicide (MOA=2), consult your local seed dealer for more information. **Rainfast interval = 1 hour.**

Herbicide	Rate/Ac	re Broadcast	Mode of	Preharvest	Restricted Entry
nerbicide	Formulation	Active Ingredient	Action	n Interval	Interval
Corvus 2.63 SC	3.33 fl oz			45 days	12 hours
(thiencarbazone		0.020 lb	2	•	
+		+			
isoxaflutole)		0.049 lb	27		
+	+	+			
atrazine)	1.0 qt	1.0 lb	5		

Comments: CORVUS is a RESTRICTED USE PESTICIDE. Apply CORVUS overtop on corn from spiking through the 2-leaf collar stage (V2). Controls *glyphosate- and ALS-resistant Palmer amaranth*, sicklepod, and prickly sida. Add 1.0 lb/A ATRAZINE to enhance control of weeds larger than 6 inches. Do not use COC or MSO with CORVUS applied to emerged corn. Do not apply tank-mixes of CORVUS with organophosphate or carbamate insecticides to emerged corn. Do not apply solo HPPD inhibitor postemergence herbicides (i.e., LAUDIS, CALLISTO, IMPACT) to corn that has been treated with CORVUS herbicide in the same growing season. Do not apply more than one application of CORVUS per 365-day period. Foliar applications of organophosphote or carbamate insecticides should not be made within 7 days of an application of CORVUS. If the water table (level of saturation) is less than 25 feet below the ground surface, do not use CORVUS on soils where the subsoil is loamy sand or sand (i.e., no clay subsoil). Certain corn hybrids are sensitive to ALS-inhibitor herbicides (MOA=2), consult your local seed dealer for more information. Rainfast interval not indicated on label (suggest 1 hour minimum).

Distinct 70 DG	4.0-6.0 oz		**	12 hours
(dicamba	0.138-0.207 lb	4		
diflufenzopyr)	0.054-0.80 lb	19		

Comments: Apply overtop to corn between 4 and 24 inches tall. For corn 4 to 10 inches tall, use 6 oz/A. For corn 10 to 24 inches tall, use 4 oz/A. Use drop nozzles at the 4 oz/A rate as a rescue treatment for corn 24 to 36 inches tall. Always add NIS at 1 qt per 100 gal of spray mix. Do not use COC with DISNTINCT. DISTINCT provides excellent control of several broadleaf weeds, including *glyphosate- and ALS-resistant Palmer amaranth*. Do not apply under weather conditions that favor drift onto nearby, sensitive crops. Do not tank-mix with growth regulator herbicides, such as BANVEL or 2,4-D. **Do not harvest for corn grain and stover within 72 days of DISTINCT application or do not harvest corn for fodder within 32 days of DISTINCT application. **Rainfast interval = 4 hours.**

Expert 4.88 L	2.5-3.75 qt			60 days	24 hours
(glyphosate	•	0.47-0.71 lb ae	9		
+		+			
s-metolachlor		1.09-1.63 lb	15		
+		+			
atrazine)		1.33-2.0 lb	5		

CORN HYBRIDS! EXPERT is a RESTRICTED USE PESTICIDE. Apply EXPERT from emergence up till 12 inches tall corn. EXPERT provides excellent control of several broadleaf and grass weeds while providing residual control of weeds that have not emerged. **Rainfast interval = 2 hours.**

Herbicide	Rate/A	Rate/Acre Broadcast		Preharvest	Restricted Entry
nei biciue	Formulation	Active Ingredient	Action	Interval	Interval
FulTime NXT 4.04 SC	2.0-3.7 qt			60 days	12 hours
(acetochlor	_	1.35-2.50 lb	15		
+ atrazine)		0.67-1.24 lb	5		

Comments: FULTIME NXT is a RESTRICTED USE PESTICIDE. Apply FULTIME NXT before corn exceeds 11 inches in height. Application rate is based on organic matter content of the soil: For soils with less than 1.5% organic matter, application rate range is 2.0-2.9 qt/A. For soils with 1.5% organic matter or more, the application rate range is 2.3-3.7 qt/A. FULTIME NXT may be applied before, with, or following postemergence herbicides in corn: AIM, ATRAZINE, BALANCE FLEX BANVEL, CALLISTO, CAPRENO, CLARITY, DISTINCT, DURANGO DMA, HORNET WDG, IMPACT, LAUDIS, LIBERTY, LINEX 4L, LOROX DF, MARKSMAN, RESOURCE, STATUS, or 2,4-D. Do not apply FULTIME NXT to the following soils within 50ft of any well where depth to ground water is 30 feet or less: sands with less than 3% organic matter; loamy sands with less than 2% organic matter; or sandy loams with less than 1% organic matter. Do not apply more than 3 lb ai ACETOCHLOR per acre per year.

Glyphosate (various) acid equivalent (ae)			9	50 days	4 hours
3 lb ae/gal 4 lb ae/gal 4.17 lb ae/gal 4.5 lb ae/gal	32 oz 24 oz 23 oz 22 oz	0.75 lb ae			

Comments: USE ONLY ON GLYPHOSATE-TOLERANT (ROUNDUP READY, ROUNDUP READY 2, AGRISURE GT) CORN HYBRIDS! Apply GLYPHOSATE broadcast in corn up to the V8 growth stage (about 30" tall) before weeds exceed 4 inches in height. Use drop nozzles for 30-48" tall corn to avoid spraying in to the whirls of the plants. Allow a minimum of 10 days between applications. May be tank mixed with ATRAZINE (*application restricted to 12" tall corn*) for residual control. A single in-crop application must not exceed 1.12 lb ae/A. A sequential application must not exceed 1.12 lb ae/A (2.24 lb ae/A total for in-crop applications through 48 inch corn). **Rainfast interval = heavy rainfall soon after application may wash product off of the foliage and a repeat application may be needed to ensure adequate weed control (suggest 1 hour).**

Halex GT 4.39 SC	3.6-4.0 pt			45 days	24 hours
(s-metolachlor	•	0.94-1.05 lb	15	-	
+		+			
glyphosate		0.94-1.05 lb	9		
+		+			
mesotrione)		0.094-0.105 lb	27		

CORN HYBRIDS! Apply HALEX GT overtop corn from emergence up to 30 inches in height or the 8-leaf stage of corn growth. HALEX GT must be applied with a NIS at 1-2 qt/100 gal of spray mix. Use the higher rate of NIS when weeds are growing under stress conditions. In addition to NIS, add spray grade AMS at 8.5-17 lb/100 gal of spray mix. The use of UAN instead of AMS in not recommended due to risk of crop injury. If tank mixing HALEX GT with atrazine, do not apply when corn exceed 12 inches in height. Temporary crops response (transient bleaching) may occur under extreme weather conditions or when the crop is suffering from stress. Rainfast interval = heavy rainfall soon after application may wash product off of the foliage and a repeat application may be needed to ensure adequate weed control (suggest 1 hour).

Herbicide	Rate/Acre Broadcast		Mode of	Preharvest	Restricted
	Formulation	Active Ingredient	Action	Interval	Entry Interval
Hornet 68.5 WDG	2.0-5.0 oz			85 days	48 hours
(flumetsulam		0.023-0.057 lb	2		
+		+			
clopyralid)		0.063-0.156 lb	4		

Stanza 68.5 WDF

Comments: Apply HORNET or STANZA from emergence (spike stage) until corn reaches 20 inches in height (or the V6 growth stage). Include a NIS at 1 qt/100 gal or COC/MSO at 1 gal/100 gal of spray volume. Postemergence applications of HORNET or STANZA to corn previously treated with T-band, band, or in-furrow applications of other organophosphate insecticides, such as LORSBAN, AZTEC, FORTRESS, or DYFONATE, may cause temporary crop injury. Do not tank mix HORNET or STANZA with foliar postemergence organophosphate insecticides as severe crop injury may result. Foliar organophosphate insecticide should be applied as least 10 days before or after the application of HORNET or STANZA. Do not apply HORNET or STANZA if COUNTER (terbufos) or THIMET (phorate) insecticides were applied at planting. HORNET or STANZA may be tank mixed with other foliar non-organophosphate insecticides. *Do not plant cotton within 18 months of application*. **Rainfast interval = 2 hours.**

Impact 2.8 SC	0.75-1.0 fl oz			45 days	12 hours
(topramezone)		0.016-0.022lb	27		
+	+	+			
atrazine 4 SC	1.0-3.0 pt	0.5-1.5 lb	5		

Comments: Apply IMPACT overtop corn from emergence up to 12 inches tall. For improved foliar and residual weed control performance, it is recommended that ATRAZINE is tank mixed with IMPACT. For best results, add MSO at 1.0-1.5 gal per 100 gal of spray mix combined with a fertilizer solution of UAN at 1.25-2.5 gal per 100 gal of spray mix or spray grade AMS at 8.5-17 lb per 100 gal (use higher adjuvant rates for larger weeds or during periods when hot dry weather is expected). Do not apply more than 1.0 fl oz/A per season. Good to excellent control of *glyphosate- and ALS-resistant and Palmer amaranth* (less than 6" tall). **Rainfast interval = 1 hour.**

Impact Z 4.26 SC	8.0-10.7 fl oz			45 days	12 hours
(topramezone		0.016-0.022	27		
+		+			
atrazine)		0.25-0.333	5		

Comments: IMPACTZ is a RESTRICTED USE PESTICIDE. Apply IMPACTZ overtop corn from emergence up to 12 inches tall. Applications of IMPACTZ to emerged weeds require the addition of an adjuvant and a nitrogen fertilizer source to achieve optimum weed control. Add MSO (minimum of 80% oil and 14% emulsifiers) at 1.0-1.5 gal per 100 gal of spray mix with a nitrogen fertilizer solution of UAN at 1.25-2.5 gal per 100 gal of spray mix or a spray grade AMS at 8.5-17 lb per 100 gal. Use the higher adjuvant rate for application to larger weeds and during periods when hot dry weather is expected. Do not apply more than 10.7 fl oz/A per season. Good to excellent control of *glyphosate- and ALS-resistant and Palmer amaranth* (less than 6" tall). **Rainfast interval = 4 hours.**

Keystone NXT 5.6 SC	1.4-3.0 qt			60 days	12 hours
(acetochlor	-	1.09-2.33 lb	15	-	
+		+			
atrazine)		0.88-1.88 lb	5		

Comments: KEYSTONE NXT is a RESTRICTED USE PESTICIDE. Apply KEYSTONE NXT after emergence up to 11 inches in height. Do not apply more than 3.8 qt per of KEYSTONE NXT per season. Postemergence KEYSTONE NXT tank mix partners may include ACCENT, AIM, ATRAZINE, BALANCE FLEXX, BANVEL, BASIS, BASIS GOLD, BEACON, BUCTRIL, CALLISTO, CALLISTO XTRA, CAPRENO, CLARITY, DISTINCT, HORNET WDG, IMPACT, LAUDIS, LIBERTY, LIGHTNING, LINEX 4L, LOROX DF, MARKSMAN, PEAK, PERMIT, PROWL, PENDIMAX, PURSUIT, RESOURCE, SHOTGUN, SPIRIT, STATUS, STEADFAST, or 2,4-D.

Herbicide	Rate/A	Rate/Acre Broadcast		Preharvest	Restricted Entry
nerbiciue	Formulation	Active Ingredient	Action	Interval	Interval
Laudis 3.5 SC	3.0 fl oz			45 days	12 hours
(tembotrione)		0.082 lb	27		
+	+	+			
atrazine 4 SC	1.0 pt	0.5 lb	5		

Comments: Apply LAUDIS overtop on corn from emergence up to the 8-leaf collar stage (V8). Controls glyphosate- and ALS-resistant Palmer amaranth. Add 0.5 lb/A ATRAZINE to enhance control of weeds larger than 6 inches (restricts application to corn 12" tall or less). Add MSO at 1 gal per 100 gal of spray mix plus 1.5 qt/A of UAN or 1.5 lb/A of spray grade AMS. Do not use nitrogen fertilizer solution as the primary carrier for applying LAUDIS. Do not use NIS as weed control performance will be erratic. A second sequential 3 fl oz/A application can be made (wait a minimum of 7 days). Do not exceed 6 oz/A per growing season. Rainfast interval = 1 hour.

Liberty 280 2.34 SL	22-29 fl oz			**	12 hours
(glufosinate)		0.40-0.53 lb	10		

Interline 2.34SL

Comments: USE ONLY ON CORN HYBRIDS CONTAINING THE LIBERTY-LINK TECHNOLOGY! Apply LIBERTY overtop on corn from emergence up to the 24-inch-tall corn (V7). For corn 24 to 36 inches tall, use drop nozzles. Avoid spraying into the whorl or leaf axils of the corn stalks. *Controls glyphosate- and ALS-resistant Palmer amaranth (less than 4")*. Use the 29 oz/A rate of LIBERTY when targeting Palmer amaranth. Always add AMS at 3 lb/A when applying LIBERTY. Do not add NIS or COC as it may increase crop response. Do not exceed 44 oz LIBERTY per acre per season. Do not use nitrogen solutions as spray carriers. **Do apply LIBERTY within 60 days of harvesting corn forage and within 70 days of harvesting corn grain and corn fodder. **Rainfast interval = 4 hours.**

Marksman 3.2 S	2.0-3.5 pt			60 days	24 hours
(dicamba		0.28-0.48 lb	4		
atrazine)		0.53-0.92 lb	5		

Comments: MARKSMAN is a RESTRICTED USE PESTICIDE. Apply MARKSMAN overtop corn from emergence through the 5-leaf growth stage (V5) or 8 inches tall. Controls *glyphosate- and ALS-resistant Palmer amaranth*. Reduce MARKSMAN rate to 2.0 pt/A on coarse textured soils (sand, loamy sand, and sandy loam). Do not use COC after corn emergence as crop injury may result. A maximum of 5.25 pt/A per season is allowed. A NIS may be added to the spray tank. **Rainfast interval = 4 hours.**

Option 35 DF	1.5-1.75 oz			**	12 hours
(foramsulfuron)		0.003-0.038 lb	2		

Comments: Apply OPTION to corn from the V1 to the V6 growth stage. Use directed or drop nozzles for applications at the V7-V8 growth stage. Add methylated or ethylated seed oil at 1.5 pt/A in combination with a nitrogen fertilizer (1.5-2 qt/A of UAN or 1.5-3 lb/A of AMS). Do not use OPTION in the same season as COUNTER 15G (all uses), COUNTER 20CR (in-furrow), DYFONATE (all uses) and THIMET (all uses). Foliar applications of an OP insecticide should not occur within 7 days of an OPTION application. In fields heavily infested with johnsongrass, apply only to virus tolerant hybrids. **Do not apply OPTION within 70 days of harvesting grain or 45 days of harvesting corn forage. Certain corn hybrids are sensitive to ALS-inhibitor herbicides (MOA=2), consult your local seed dealer for more information. Rainfast interval = 2 hours.

Herbicide	Rate/A	cre Broadcast	Mode of	Preharvest	Restricted Entry
nerbiciue	Formulation	Active Ingredient	Action	Interval	Interval
Prowl H ₂ O 3.8 CS (pendimethalin)	2.0-3.0 pt	0.95-1.43 lb	3	21 days	24 hours
Prowl 3.3 EC	1.8-2.4 pt	0.75-1.0 lb	_		
atrazine 4 SC	1.5-2.0 qt	1.5-2.0 lb	5		

Comments: Apply PROWL over-the-top after corn emergence up to 12-inch-tall (V4) corn but when seedling grasses are less than 1 inch tall. If ATRAZINE is not used, PROWL can be applied up to 30-inch-tall corn. Use the higher rates on fine-textured soils. In case of stand failure, corn seed should be replanted below the herbicide treated zone. **Rainfast interval not indicated on label (suggest 1 hour).**

Realm Q 38.75DF	4.0 oz			70 days	12 hours
(rimsulfuron		0.019 lb	2		
+		+			
mesotrione)		0.078 lb	27		

Comments: Apply REALM Q over-the-top to corn from emergence up to 20 inches (or 7 or more collars visible), whichever is more restrictive. Add NIS at 1 qt per 100 gal or COC at 1 gal per 100 gal plus nitrogen fertilizer solution at 2 qt/A or ammonium sulfate at 2 lb/A. Do not apply more than 4.0 oz/A of REALM Q per growing season. If activating rainfall is not received within 7 days of application, a follow-up with cultivation or a sequential application of ACCENT Q or GLYPHOSATE may be needed. Do not tank mix REALM Q with BASAGRAN or severe crop injury may occur. Do not apply REALM Q within 45 days of crop emergence where COUNTER was applied since crop injury may occur. Do not tank mix RESOLVE Q with a foliar applied organophosphate insecticide, such as LORSBAN, MALATHION, PARATHION, etc., as severe crop injury may occur. To avoid crop injury, apply these products as least 7 days before or 3 days after application of REALM Q. Do not apply REALM Q aerially or apply through any type of irrigation system. Do not apply to field corn grown for seed. Rainfast interval = 4 hours.

Resicore 3.29SC	2.25-2.5 qt			45 days	12 hours
(acetochlor		1.58-1.75 lb	15		
+		+			
mesotrione		0.17-0.19 lb	27		
+		+			
clopyralid)		0.11-0.12 lb	4		

Comments: Apply RESICORE after corn emergence up to 11 inches in height. RESICORE may be tank mixed with ATRAZINE for enhanced broadleaf and grass weed control. For control of emerged grasses, tank mix RESICORE with ACCENT Q or STEADFAST Q in conventional corn. RESICORE may be tank mixed with GLYPHOSATE for glyphosate-tolerant corn or LIBERTY for glufosinate-tolerant corn. Apply RESICORE when weeds are small (1-2 inches in height). Do not apply RESICORE to emerged corn that has received an at-plant application of PHORATE or TERBUFOS insecticide or severe crop injury may occur. Postemergence applications of any organophosphate or carbamate insecticide within 7 days before or 7 days after a RESICORE application may result in severe corn injury. Do not apply more than 3.25 qt of RESICORE per acre per year. Do not make more than two applications of RESICORE per year. Do not apply RESICORE (acetochlor) to the following soils within 50ft of any well where depth to ground water is 30 feet or less: sands with less than 3% organic matter; loamy sands with less than 2% organic matter; or sandy loams with less than 1% organic matter.

Herbicide	Rate/A	Rate/Acre Broadcast		Preharvest	Restricted
Her biciue	Formulation	Active Ingredient	Action	Interval	Entry Interval
Resolve 25 DF	1.0 oz			30 days	4 hours
(rimsulfuron)		0.016 lb	2		

Comments: Apply RESOLVE 25DF overtop to corn from emergence up to 12-inch corn or 6 leaf collars visible, whichever is more restrictive. Provides suppression of Palmer amaranth. Add NIS at 1.0 qt per 100 gal plus nitrogen fertilizer at 2.0 qt/A or AMS at 2 lb/A. If rainfall is not received within 7 days of application, a follow-up cultivation or a sequential application of ACCENT may be needed. Do not apply more than 2.0 oz/A of RESOLVE 25 DF in a growing season. Do not tank mix RESOLVE 25 DF with BASAGRAN or severe crop injury may occur. Do not tank mix RESOLVE 25 DF with a foliar applied organophosphate insecticide, such as LORSBAN, MALATHION, PARATHION, etc., as severe crop injury may occur. Certain corn hybrids are sensitive to ALS-inhibitor herbicides (MOA=2), consult your local seed dealer for more information. **Rainfast interval not indicated on label (suggest 1 hour).**

Resolve Q (mp) 22.4 DF	1.25 oz			30 days	4 hours
(thifensulfuron		0.014 lb	2		
+ rimsulfuron)		0.003 lb	2		

Comments: Apply RESOLVE Q over-the-top to corn from emergence up to 20-inch corn or 5 collars visible, whichever is more restrictive. Provides suppression of Palmer amaranth. Add NIS at 1 qt per 100 gal or COC at 1 gal per 100 gal or MSO at 0.5 gal per 100 gal plus nitrogen fertilizer solution at 2 qt/A or ammonium sulfate at 2 lb/A. If rainfall is not received within 7 days of application, a follow-up with cultivation or a sequential application of ACCENT may be needed. Do not apply more than 2.5 oz/A of RESOLVE Q in a growing season. Do not apply RESOLVE Q within 45 days of crop emergence where COUNTER was applied since crop injury may occur. Do not tank mix RESOLVE Q with BASAGRAN or severe crop injury may occur. Do not tank mix RESOLVE Q with foliar applied OP insecticides, such as LORSBAN, MALATHION, PARATHION, etc., as severe crop injury may occur. Certain corn hybrids are sensitive to ALS-inhibitor herbicides (MOA=2), consult your local seed dealer for more information. Rainfast interval not indicated on label (suggest 1 hour).

Revulin Q 51.2DF	3.4-4.0 oz			70 days	12 hours
(nicosulfuron		0.031-0.036 lb	2		
+					
mesotrione)		0.078-0.092 lb	27		

Apply REVULIN Q over-the-top to corn from emergence up to 20-inch corn or 6 collars visible, whichever is more restrictive. For applications to corn from 20 to 30 inches tall, use drop nozzles only and avoid spraying into the whorl of the plant. Do not apply to corn after height exceeds 30 inches. Optimum application timing is when corn is 12 inches or less and weeds are small and actively growing. Add COC at 1 gal per 100 gal plus nitrogen fertilizer solution at 2 qt/A or ammonium sulfate at 2 lb/A. Do not use methylated seed oil adjuvants or blends with REVULIN Q. If activating rainfall is not received within 7 days of application, a follow-up with cultivation or a sequential application of ACCENT Q or GLYPHOSATE may be needed. Do not apply more than 4.0 oz/A of REVULIN Q in a growing season. Do not tank mix REVULIN Q with BASAGRAN or severe crop injury may occur. Do not apply REVULIN Q within 45 days of crop emergence where COUNTER was applied. Do not tank mix REVULIN Q with a foliar organophosate insecticides, such as LORSBAN, MALATHION, PARATHION, etc., as severe crop injury may occur. To avoid crop injury, apply these products as least 7 days before or 3 days after application of REVULIN Q. Do not apply REVULIN Q aerially or apply through any type of irrigation system. Rainfast interval = 4 hours.

Herbicide	Rate/Acre Broadcast		Mode of	Preharvest	Restricted
ner bicide	Formulation	Active Ingredient	Action	Interval	Entry Interval
Sandea 75WDG	0.67-1.33 oz			30 days	12 hours
(halosulfuron)	(0.031-0.062 lb	2		

Comments: Apply SANDEA over-the-top to corn from emergence through the layby stage. Use drop nozzles after canopy prevents adequate coverage of weeds. Controls yellow and purple nutsedge. Add NIS at 1 qt per 100 gals spray solution. Tank mix partners include BANVEL, 2,4-D, BUCTRIL, and ATRAZINE. Please observe and follow the more restrictive application timings on the tank mix partner labels. Do not exceed 2.67 oz per acre per season. Certain corn hybrids are sensitive to ALS-inhibitor herbicides (MOA=2), consult your local seed dealer for more information. **Rainfast interval = 4 hours.**

Sequence 5.25 S	2.0-2.5 pt		50 days	24 hours
(glyphosate	0.56-0.71 lb ae	9		
+ s-metolachlor)	+ 0.56-0.70 lb	15		

CORN HYBRIDS! Apply SEQUENCE from emergence up till corn plants reach 30 inches tall. Applications from 30 to 48 inches require drop nozzles to ensure SEQUENCE does not contact the whorl of the plant. Do not exceed 3.5 pt/A in a single application or 5.0 pt/A total per year. Can be tank mixed with ATRAZINE for improved residual broadleaf weed control (consult label for additional tank mix choices). Rainfast interval = heavy rainfall soon after application may wash product off of the foliage and a repeat application may be needed to ensure adequate weed control (suggest 1 hour).

Status 56WDG	5-10 oz			**	24 hours
(dicamba +		0.223-0.446 lb	4		
diflufenzopyr		0.089-0.178 lb	19		
+		+			
isoxadifen)		safener			

Comments: Apply STATUS over-the-top on corn from V2 (4 inches tall) to V10 (36 inches tall) growth stages. Controls *glyphosate- and ALS-resistant Palmer amaranth*. Add NIS at 1 qt or COC at 1.0-2.0 pt/A or MSO at 1.0-2.0 pt/A per 100 gal plus nitrogen fertilizer at 5.0 qt per 100 gal or AMS at 8.5 lb/A. Do not apply under weather conditions that favor drift onto nearby, sensitive crops. Do not apply more than 12.5 oz/A of STATUS per season. Do not apply STATUS using a nitrogen fertilizer solution as a carrier. Do not apply if corn is more than 36 inches tall (V10 stage) or 15 days before tassel emergence, whichever comes first. **Do not harvest for corn grain and stover within 72 days of STATUS application or do not harvest corn for fodder within 32 days of STATUS application. **Rainfast interval = 4 hours.**

Herbicide	Rate/A	Rate/Acre Broadcast		Preharvest	Restricted
nerbicide	Formulation	Active Ingredient	Action	Interval	Entry Interval
Steadfast 75DF	0.75 oz			30 days	4 hours
(nicosulfuron +		0.023 lb +	2		
rimsulfuron)		0.012 lb	2		

Comments: Apply STEADFAST over-the-top corn up to 20" tall or 6 collars (V6), whichever is more restricitve. Add COC at 1 gal per 100 gallons or NIS at 1 qt per 100 gallons. Add nitrogen fertilizer solution at 2 qt/A or AMS at 4 lb/A. Do not apply to corn previously treated with COUNTER 15G, or COUNTER 20CR (in-furrow). Injury may occur when STEADFAST is applied to corn previously treated with soil applied LORSBAN, THIMET, or COUNTER 20CR T-banded. Do not tank mix STEADFAST or with BASAGRAN or LADDOCK or severe crop injury may occur. Do not tank mix STEADFAST with a foliar applied organophosphate insecticide, such as LORSBAN, MALATHION, PARATHION, etc., as severe crop injury may occur. Certain corn hybrids are sensitive to ALS-inhibitor herbicides (MOA=2), consult your local seed dealer for more information. **Rainfast interval = 4 hours.**

Steadfast Q 37.7 WDG	1.5 oz			30 days	4 hours
(nicosulfuron		0.023 lb	2		
+		+			
rimsulfuron)		0.012 lb	2		

Comments: Apply STEADFAST Q over-the-top corn up to 20" tall or 6 collars (V6), whichever is more restrictive. Add COC at 1 gal per 100 gallons or MSO at 0.5 gal per 100 gallons or NIS at 1 qt per 100 gallons plus a nitrogen fertilizer solution at 2 qt/A (28 to 32% N) or spray grade AMS at 4lb/A. Do not apply to corn previously treated with COUNTER 15G, or COUNTER 20CR (in-furrow). Injury may occur when STEADFAST Q is applied to corn previously treated with soil applied LORSBAN, THIMET, or COUNTER 20CR. Do not tank mix STEADFAST Q with BASAGRAN or LADDOCK or severe crop injury may occur. Do not tank mix STEADFAST or STEADFAST Q with a foliar applied organophosphate insecticide, such as LORSBAN, MALATHION, PARATHION, etc., as severe crop injury may occur. Do not tank mix with 2,4-D or severe grass control antagonism may occur. Certain corn hybrids are sensitive to ALS-inhibitor herbicides (MOA=2), consult your local seed dealer for more information. **Rainfast interval = 4 hours.**

Steadfast ATZ 89.3 WDG	14 oz			60 days	12 hours
(nicosulfuron		0.024 lb	2		
+		+			
rimsulfuron		0.011 lb	2		
+		+			
atrazine)		0.75 lb	5		

Comments: Apply STEADFAST ATZ over-the-top corn from emergence up to 12 inches tall or up and exhibiting 6 collars (V6). Add NIS at 1 qt per 100 gal or COC at 1 gal per 100 gal of spray mix plus 2 qt/A of UAN or 2 lb/A of AMS. Do not apply STEADFAST ATZ to corn previously treated with a soil insecticide such as COUNTER 15G, COUNTER 20CR (in-furrow), THIMET, LORSBAN, or COUNTER 20CR (T-banded). Do not tank mix STEADFAST ATZ with any 2,4-D containing products as severe grass control antagonism may occur. Do not tank mix STEADFAST ATZ with BASAGRAN or LADDOCK or severe crop injury may occur. Do not tank mix STEADFAST ATZ with a foliar applied organophosphate insecticide, such as LORSBAN, MALATHION, PARATHION, etc., or severe crop injury may occur. Certain corn hybrids are sensitive to ALS-inhibitor herbicides (MOA=2), consult your local seed dealer for more information. Rainfast interval = 4 hours.

Herbicide	Rate/A	Rate/Acre Broadcast		Preharvest	Restricted
Her bicide	Formulation	Active Ingredient	Action	Interval	Entry Interval
Stinger 3.0SL	0.33-0.67 pt				12 hours
(clopyralid)		0.124-0.25 lb	4		

Comments: Apply STINGER over-the-top corn from emergence up to 24 inches tall to control small broadleaf weed species. Use higher rate for larger weeds. Apply with ground equipment as a broadcast spray in 10 gallons of water or more to ensure uniform and through spray coverage of the weed foliage. STINGER may be tank mixed with HORNET WDG. See label for additional information. Corn inbred lines or breeding stock may be injured by STINGER. Do not apply more than 0.67 pt STINGER per acre per year. Do not allow livestock to graze treated areas or harvest treated corn silage as feed within 40 days after last treatment. **Rainfast interval = 6 hours.**

SureStart II 4.25	1.5-3.0 pt			85 days	12 hours
(acetochlor	1	0.703-1.406 lb	15	J	
+		+			
flumetsulam		0.023-0.046 lb	2		
+		+			
clopyralid)		0.071-0.142 lb	4		

Comments: Apply SURESTART II from planting until corn reaches 11 inches in height. Do not apply SURESTART II postemergence if corn was previously treated with COUNTER (TERBUFOS) or THIMET (PHORATE) as severe crop injury may result. Postemergence applications of SURESTART II to corn previously treated with T-band, band, or infurrow applications of other organophosphate insecticides, such as LORSBAN, AZTEC, or FORTRESS insecticide may cause temporary crop injury. Do not tank mix SURESTART II with foliar postemergence organophospate insecticides as severe crop may result. To avoid crop injury, apply the foliar organophosate insecticide at least 10 days before or 10 days after the application of SURESTART II. Do not apply SURESTART II to sweet corn or popcorn. *Do not plant cotton within 18 months of application*. Do not apply SURESTART II (acetochlor) to the following soils within 50ft of any well where depth to ground water is 30 feet or less: sands with less than 3% organic matter; loamy sands with less than 2% organic matter; or sandy loams with less than 1% organic matter. Do not apply more than 3 pt/A of SURESTART II in a single application.

Warrant 3.0ME	1.5-3.0 qt			40 days	12 hours
(acetochlor)		1.13-2.25 lb	15		

Comments: Apply WARRANT over-the-top to corn from seedling emergence until corn reaches 30 inches in height. Drop nozzles are recommended for optimum spray coverage and weed control when corn height is 24 to 30 inches. Weeds emerged at time of application will not be controlled by WARRANT. If weeds are emerged at time of application, tank mix a labeled postemergence corn herbicide with WARRANT. Do not make a postemergence surface application using a sprayable fluid fertilizer as the carrier because severe crop injury may occur. Do not exceed 4 qt per acre per season when making a second application of WARRANT. Do not use WARRANT on sweet corn. Tank mix partners include 2,4-D, ATRAZINE, AIM, AXIOM, BALANCE, DICAMBA, DISTINCT, PYTHON, RESOURCE, GLYPHOSATE, LOROX, CALLISTO, MARKSMAN, PROWL, and RESOLVE.

2,4-D 4S	0.5-1.0 pt			7 days	48 hours
(various)		0.25-0.5 lb	4		

Comments: Apply 2,4-D over-the-top to corn under 8" tall (to top of canopy). If corn is more than 8 inches tall, use drop nozzles to keep spray out of the whorls. Do tank mix with ATRAZINE, oil, or other adjuvants. Do not apply from tasseling to hard dough stage. Corn treated with 2,4-D may become temporarily brittle. Wind or cultivation may cause stem breakage during that time period. Make no more than one application per crop cycle. Do not apply more than 1.0 pt/A per application. Controls *glyphosate- and ALS-resistant Palmer amaranth*. Do not apply under conditions which favor drift onto nearby, sensitive crops. **Rainfast interval not indicated on label (suggest 1 hour).**

Postemergence Directed Herbicides for Weed Management in Field Corn

Herbicide	Rate/A	Acre Broadcast	Mode of	Preharvest	Restricted
nerbicide	Formulation	Active Ingredient	Action	Interval	Entry Interval
2,4-D 4S	0.5-1.0 pt			7 days	48 hours
amine or low volatile ester		0.25-0.5 lb	4		

Comments: Apply 2,4-D as a postemergence directed spray from 8 inches tall up to tasseling using drop nozzles to minimize contact with corn plant. If corn plants are growing rapidly, reduce 2,4-D rate to 0.5 pt to minimize crop injury potential.

Aim 2EC	0.5-2.0 fl oz			**	12 hours
(carfentrazone)		0.008-0.031 lb	14		

Aim 1.9EW

Comments: Apply AIM as a postemergence directed spray from V8 to V14 growth stage. Add a COC at 1-2 gal per 100 gals, NIS at 1 qt per 100 gals, or MSO at 1-2 gal per 100 gals of spray mixture. Avoid directing the spray in the whorl of the plant. **Consult AIM product label regarding specific recommendations for preharvest intervals.

Evik 80WDG	0.75-2.0 lb			30 days	12 hours
(ametryn)		0.6-1.6 lb	5		

Comments: Apply EVIK as a postemergence directed spray after the smallest corn is at least 12 inches tall (measured from the highest leaf surface on free-standing plants). Apply in a minimum of 20 gallons of water per acre. Coverage is important for weed control performance. Add NIS at a rate of 2 qt per 100 gals of spray mixture. Do not spray over top of corn or injury will occur. Do not make more than one application per year. Do not apply within 3 weeks of tasseling.

Gramoxone SL 2E (paraquat)	1.0-2.0 pt	0.25-0.5 lb	22	7 days	12 hours
Parazone 3 S	0.7-1.3 pt	0.26-0.49 lb			

Comments: Apply PARAQUAT as a postemergence directed spray when corn is at least 10 inches tall. A hooded or shielded sprayer is recommended to minimize spray contact with corn foliage. Apply in a minimum of 10 gallons of water per acre. Coverage is important for weed control performance. Weeds 6 inches or taller may not be controlled. Add NIS at a rate of 1 qt per 100 gals of spray mixture. If using drop nozzles, arrange nozzles to spray no higher than lower 3 inches of the corn stalks. Corn plants shorter than 10 inches may be injured and not recover. For corn greater than 20 inches in height, arrange nozzles to spray no higher than the lower 1/3 of the corn stalks. Corn foliage sprayed will be injured but crop will recover and develop normally. Do not apply more than 3 applications of PARAQUAT post-directed per year.

Linex 4L	1.25-3.0 pt			57 days	24 hours
(linuron)	•	0.63-1.5 lb	7		
Lorox 50DF	1.25-3.0 lb	0.63-1.5 lb			

Comments: Apply LINEX or LOROX as a postemergence directed spray when corn is at least 15 inches tall. Apply when there is sufficient height differential between weeds and the crop so that the directed spray thoroughly covers all weed foliage without contact of upper leaves or whorl of the corn by spray or drift. Add NIS at a rate of 2 qt per 100 gals of spray mixture. Spray to cover weeds no more than 3 to 4 inches tall. Use lower rate when weeds are no taller than 2 inches and higher rate for weeds up to 4 inches tall. Non-pressure nitrogen solution may be substituted for all or part of the water carrier.

Harvest Aids for Field Corn

Herbicide	Rate/A	cre Broadcast	Mode of	Preharvest	Restricted
nerbiciue	Formulation	Active Ingredient	Action	Interval	Entry Interval
2,4-D 4S amine or low volatile ester	1.0-3.0 pt	0. 5-1.5 lb	4	7 days	48 hours

Comments: Apply 2,4-D broadcast after the hard dough or dent growth stage to control weeds that interfere with harvest. Make no more than one application per crop cycle. Do not apply more than 3 pints per acre per application.

Aim 2EC	1.0-2.0 fl oz			7 days	12 hours
(carfentrazone)		0.008-0.031 lb	14		

Aim 1.9EW

Comments: Apply AIM after physiological maturity (less than 35% moisture and the black layer has formed). Desiccates annual morningglory and other weedy harvest impediments. Add a COC at 1-2 gal/100 gals, NIS at 1 qt/100 gals, or MSO at 1-2 gal/100 gals to the spray mix. Apply in spray volumes with a minimum of 10 gal/A

Glyphosate acid equivalent (ae)			9	7 days	12 hours
3 lb ae/gal	32 oz	0.75 lb ae			
4 lb ae/gal	24 oz				
4.17 lb ae/gal	23 oz				
4.5 lb ae/gal	22 oz				

Comments: Apply GLYPHOSATE after physiological maturity (less than 35% moisture and the black layer has formed). Consult GLYPHOSATE product label for recommendations on adjuvants and other additives. Not recommended for corn grown for seed.

Parazone 3 S	0.8-1.3 pt			7 days	12 hours
(paraquat)	_	0.3-0.49 lb	22		

Firestorm 3 S

Comments: Apply PARAQUAT 3S in a minimum of 20 gallons of spray per acre by ground or 5 gallons of spray per acre by air after corn is mature. A black layer at the base of each kernel indicates maturity. Add a NIS at 1 qt/100 gal of spray solution. Use the higher rate to desiccate mature broadleaf weeds and grasses. Drought stressed plants can be difficult to kill and desiccation may not be complete. Make only 1 preharvest application of PARAQUAT 3S per year.

CORN INSECT CONTROL

Francis P. F. Reay-Jones, Extension Entomologist

Grain yield reductions and losses in grain quality due to insect pests are a constant problem in the Southeast. Control options include cultural practices to prevent or avoid injury, transgenic Bt corn, at-planting insecticides (including seed treatments), and foliar insecticides. Insect pressure varies greatly from field to field. Decisions concerning pest management options should therefore be made in careful consideration of the history of insect problems in each field where corn is to be planted.

Major insect pests of corn in South Carolina.

Insect	Description of feeding habit	Methods of control
Wireworms	Feed on planted kernels resulting in poor germination and stunted seedlings	Insecticide, tillage, control of winter weeds
Cutworms	Girdling of stalk at soil surface	Avoid planting corn on sod or weedy land, selected Bt hybrids, insecticides
Sugarcane beetles	Burrow into stalk above base of roots	Plant early and do not plant corn after sod
Billbugs	Chew into stalk and cause bud leaves to wilt and die	Crop rotation, weed removal in and around corn field, insecticides
Corn earworms	Feed on leaves in whorl and on ear tissue near ear tip	Insecticides, selected Bt hybrids, plant early
Fall armyworms	May feed on all above ground parts of corn plant	Bt hybrid, insecticides, plant and harvest early, control grassy weeds
Lesser cornstalk borers	Tunnel into corn seedling	Crop rotation and early planting, selected Bt hybrids, insecticides

Several types of Bt corn are available, each characterized by an 'event' (i.e. a successful insertion of the genetic package into a plant) and cry proteins. In a nutshell, there are Bt traits for above-ground pests and Bt traits for rootworms. Please refer to table below for efficacy of available products.

Bt traits for above-ground pests.

- Herculex I (event TC1507; protein Cry1F).
- Optimum Intrasect (events TC1507 and MON810; proteins Cry1F and Cry1Ab).
- Optimum Leptra (events TC1507, MON810, and MIR162; proteins Cry1F, Cry1Ab and Vip3Aa20).
- YieldGard CB (event MON810; protein Cry1Ab).
- Genuity VT Double Pro (event MON89034; proteins Cry1A.105 and Cry2Ab2).
- Agrisure Artesian 3010A (event Bt11; protein Cry1Ab).
- Agrisure GT/CB/LL (event Bt11; protein Cry1Ab).
- Agrisure Viptera 3110 (events MIR162 and Bt11; proteins Vip3Aa20 and Cry1Ab).
- Agrisure Viptera 3220 (events MIR162 and TC1507; proteins Vip3Aa20, Cry1Ab and Cry1F)
- PowerCore (events MON89034 and TC1507; proteins Cry1A.105, Cry2Ab2, and Cry1F)
- Trecepta (events MON89034 and MIR162; proteins Cry1A.105 and Cry2Ab2)

All products provide excellent control of stalk borers (European corn borer, southern cornstalk borer). The activity in seedling and whorl stage is greater in Herculex I, which provides good early season control of cutworms, lesser corn stalk borer, and fall armyworm. YieldGard CB and Agrisure CB/LL have fair activity for corn earworm infestations in corn ears, whereas control with Herculex I is poor. The more recent Genuity VT Double Pro is the first Bt corn to have two genes expressing Bt toxins to control above ground Lepidopteran pests. The major advantage relative to the previously mentioned products is that it provides good to very good control of corn earworm and very good control of fall armyworm. The new Vip3Aa20 protein that is included in Agrisure Viptera hybrids, Optimum Leptra and in Trecepta hybrids will also provide excellent control of corn earworm and fall armyworm. These hybrids may be particularly useful in late planted and no-till corn.

Bt traits for rootworms.

- Herculex RW (event DAS59122-7, protein Cry34/35Ab1).
- YieldGard Rootworm (event MON863, protein Cry3Bb).
- YieldGard VT Rootworm/RR2 (event MON88017, protein Cry3Bb).
- Agrisure RW (event MIR604, protein mCry3A).

All products provide control of western corn rootworms (but no control of grubs and wireworm). Western corn rootworms are not currently widespread pests in South Carolina, and these products should generally not be needed.

Stacked Bt traits for above-ground pests and rootworms.

- Optimum Intrasect XTRA (events TC1507, MON810, and DAS59122-7, cry proteins Cry1F, Cry1Ab, and Cry34/35Ab1).
- YieldGard VT Triple (events MON810 and MON88017, cry proteins Cry1Ab and Cry3Bb1).
- Agrisure CB/LL/RW (events Bt11 and MIR604, cry proteins Cry1Ab and mCry3A).
- Agrisure 3000 GT, Agrisure Artesian 3011A (events Bt11, and MIR604, cry proteins Cry1Ab and mCry3A).
- Agrisure Viptera 3111 (events MIR162, Bt11 and MIR604, vip protein Vip3A and cry proteins Cry1Ab and mCry3A).
- Genuity VT Triple Pro (events MON89034 and MON88017, cry proteins Cry1A.105, Cry2Ab2 and Cry3Bb1).
- Powercore (events MON89034 and TC1507, cry proteins Cry1A.105, Cry2Ab2, and Cry1F).
- SmartStax or Genuity SmartStax (events MON89034, MON88017, TC1507 and DAS59122, cry proteins Cry1A.105, Cry2Ab2, Cry3Bb, Cry1F, and Cry34/35Ab1).

These products combine the cry proteins (and efficacy) of the above-ground pest and rootworm Bt corn traits.

Refuge requirements for Bt corn for above-ground pests in Cotton Belt (see dealers for complete refuge requirements)

- For YieldGard Corn Borer, Agrisure GT/CB/LL, Agrisure Artesian 3010A, Herculex I: 50% of corn on a farm can be planted as Bt corn.
- Genuity VT Double Pro, Agrisure Viptera 3110, Agrisure Viptera 3220, Optimum Intrasect, Optimum Leptra, PowerCore: 20% of corn on a farm can be planted as Bt corn.
- Blocks can be internal (within Bt field) or external (in separate field within ½ mile of Bt field to maximize random mating; ¼ mile is however preferred.
- In field strips: at least 4 rows wide to reduce effect of larval movement (6 rows preferred)
- Refuge can be sprayed with any insecticide except Bt products

Refuge requirements for Bt corn for rootworms in Cotton Belt (see dealers for complete refuge requirements)

Bt corn for rootworm has specific regulations that differ from stalk borer Bt corn. The major difference for rootworm Bt corn is that refuges must be either adjacent to or within the Bt field, rather than within ¼ mile of the Bt field for stalk borer Bt corn. This is due to the poor flight ability of corn rootworm adults.

Refuge requirements for stacked Bt corn for above-ground pests and rootworms in Cotton Belt (see dealers for complete refuge requirements)

- For YieldGard VT Triple, Agrisure CB/LL/RW, Agrisure GT 3000, Agrisure Artisian 3011A: 50% of corn on a farm can be planted as Bt corn.
- Genuity VT Triple PRO, SmartStax, Genuity SmartStax, Agrisure Viptera 3111, Optimum Intrasect XTRA: 20% of corn on a farm can be planted as Bt corn.

2 options for the refuge:

- Common rootworm/corn borer refuge
- O Discrete rootworm and corn borer refuges
- For common refuge and discrete rootworm refuge: use adjacent field, block perimeter, or in-field strip.
- For discrete corn borer refuge: separate fields can be used in addition to other refuge options.
- For shared refuge and discrete rootworm refuge: refuges must be adjacent to or within field.
- For discrete corn borer refuge: separate refuges must be within 1/2 mile (but 1/4 mile preferred).
- At least 4 rows (for discrete corn borer refuges, at least 6 rows are recommended).
- Refuge can be sprayed with any insecticide except Bt products.

Product Trade Name	Bt Protein(s)			Amout of 1	Amout of Insect Control ¹	ป		Herbi-	Required	Event(s)
(Abbreviation)		Corn Far-	Fall	Corn horers ²	Black	Lesser Corn-	Corn	cde tolera-	refuge in	
		worm	worm (whorl)	(stalk)	(seed- ling)	stalk Borer ³	worm ⁴	nces		
		1		Above-ground	round					
				Agrisure Products	roducts					
Agrisure Artesian 3010A	Cry1Ab	in.	F-G	H	р	9		GTLL	20%	Bt11, GA21
Agrisure GT/CB/LL	Cry1Ab	(H)	F-G	田	Ъ	3		CTLL	20%	Bt11, GA21
Agrisure 3000GT, Agrsiure Artesian 3011A	Cry1Ab, mCry3A	ir.	F-G	ш	Ь	5	F-G	GT LL	20%	Bt11, MIR604, GA21
Agrisure Viptera 3110	Vip3Aa20, Cry1Ab	ш	ш	В	5	5		GTLL	20%	MIR162, Bt11, GA21
Agrisure Viptera 3111	Vip3Aa20, Cry1Ab, mCry3A	ĹП	IEI	ш	5	5	F-G	GTTT	20%	MIR162, Bt11, MIR604, GA21
Agrisure Viptera 3220	Vip3Aa20, Cry1Ab, Cry1F	Э	ы	ы	D/N	VG	10	GTLL	20%	MIR162, Bt11, TC1507, GA21
			Hercule	ex and Optin	Herculex and Optimum Products	S				
Herculex I (HX1) or (HR)	Cry1F	Ь	G-VG7	Ξ	9	9		77	20%	TC1507
Optimum Intrasect (YHR)	Cry1F, Cry1Ab	F-G	ΛC	E	VG	NG		LL RR2	20%	TC1507, MON810
Optimum Intrasect XTRA (YXR)	Cry1F, Cry1Ab, Cry34Ab1/Cry35Ab1	F-G	ÐΛ	ш	δV	5/1	ш	LL RR2	20%	TC1507, MON810, DAS- 59122-7
Optimum Leptra (VYHR)	Cry1F, Cry1Ab, Vip3Aa20	TI.	Įт)	П	ΔV	ĐΛ		LL RR2	20%	TC1507, MON810, MIR162
				VieldGard Products	roducts					
YieldGard Corn Borer (YGCB)	Crv1Ab	(ir.	F-G	ш	д	Ü			20%	MON810
YieldGard VT Triple (VT3)	Cry1Ab, Cry3Bb1	L.	F-G	ш	P	5	DA	RR2	20%	MON810, MON88017
			Genu	ity/SmartS	Genuity/SmartStax Products					
Genuity VT Double PRO (GENVT2P), Genuity Drought Gard VT Double PRO (GENDGVT2P)	Cry1A.105, Cry2Ab2	O.	H	II	<u>a.</u>	δV		RR2	20%	MON89034, NK603
Genuity VT Triple PRO (GENVT3P)	Cry1A.105, Cry2Ab2, Cry3Bb1	5	H	П	þ	5A	ĐΛ	RR2	20%	MON89034, MON88017
PowerCore (Dow)	Cry1A.105, Cry2Ab2, Cry1F	G-VG	ы	ы	5	ΛĞ	j.	LL RR2	20%	MON89034, TC1507, NK603
SmartStax (SSX, Dow) or Genuity SmartStax (GENSS, Monsanto)	Cry1A.105, Cry2Ab2, Cry1F, Cry3Bb1, Cry34Ab1/Cry35Ab1	DA-D	Э	ш	ט	9A	ш	LL RR2	20%	MON89034, TC1507, MON88017, DAS-59122- 7
Trecepta	Gry1A.105, Gry2Ab2,	ш	ы	н	ÐΛ	ĐΛ	.,	RR2	70%	MON89034, MIR162

rootworm larvae (CRW), which occurs in areas such as north Alabama and north Georgia. These traits are not effective against southern corn rootworm. § GT = Glyphosate tolerant; LL= Liberty Link (glufosinate tolerant); RR2= Roundup Ready 2 (glyphosate tolerant) § See product Insect Resistance Management (IRM) documentation from the seed companies for more details. TRESISTANCE to Cry1 F has been reported in some areas of the Southeast. Adapted from D. Buntin and K. Flanders, 2014, Bt Corn Products for the Southeastern United States. Based on input from entomologists attending the annual Southern Field Crops Management Seminar. E – excensit, vo – very good, v – good, r – aur, r – poor, excensiti ustains do not specifically list lesser constalk borer (LCB) as a target pest, 4 Bt rootwom traits target western corn. European corn borer, and sugarcane borer, and others. 3 Lepidopteran Bt traits do not specifically list lesser cornstalk borer (LCB) as a target pest, 4 Bt rootwom traits target western corn.

INSECTICIDES AT PLANTING

INSECT	PESTICIDE AND FORMULATION	RATE	REI	РНІ	PGI	COMMENTS
Armyworm (fall armyworm)	Transgenic Bt corn (see table above for details)	Insecticide in plant	-	-	-	See dealers for refuge requirements for Bt corn.
Billbugs (seed treatment)	Clothianidin PONCHO 1250 or ACCELERON	1.25 mg (ai)/seed	-	-	-	Seed treatment
	Thiamethoxam CRUISER 5FS 1250	1.25 mg (ai)/seed	12	-	-	Seed treatment
Billbugs (at planting insecticide)	Terbufos COUNTER 15G R	6 to 8 oz/ 1000 ft of row	48	60	30	Apply either in 7 inch band or in furrow
	Telfluthrin FORCE 3G R	4 to 5 oz/ 1000 ft of row	0	-	-	Apply as band or T-band.
Chinch bug (seed treatment)	Clothianidin PONCHO 250 or ACCELERON	0.25 mg (ai)/seed	-	-	-	Seed treatment
	PONCHO 1250 or ACCELERON	1.25 mg (ai)/seed	-	-	-	
	Thiamethoxam CRUISER 5FS 250	0.25 mg (ai)/seed	12	-	-	Seed treatment
	CRUISER 5FS 1250	1.25 mg (ai)/seed	12	_	_	
Chinch bug (at planting insecticide)	Terbufos COUNTER 15G R	6 to 8 oz/ 1000 ft of row	48	60	30	Apply either in 7 inch band or in furrow
	Chlorpyrifos LORSBAN 4E R	1-2 pts/acre	24	21	21	Apply as preplant broadcast granules or a preplant broadcast spray
	CHLORPYRIFOS 4E AG R	1-2 pts/acre	24	21	21	in 20 gal spray/ac or more.
	LORSBAN 15G	8 oz/1000 ft of row.	24	21	21	
	Telfluthrin FORCE 3G R	4 to 5 oz/ 1000 ft of row	0	-	-	Apply as band or T-band.
R = Restricted use per (days)	sticide; REI = re-entry in	terval (hrs); PH	II = pre-	harvest in	terval (days)	; PGI = pre-grazing interval

	PESTICIDE	D 4 222		D	Dat	
INSECT	AND FORMULATION	RATE	REI	PHI	PGI	COMMENTS
Corn earworm	Transgenic Bt corn (see table above for details)	Insecticide in plant	-	-	-	See dealers for refuge requirements for Bt corn.
Cutworm	Transgenic Bt corn (see table above for details)	Insecticide in plant	-	-	-	See dealers for refuge requirements for Bt corn.
Cutworm (at planting insecticide)	Bifenthrin CAPTURE 2EC R	0.15-0.30 oz/1000 ft of row	12	30	30	
	CAPTURE 1.15G R	6.4-8 oz/ 1000 ft	12	30	30	
	Chlorpyrifos LORSBAN 4E R	1-2 pts/acre	24	21	21	Apply as preplant broadcast granules or a preplant broadcast spray
	CHLORPYRIFOS 4E AG R	1-2 pts/acre	24	21	21	in 20 gal spray/ac or more.
	LORSBAN 15G		24	21	21	
		8 oz/1000 ft of row				
	Esfenvalerate ASANA XL R	0.45 oz/ 1000 ft of row	12	21	-	Apply in band, T-band, or in furrow.
	Gamma-cyhalothrin PROAXIS R	0.66 oz/ 1000 ft of row	24	21	1 (green) 21 (fodder)	Apply in band, T-band, or in furrow.
	Lambda-cyhalothrin WARRIOR R	0.66 oz/ 1000 ft of row	24	21	1 (green) 21 (fodder)	Apply in band, T-band, or in furrow
	Permethrin PERMETHRIN 3.2EC R	4-8 oz/ac or 0.3-0.6 oz/ 1000 ft of row.	12	30	0 (green) 30 (fodder)	Apply in band, T-band, or in furrow
	POUNCE 25 WP R	6.4-9.6 oz/ac or 0.5-0.75 oz/1000 ft of row	12	30	0 (green) 30 (fodder)	PGI = pre-grazing interval

	PESTICIDE					
INSECT	AND FORMULATION	RATE	REI	PHI	PGI	COMMENTS
Cutworm (at planting insecticide) (cont.)	Permethrin POUNCE 1.5G R	8 oz/1000 ft of row	12	30	0 (green) 30 (fodder)	Apply in band, T-band, or in furrow
	Terbufos COUNTER 15G R	6 to 8 oz/ 1000 ft of row	48	60	30	Apply either in 7 inch band or in furrow. Suppression only.
	Zeta-cypermethrin MUSTANG MAX R	0.16 oz /1000 ft of row	12	30	60	
European corn borer	Transgenic Bt corn (see table above for details)	Insecticide in plant	-	-	-	See dealers for refuge requirements for Bt corn.
Lesser corn stalk borer	Transgenic Bt corn (see table above for details)	Insecticide in plant	-	-	-	See dealers for refuge requirements for Bt corn. Herculex I, Herculex Xtra, and Genuity Smartstax provide good-excellent control; other Bt products will provide poor-good control.
Lesser corn stalk borer (at planting insecticide)	Chlorpyrifos LORSBAN 4E R	2 pts/acre	24	21	21	Apply as preplant broadcast granules or a preplant broadcast spray
,	CHLORPYRIFOS 4E AG R	2 pts/acre	24	21	21	in 20 gal spray/ac or more.
	LORSBAN 15G	8 oz/1000 ft of row	24	21	21	
	Gamma-cyhalothrin PROAXIS R	0.66 oz/ 1000 ft of row	24	21	1 (green) 21 (fodder)	Apply in 5-7 inch T-band, or in furrow. Use a minimum of 3 gal/ac.
	Lambda-cyhalothrin WARRIOR R	0.66 oz/ 1000 ft of row	24	21	1 (green) 21 (fodder)	Apply in 5-7 inch T-band, or in furrow. Use a minimum of 3 gal/ac.
	Terbufos COUNTER 15G R	6 to 8 oz/ 1000 ft of row	48	60	30	Apply either in 7 inch band or in furrow. Supression only.

(days)

	PESTICIDE					
INSECT	AND	RATE	REI	PHI	PGI	COMMENTS
	FORMULATION					
Lesser corn stalk	Telfluthrin	4 to 5 oz/	0	-	-	Apply as band or T-band.
borer (at planting	FORCE 3G R	1000 ft of				
insecticide) (cont.) Wireworm (seed	Clothianidin	row				Seed treatment
treatment)	PONCHO 250 or	0.25 mg	_		_	Seed treatment
treatment	ACCELERON	(ai)/seed	-	-	-	
	NCCLELICOT	(ar)/seeu	_	_	_	
	PONCHO 1250 or	1.25 mg				
	ACCELERON	(ai)/seed				
	Thiomethoxam					Seed treatment.
	CRUISER 5FS 250	0.25 mg	12	-	-	
		(ai)/seed				
	CRUISER 5FS 1250	1.25 mg	12	-	-	
		(ai)/seed				
Wireworm (at	Bifenthrin	0.15-0.30	12	30	30	Apply in 5-7 inch T-band.
planting	CAPTURE 2EC R	oz/ 1000 ft				Or in furrow.
insecticide)		of row				
	Bifenthrin	6.4-8 oz/	12	30	30	Apply in 5-7 inch T-band.
	CAPTURE 1.15G	1000 ft of				
	R	row				Apply in furrow.
		3.2-8 oz/				
	CAPTURE 1.15G R	1000 ft of				
	GH TOKE 1.13G K	row				
	Chlorpyrifos	8 oz/ 1000	24	21	21	Apply in T-band or in
	LORSBAN 15G	ft of row				furrow.
	Gamma-cyhalothrin	0.66 oz/	24	21	1	Apply in 5-7 inch T-band,
	PROAXIS R	1000 ft of			(green)	or in furrow. Use a
		row			21	minimum of 3 gal/ac.
					(fodder)	Suppression only.
	Lambda-cyhalothrin	0.66 oz/	24	21	1	Apply in 5-7 inch T-band,
	WARRIOR R	1000 ft of			(green)	or in furrow. Use a
		row			21	minimum of 3 gal/ac.
					(fodder)	
	Permethrin					Apply in furrow, band or
	PERMETHRIN 3.2EC	0.3 oz/	12	30	0	T-band using at least a 4
	R	1000 ft of			(green)	inch band.
		row			30 (fodder)	
	Permethrin	8 oz/ 1000	12	30	0	
	POUNCE 1.5G R	ft of row	12	30	(green)	
	I OUNCL I.JUIN	It OI I OW			30	
					(fodder)	
	Phorate	4.5-6 oz/	48	30	30	Apply either in 7 inch
	THIMET 20G	1000 ft of				band.
		row				
R = Restricted use ne	sticide: REI = re-entry in:		II – nro-	harvoet ir	ntarval (dave)	PGI = pre-grazing interval

INCECT	PESTICIDE	DATE	DEL	DIII	DCI	COMMENTE
INSECT	AND FORMULATION	RATE	REI	PHI	PGI	COMMENTS
Wireworm (at planting insecticide) (cont.)	Terbufos COUNTER 15G R	6 to 8 oz/1000 ft of row	48	60	30	Apply either in 7 inch band or in furrow
	Telfluthrin FORCE 3G R	4 to 5 oz/ 1000 ft of row	0	-	-	Apply as band or T-band.
Seed corn maggot (seed treatment)	Clothianidin PONCHO 250 or ACCELERON	0.25 mg (ai)/seed	-	-	-	Seed treatment
	PONCHO 1250 or ACCELERON	1.25 mg (ai)/seed	-	-	-	
	Thiamethoxam CRUISER 5FS 250	0.25 mg (ai)/seed	12	-	-	Seed treatment.
	CRUISER 5FS 1250	1.25 mg (ai)/seed	12	-	-	
Seed corn maggot (at planting insecticide)	Bifenthrin CAPTURE 2EC R	0.15-0.30 oz/ 1000 ft of row	12	30	30	Apply in 5-7 inch T-band. Or in furrow.
insecticiae	CAPTURE 1.15G R	6.4-8 oz/ 1000 ft of row	12	30	30	Apply in 5-7 inch T-band. Apply in furrow.
		3.2-8 oz/ 1000 ft of row				
	Chlorpyrifos LORSBAN 15G	8 oz/ 1000 ft of row	24	21	21	Apply in T-band or in furrow.
	Gamma-cyhalothrin PROAXIS R	0.66 oz/ 1000 ft of row	24	21	1 (green) 21 (fodder)	Apply in 5-7 inch T-band, or in furrow. Use a minimum of 3 gal/ac.
	Lambda-cyhalothrin WARRIOR R	0.66 oz/ 1000 ft of row	24	21	1 (green) 21 (fodder)	Apply in 5-7 inch T-band, or in furrow. Use a minimum of 3 gal/ac.
	Permethrin PERMETHRIN 3.2EC R	0.3 oz/ 1000 ft of row 0.3 oz/ 1000	12	30	(green) 30 (fodder)	Apply in furrow, band or T-band using at least a 4 inch band.
	POUNCE 3.2EC R	ft of row	12	30	0 (green) 30 (fodder)	
R = Restricted use pes	ticide; REI = re-entry inte	erval (hrs): PHI =	pre-ha	rvest int		; PGI = pre-grazing interval

	PESTICIDE					
INSECT	AND FORMULATION	RATE	REI	PHI	PGI	COMMENTS
Seed corn maggot (at planting insecticide) (cont.)	Permethrin PERMETHRIN 3.2EC R	0.3 oz/ 1000 ft of row	12	30	0 (green) 30	Apply in furrow, band or T-band using at least a 4 inch band.
	POUNCE 3.2EC R	0.3 oz/ 1000 ft of row	12	30	(fodder) 0 (green) 30 (fodder)	
	Permethrin POUNCE 1.5G R	8 oz/ 1000 ft of row	12	30	0 (green) 30 (fodder)	
	Phorate THIMET 20G	4.5-6 oz/ 1000 ft of row	48	30	30	Apply either in 7 inch band.
	Terbufos COUNTER 15G R	6 to 8 oz/ 1000 ft of row	48	60	30	Apply either in 7 inch band or in furrow
	Telfluthrin FORCE 3G R	4 to 5 oz/ 1000 ft of row	0	-	-	Apply as band or T-band.
	Telfluthrin FORCE 3G R	4 to 5 oz/ 1000 ft of row	0	-	-	Apply as band or T-band.
Southern corn rootworm larvae (seed treatment)	Clothianidin PONCHO 250 or ACCELERON	0.25 mg (ai)/seed	-	-	-	Seed treatment
	PONCHO 1250 or ACCELERON	1.25 mg (ai)/seed	-	-	-	
	Thiamethoxam CRUISER 5FS 250	0.25 mg (ai)/seed	12	-	-	Seed treatment.
	CRUISER 5FS 1250	1.25 mg (ai)/seed	12	-	-	
Southern corn rootworm larvae (at planting insecticide)	Bifenthrin CAPTURE 2EC R	0.30 oz/ 1000 ft of row	12	30	30	Apply in 5-7 inch T-band. Or in furrow.
	Bifenthrin CAPTURE 1.15G R	6.4-8 oz/ 1000 ft of row	12	30	30	Apply in 5-7 inch T-band.
		3.2-8 oz/ 1000 ft of row				Apply in furrow.
	Chlorpyrifos LORSBAN 15G	8 oz/ 1000 ft of row	24	21	21	Apply in T-band or in furrow.
R = Restricted use pes	ticide; REI = re-entry inte	erval (hrs); PHI =	pre-ha	rvest int	terval (days)	; PGI = pre-grazing interval

INSECT	PESTICIDE AND FORMULATION	RATE	REI	PHI	PGI	COMMENTS
Southern corn rootworm larvae (at planting insecticide) (cont.)	Gamma-cyhalothrin PROAXIS R	0.66 oz/ 1000 ft of row	24	21	1 (green) 21 (fodder)	Apply in 5-7 inch T-band, or in furrow. Use a minimum of 3 gal/ac.
	Lambda-cyhalothrin WARRIOR R	0.66 oz/ 1000 ft of row	24	21	1 (green) 21 (fodder)	Apply in 5-7 inch T-band, or in furrow. Use a minimum of 3 gal/ac.
	Phorate THIMET 20G	4.5-6 oz/ 1000 ft of row	48	30	30	Apply either in 7 inch band.
	Phorate THIMET 20G	4.5-6 oz/ 1000 ft of row	48	30	30	Apply either in 7 inch band.
	Terbufos COUNTER 15G R	6 to 8 oz/ 1000 ft of row	48	60	30	Apply either in 7 inch band or in furrow
	Telfluthrin FORCE 3G R	4 to 5 oz/ 1000 ft of row	0	-	-	Apply as band or T-band.

POST EMERGENCE INSECTICIDES

INSECT	PESTICIDE AND FORMULATION	RATE	REI	PHI	PGI	COMMENTS
Armyworms	Beta-cyfluthrin BAYTHROID XL R	1.6-2.8 oz /ac	12	21	0 (green) 21 (fodder)	
	Bifenthrin CAPTURE 2EC R	2.1-6.4 oz /ac	12	30	30	Apply broadcast in at least 10 gal/ac of water
	CAPTURE 1.15G R	3.5-8.7 oz /ac	12	30	30	by ground. Apply broadcast when insects first appear.
	Carbaryl SEVIN 80S, 80WSP	1.25-2.5 lb/ ac	12	14 (silage) 48 (ears)	14 (green) 48 (fodder)	
	4F, XLR Plus	1-2 qts/ac	12	14 (silage) 48 (ears)	14 (green) 48 (fodder)	
	Chlorpyrifos LORSBAN 4E R	1-2 pts /acre	24	21	21	
	CHLORPYRIFOS 4E AG R	1-2 pts /acre	24	21	21	
	Chlorantraniliprole PREVATHON	14-20 oz /ac	4	14	-	
	Deltamethrin DELTA GOLD 1.5EC R	1.5-1.9 oz /ac	12	21	12 (green) 21 (fodder)	For ground application, use at least 5 gal/ac of water.
	Esfenvalerate ASANA XL R	5.8-9.6 oz/ ac	12	21	-	
	Gamma-cyhalothrin PROAXIS R	2.56-3.84 oz /ac	24	21	1 (green) 21 (fodder)	For control of 1 st and 2 nd instars only.
	Lambda-cyhalothrin WARRIOR R	2.56-3.84 oz /ac	24	21	1 (green) 21 (fodder)	Use higher rates for large larvae.
	Methomyl LANNATE LV R	0.75-1.5 pts/ac	48	21 (ears)	3 (green) 21	
	LANNATE SP R	0.25-0.5 lbs/ac	48	21 (ears)	(fodder) 3 (green) 21 (fodder)	

INSECT	PESTICIDE AND FORMULATION	RATE	REI	PHI	PGI	COMMENTS
Armyworms (cont.)	Methoxyfenozide INTREPID 2F	4-16 oz/ac	4	21	21	Use only for true armyworm. Apply at first sign of egg hatch.
	Permethrin PERMETHRIN 3.2EC R POUNCE 25 WG R	4-6 oz/ac	12	30	0 (green) 30 (fodder)	Apply at first sign of egg hatch.
	1 001102 20 11 011	6.4-9.6 oz/ac	12	30	0 (green) 30 (fodder)	
	Permethrin POUNCE 1.5G R	6.7-13.3 oz /ac	12	30	0 (green) 30 (fodder)	Apply at first sign of egg hatch.
	Spinosad BLACKHAWK	1.1-3.3	4	28	1 (grain) 3 (fodder)	Apply at peak egg hatch of each generation.
	Zeta-cypermethrin MUSTANG MAX R	3.2-4.0 oz /ac	12	30	60	
Chinch bug	Bifenthrin CAPTURE 2EC R	2.1-6.4 oz /ac	12	30	30	Apply broadcast in at least 10 gal/ac of water by ground.
	Carbaryl SEVIN 80S, 80WSP	1.25-2.5 lb /ac	12	14 (silage) 48 (ears)	14 (green) 48 (fodder)	Use ground equipment to apply at least 20 gal/ac of water and direct spray towards stalk
	4F, XLR Plus	1-2 qts/ac	12	(silage) 48 (ears)	14 (green) 48 (fodder)	
	Chlorpyrifos LORSBAN 4E R	1-2 pts /acre	24	21	21	
	CHI ODDVDIEGO 4E 4C D	1-2 pts /acre	24	21	21	
	CHLORPYRIFOS 4E AG R Beta-cyfluthrin BAYTHROID XL R	1.6-2.8 oz /ac	12	21 21	21 0 (green) 21 (fodder)	
D = Doctricted use	nesticide: RFI = re-entry interv	al (hra). DUI = nr	o harro	t interval (d	DCI – pw	a graging intornal

INSECT	PESTICIDE AND FORMULATION	RATE	REI	PHI	PGI	COMMENTS
Chinch bug (cont.)	Deltamethrin DELTA GOLD 1.5EC R	1.5-1.9 oz /ac	12	21	0 (green) 12 (fodder)	For ground application, use at least 5 gal/ac of water.
	Esfenvalerate ASANA XL R	5.8-9.6 oz /ac	12	21	-	Spray needs to be directed towards base of plant.
	Gamma-cyhalothrin PROAXIS R	3.84 oz/ac	24	21	1 (green) 21 (fodder)	
	Lambda-cyhalothrin WARRIOR R	3.84 oz/ac	24	21	1 (green) 21 (fodder)	
	Zeta-cypermethrin MUSTANG MAX R	3.2-4.0 oz /ac	12	30	60	
Corn earworm	Beta-cyfluthrin BAYTHROID XL R	1.6-2.8 oz/ac	12	21	0 (green) 21 (fodder)	
	Bifenthrin CAPTURE 2EC R	2.1-6.4 oz /ac	12	30	30	Apply broadcast in at least 10 gal/ac of water by ground.
	Carbaryl SEVIN 80S, 80WSP	1.25-2.5 lb /ac	12	14 (silage) 48 (ears)	14 (green) 48 (fodder)	
	4F, XLR Plus	1-2 qts/ac	12	(silage) 48 (ears)	14 (green) 48 (fodder)	
	Chlorpyrifos LORSBAN 4E R	1.5-2 pts /acre	24	21	21	
	CHLORPYRIFOS 4E AG R	1.5-2 pts /ac	24	21	21	
	Chlorantraniliprole PREVATHON	14-20 oz /ac	4	14		
	Deltamethrin DELTA GOLD 1.5EC R	1.5-1.9 oz/ac	12	21	12 (green) 21 (fodder)	For ground application, use at least 5 gal/ac of water.
	Esfenvalerate ASANA XL R	5.8-9.6 oz /ac	12	21	-	Spray needs to be directed towards base of plant.
	Gamma-cyhalothrin PROAXIS R	1.92-3.2 oz /ac	24	21	1 (green) 21 (fodder)	Use before larvae enter stalk or ear.
	Lambda-cyhalothrin WARRIOR R pesticide; REI = re-entry interv	1.92-3.2 oz /ac	24	21	1 (green) 21 (fodder)	Use before larvae enter stalk or ear.

(days)

INSECT	PESTICIDE AND	RATE	REI	PHI	PGI	COMMENTS
	FORMULATION					
Corn earworm (cont.)	Methomyl LANNATE LV R	0.75-1.5 pts /ac	48	21 (ears)	3 (green) 21 (fodder)	
	LANNATE SP R	0.25-0.5 lbs /ac	48	21 (ears)	3 (green) 21 (fodder)	
*//	Permethrin PERMETHRIN 3.2EC R	4-6 oz/ac	12	30	0 (green) 30 (fodder)	Apply just before silking.
	POUNCE 25 WG R	6.4-9.6 oz/ac	12	30	0 (green) 30 (fodder)	
	Spinosad BLACKHAWK	2.2-3.3	4	28	1 (grain) 3 (fodder)	Apply at peak egg hatch of each generation.
	Zeta-cypermethrin MUSTANG MAX R	1.76-4.0 oz /ac	12	30	60	
Cutworm	Beta-cyfluthrin BAYTHROID XL R	0.8-1.6 oz /ac	12	21	0 (green) 21 (fodder)	
	Bifenthrin CAPTURE 2EC R	2.1-6.4 oz /ac	12	30	30	Apply broadcast in at least 10 gal/ac of water by ground.
	Carbaryl SEVIN 80S, 80WSP	2.5 lb/ac	12	14 (silage) 48 (ears)	14 (green) 48 (fodder)	Apply in 12-inch band over the row using sufficient volume of water to
	4F, XLR Plus	2 qts/ac	12	(silage) 48 (ears)	14 (green) 48 (fodder)	obtain thorough coverage. For broadcast, use at least 20 gal/ac of water by ground
	Deltamethrin DELTA GOLD 1.5EC R	1-1.5 oz/ac	12	21	12 (green) 21 (fodder)	For ground application, use at least 5 gal/ac of water.
D = Doctricted use n	esticide: REI = re-entry interv	al (hre), DUI – na	o harvo	at interval (de	ova). DCI = pro	grazing interval

INSECT	PESTICIDE AND FORMULATION	RATE	REI	PHI	PGI	COMMENTS
Cutworm	Esfenvalerate	5.8-9.6 oz	12	21	-	
(cont.)	ASANA XL R	/ac				
	Gamma-cyhalothrin PROAXIS R	1.92-3.20 oz/ac	24	21	1 (green) 21 (fodder)	
	Lambda-cyhalothrin WARRIOR R	1.92-3.20 oz/ac	24	21	1 (green) 21 (fodder)	
	Methomyl LANNATE LV R	1.5 pts/ac	48	21 (ears)	3 (green) 21 (fodder)	
	LANNATE SP R	0.5 lbs/ac	48	21 (ears)	3 (green) 21 (fodder)	
	Permethrin PERMETHRIN 3.2EC R	4-6 oz/ac	12	30	0 (green) 30 (fodder)	
	POUNCE 25 WG R	6.4-9.6 oz/ac	12	30	0 (green) 30 (fodder)	
	Permethrin POUNCE 1.5G R	6.7-13.3 oz/ac	12	30	0 (green) 30 (fodder)	
	Zeta-cypermethrin MUSTANG MAX R	1.28-2.8 oz /ac	12	30	60	
European corn borer	Bifenthrin CAPTURE 2EC R	2.1-6.4 oz /ac	12	30	30	Apply broadcast in at least 10 gal/ac of water
	CAPTURE 1.15G R	3.5-8.7 oz /ac	12	30	30	by ground. Apply broadcast at or just before egg hatch.
	Carbaryl SEVIN 80S, 80WSP	1.875-2.5 lb/ac	12	14 (silage) 48 (ears)	14 (green) 48 (fodder)	Use ground equipment to apply at least 15 gal/acre of water and direct spray towards stalk.
	4F, XLR Plus pesticide; REI = re-entry interv	1.5-2 qts /ac	12	(silage) 48 (ears)	14 (green) 48 (fodder)	

	PESTICIDE					
INSECT	AND	RATE	REI	PHI	PGI	COMMENTS
	FORMULATION					
European corn	Chlorpyrifos					
borer	LORSBAN 4E R	1-2 pts/ac	24	21	21	
(cont.)	CHI ODDVDIEGO AE AC	1 2 mts/ss	24	21	21	
	CHLORPYRIFOS 4E AG R	1-2 pts/ac	24	21	21	
	IX.					
	LORSBAN 15G	3.5-8 oz/	24	21	21	
	1 st generation	1000 ft of				
		row				
	2 nd generation	6-8 oz/ 1000	24	21	21	
	2 generation	ft of row	27	21	21	
	Chlorantraniliprole	14-20 oz /ac	4	14		
	PREVATHON					
	Beta-cyfluthrin	1.6-2.8 oz	12	21	0 (green)	Application must
	BAYTHROID XL R	/ac			21	be made before
					(fodder)	larvae enter
	Deltamethrin	1.5-1.9 oz	12	21	12	plant. For ground
	DELTA GOLD 1.5EC R	/ac	12	21	(green)	application, use
		,			21	at least 5 gal/ac
					(fodder)	of water.
	Esfenvalerate	7.8-9.6 oz	12	21	-	Spray when eggs
	ASANA XL R	/ac				are in blackhead
						stage or before larvae enter
						whorl.
	Gamma-cyhalothrin	2.56-3.84 oz	24	21	1 (green)	Use before larvae
	PROAXIS R	/ac			21	enter stalk or ear.
					(fodder)	
	Lambda-cyhalothrin	2.56-3.84 oz	24	21	1 (green)	Use before larvae
	WARRIOR R	/ac			21 (fodder)	enter stalk or ear.
	Methomyl				(Touder)	
	LANNATE LV R	0.75-1.5	48	21 (ears)	3 (green)	
		pts/ac			21 (foddor)	
	LANNATE SP R	0.25-0.5	48	21 (ears)	(fodder) 3 (green)	
		lbs/ac		(32)	21	
D = Dootricted	 pesticide; REI = re-entry interva	 	o harris	at interval (3	(fodder)	a grazing interval

INSECT	PESTICIDE AND	RATE	REI	PHI	PGI	COMMENTS
	FORMULATION					
European corn borer (cont.)	Methoxyfenozide INTREPID 2F	4-16 oz/ac	4	21	21	Apply at first sign of egg hatch. Direct application at whorl for early season (1st generation). Apply as broadcast over row mid and late season.
	Permethrin					
	PERMETHRIN 3.2EC R	4-6 oz/ac	12	30	0 (green) 30 (fodder)	
	POUNCE 25 WG R	6406	12	20	0 ()	
		6.4-9.6 oz/ac	12	30	0 (green) 30 (fodder)	
	Permethrin	6.7-13.3 oz	12	30	0 (green)	
	POUNCE 1.5G R	/ac			30 (fodder)	
	Spinosad BLACKHAWK	1.1-3.3	4	28	7	Apply at peak egg hatch of each generation.
	Zeta-cypermethrin MUSTANG MAX R	2.72-4.0 oz /ac	12	30	60	
Flea beetle	Bifenthrin CAPTURE 2EC R	2.1-6.4 oz /ac	12	30	30	Apply broadcast in at least 10 gal/ac of water by ground
	Carbaryl SEVIN 80S, 80WSP	1.25-2.5 lb /ac	12	14 (silage) 48 (ears)	14 (green) 48 (fodder)	
<i>2</i>	4F, XLR Plus	1-2 qts/ac	12	14 (silage) 48 (ears)	14 (green) 48 (fodder)	
	Chlorpyrifos LORSBAN 4E R	1-2 pts /acre	24	21	21	
	CHLORPYRIFOS 4E AG R	1-2 pts /acre	24	21	21	
R = Restricted use r	pesticide; REI = re-entry interv	ı al (hrs); PHI = pr				e-grazing interval

INSECT	PESTICIDE AND FORMULATION	RATE	REI	PHI	PGI	COMMENTS
Flea beetle (cont.)	Beta-cyfluthrin BAYTHROID XL R	0.8-1.6 oz /ac	12	21	0 (green) 21 (fodder)	
	Deltamethrin DELTA GOLD 1.5EC R	1.0-1.5 oz/ac	12	21	12 (green) 21 (fodder)	For ground application, use at least 5 gal/ac of water.
	Esfenvalerate ASANA XL R	5.8-9.6 oz /ac	12	21	-	
	Gamma-cyhalothrin PROAXIS R	2.56-3.84 oz/ac	24	21	1 (green) 21 (fodder)	
	Lambda-cyhalothrin WARRIOR R	2.56-3.84 oz/ac	24	21	1 (green) 21 (fodder)	
	Permethrin PERMETHRIN 3.2EC R	4-6 oz/ac	12	30	0 (green) 30 (fodder)	
	POUNCE 25 WG R	6.4-9.6 oz/ac	12	30	0 (green) 30 (fodder)	
	Zeta-cypermethrin MUSTANG MAX R	2.72-4.0 oz /ac	12	30	60	
Grasshoppers	Bifenthrin CAPTURE 2EC R	2.1-6.4 oz /ac	12	30	30	Apply broadcast in at least 10 gal/ac of water by ground.
17	Chlorpyrifos LORSBAN 4E R	0.5-1 pts /acre	24	21	21	
	CHLORPYRIFOS 4E AG R	0.5-1 pts /acre	24	21	21	
	Beta-cyfluthrin BAYTHROID XL R	2.1-2.8 oz /ac	12	21	0 (green) 21 (fodder)	
	nosticido: PEI - ra-ontry interv					

INSECT	PESTICIDE AND FORMULATION	RATE	REI	PHI	PGI	COMMENTS
Grasshoppers (cont.)	Deltamethrin DELTA GOLD 1.5EC R	1.0-1.5 oz /ac	12	21	12 (green) 21 (fodder)	For ground application, use at least 5 gal/ac of water.
	Esfenvalerate ASANA XL R	5.8-9.6 oz /ac	12	21	-	For 1st and 2nd instar nymph, use 3.9-5.8 oz/ac. Timing and good coverage is critical. Beyond 2nd instar, use 5.8-9.6 oz/ac
	Gamma-cyhalothrin PROAXIS R	2.56-3.84 oz/ac	24	21	1 (green) 21 (fodder)	
	Lambda-cyhalothrin WARRIOR R	2.56-3.84 oz/ac	24	21	1 (green) 21 (fodder)	
	Zeta-cypermethrin MUSTANG MAX R	2.72-4.0 oz /ac	12	30	60	
Lesser cornstalk borer	Chlorpyrifos LORSBAN 4E R	2 pts /acre 2 pts /acre	24	21	21	Apply as broadcast spray in at least 15 gal/ac for ground
	CHLORPYRIFOS 4E AG R	2 pts / dere	24	21	21	equipment.
Notes of	Lambda-cyhalothrin WARRIOR R	2.56-3.84 oz/ac	24	21	1 (green) 21 (fodder)	
Southern corn rootworm beetles	Beta-cyfluthrin BAYTHROID XL R	1.6-2.8 oz /ac	12	21	0 (green) 21 (fodder)	
D. Destrict	Bifenthrin CAPTURE 2EC R Justicide: REI = re-entry interv	2.1-6.4 oz /ac	12	30	30	Apply broadcast.

	PESTICIDE					
INSECT	AND	RATE	REI	PHI	PGI	COMMENTS
_	FORMULATION	'				
Southern corn rootworm beetles (cont.)	Carbaryl SEVIN 80S, 80WSP	1.25-2.5 lb /ac	12	14 (silage) 48 (ears)	14 (green) 48 (fodder)	
A	4F, XLR Plus	1-2 qts/ac	12	14 (silage) 48 (ears)	14 (green) 48 (fodder)	
	Deltamethrin DELTA GOLD 1.5EC R	1.5-1.9 oz /ac	12	21	12 (green) 21 (fodder)	Use at least 5 gal/ac for ground application.
	Esfenvalerate ASANA XL R	5.8-9.6 oz /ac	12	21	-	Apply at first sign of silk feeding.
,	Gamma-cyhalothrin PROAXIS R	2.56-3.84 oz/ac	24	21	1 (green) 21 (fodder)	
	Lambda-cyhalothrin WARRIOR R	2.56-3.84 oz/ac	24	21	1 (green) 21 (fodder)	
	Methomyl LANNATE LV R	0.75-1.5 pts/ac	48	21 (ears)	3 (green) 21 (fodder)	
	LANNATE SP R	0.25-0.5 lbs/ac	48	21 (ears)	3 (green) 21 (fodder)	
	Permethrin PERMETHRIN 3.2EC R	4-6 oz/ac	12	30	0 (green) 30 (fodder)	
	POUNCE 25 WG R	6.4-9.6 oz/ac	12	30	0 (green) 30 (fodder)	
	Zeta-cypermethrin MUSTANG MAX R	3.2-4.0 oz /ac	12	30	60	Use at least 10 gal/ac for ground application.
R = Restricted use p	esticide; REI = re-entry interva	al (hrs): $PHI = pr\epsilon$	-harves	t interval (da	vs): PGI = pre-	-grazing interval

INSECT	PESTICIDE AND FORMULATION	RATE	REI	PHI	PGI	COMMENTS
Stink bugs	Beta-cyfluthrin BAYTHROID XL R	1.6-2.8 oz /ac	12	21	0 (green) 21 (fodder)	
That I	Bifenthrin CAPTURE 2EC R	2.1-6.4 oz /ac	12	30	30	Apply broadcast.
	Deltamethrin DELTA GOLD 1.5EC R	1.5-1.9 oz /ac	12	21	12 (green) 21 (fodder)	Use at least 5 gal/ac for ground application.
	Gamma-cyhalothrin PROAXIS R	2.56-3.84 oz/ac	24	21	1 (green) 21 (fodder)	
	Lambda-cyhalothrin WARRIOR R	2.56-3.84 oz/ac	24	21	1 (green) 21 (fodder)	
	Zeta-cypermethrin MUSTANG MAX R	2.72-4.0 oz /ac	12	30	60	Use at least 10 gal/ac for ground application.
	PRE-MIXED	or CO-PACKAG	ED INSE	CTICIDES		
	RAND NAME	RATE	REI	PHI	PGI	COMMENTS
COBALT (chlorpyrifos, gamma-cyhalothrin)		7-42 oz/ac	24	32	1 (green) 21 (fodder)	
HERO (Bifenthrin, zeta-cypermethrin)		2.6-10.3 oz/ac	12	30	30 (green) 60 (forage)	
BESIEGE (lambda-o chlorantraniliprole		5-10 oz/ac	24	21	1 (green) 21 (fodder)	

R = Restricted use pesticide; REI = re-entry interval (hrs); PHI = pre-harvest interval (days); PGI = pre-grazing interval (days)

WEED CONTROL IN COTTON

Mike Marshall, Extension Weed Specialist

Preplant Burndown Herbicides for Weed Management in Cotton

Herbicide	Rate/A	cre Broadcast	Mode of Action	Preharvest	Restricted
nerbicide	Formulation	Active Ingredient	Mode of Action	Interval	Entry Interval
Aim 2EC	1.0-2.0 fl oz			3 days	12 hours
(carfentrazone)		0.016-0.032 lb	14		

Aim 1.9EW

Comments: Apply any time prior to planting. For best results, apply to weeds that are less than 4 inches tall (less than 3 inch rosettes). Use higher rate for treating larger weeds. Add a COC (1-2 gal per 100 gals spray solution, NIS (1 qt per 100 gals spray solution, or MSO (1-2 gal per 100 gals of spray solution). Add 2,4-D LVE to improve control of cutleaf eveningprimrose and wild radish. Tank mix partners include GLYPHOSATE, LIBERTY, GRAMOXONE, 2,4-D LVE, or CLARITY. **Rainfast interval = 6-8 hours**.

Brake 1.2 SC	16-32 fl oz			None	24 hours
(fluridone)		0.15-0.30 lb	12		

Comments: Apply BRAKE up to 14 days before planting cotton. Very effective on Palmer amaranth (*glyphosate-resistant and ALS-resistant biotypes*). Do not apply more than 32 fl oz per acre per season. A residual herbicide tank mix partner with BRAKE is required if rate is below 21 fl oz/A. Tank mix partners include VALOR and DIURON Do not apply by air or through an irrigation system. Dry weather following application of BRAKE will reduce its effectiveness on Palmer amaranth. Tank mix Brake with glyphosate and 2,4-D for control of existing weeds prior to planting. Follow up BRAKE application with a residual herbicide at planting.

Clarity 4S	8.0 fl oz			7 days	24 hours
(dicamba)		0.25 lb	4		

Comments: Excellent control of most winter annual broadleaf weeds. Following application of CLARITY and at least 1 inch rainfall, a waiting period of at least 21 days is required before cotton planting. In general, CLARITY is less effective than 2,4-D LVE on cutleaf eveningprimrose control. **Rainfast interval = 4 hours.**

Direx 4L	1.5-2.0 pt			7 days	12 hours
(diuron)		0.75-1.0 lb	7		

Comments: Apply in a minimum of 10 GPA of water per acre. Controls winter annual weeds (up to 2" in size) and provides some residual control into the early growing season. Must be applied 15 to 150 days prior to cotton planting. Add a compatibility agent to the spray tank when tank mixing with GLYPHOSATE. Do not apply where soil-applied organophosphate insecticide was used as severe crop injury will occur. Do not apply to sandy or sandy loam soils with organic matter less than 1.0%. **Rainfast interval = heavy rainfall soon after application may wash product off the foliage and a repeat application may be needed to ensure adequate weed control (suggest 1 hour).**

ET 0.208 EC (pyraflufen ethyl)	0.5-2.0 fl oz	0.0008-0.003 lb	14	 12 hours
ET X 0.338 EC	0.3-0.6 fl oz			

Comments: Cotton may be planted any time after ET application. For best result, apply ET to broadleaf weeds less than 4 inches tall or rosettes less than 3 inches in diameter. Do not apply more than 2.0 oz/A for burndown. Add a suitable adjuvant like NIS at 1.0% v/v (1 gal per 100 gal of spray solution) will optimize weed control. Ground application requires minimum of 10 gallons/A. Do not allow livestock to graze in treated areas. **Rainfast interval = 1 hour.**

Preplant Burndown Herbicides for Weed Management in Cotton (cont.)

Hawkisida	Rate/Acre Broadcast		Mode of Astion	Preharvest	Restricted	
Herbicide	Formulation	Active Ingredient	Mode of Action	Interval	Entry Interval	
Flexstar GT 3.5 2.82EC	3.5-5.3 pt	•		70 days	24 hours	
(fomesafen		0.25-0.37 lb	14			
+		+				
glyphosate)		0.99-1.50 lb ae	9			

Comments: Apply FLEXSTAR GT 7-14 days before planting. Very effective on Palmer amaranth (*glyphosate-resistant and ALS-resistant biotypes*) that has not emerged from the soil. Apply only to coarse textured soils (sandy loam, loamy sand, sandy clay loam). Adequate rainfall or irrigation (around 0.25") within 7 days of application is required for activation. Some crinkling or spotting of cotton foliage or stunting may occur, especially if heavy rainfall occurs during or soon after emergence, but plants outgrow these effects and develop normally. Tank mix with COTORAN, DIREX, PROWL, or STAPLE to broaden the spectrum of weed control. **Rainfast interval = heavy rainfall shortly after application may reduce product effectiveness.**

Resistance Management: Make only <u>one</u> application of a group 14 containing herbicide per growing season.

FirstShot 50 SG	0.5-0.8 oz			 12 hours
(thifensulfuron		0.125-0.20 lb	2	
+		+		
tribenuron)		0.125 + 0.20 lb	2	

Comments: Apply 14 days before planting cotton. If applying to light-textured soils, such as sands, loamy sands, and sandy loams, wait an additional 7 days to plant. Add COC at 1 gal per 100 gals or NIS at 2 pt per 100 gal of spray solution plus nitrogen fertilizer (UAN at 2 qt/A or AMS at 2 lb/A). FIRSTSHOT may be tank mixed with 2,4-D LVE (for improved control of cutleaf eveningprimrose, henbit, and Carolina geranium), GLYPHOSATE, CLARITY, LIBERTY, or GRAMOXONE. If tank mixing with 2,4-D LVE, observe the more restrictive waiting interval to plant (14-30 days, depending on rate, see 2,4-D LVE section). **Rainfast interval = 2 hours.**

Glyphosate acid equivalent (ae)		7 days	4 hours		
4.5 lb ae/gal	22-32 fl oz	0.75-1.13 lb ae	9		

Comments: Apply in a minimum of 10 GPA of water per acre 14-30 days prior to cotton planting. Controls henbit, ryegrass, cutleaf evening primrose and wild radish (*although not as effective as glyphosate + 2,4-D LVE*). 2,4-D or CLARITY can be added to this mixture. **Rainfast interval = heavy rainfall soon after application may wash product off the foliage and a repeat application may be needed to ensure adequate weed control (suggest 1 hour).**

Goal 2XL	1.0-2.0 pt			75 days	24 hours
(oxyfluorfen)		0.25-0.5 lb	14		

Comments: Apply GOAL 2XL a minimum of 7 days before planting cotton. Tank mix with GLYPHOSATE or PARAQUAT for control of larger winter annual broadleaf weeds or annual grasses in fallow beds (fall or late winter/early spring burndown). Provides postemergence and soil residual control of horseweed, pigweeds, and henbit.

Resistance Management: *Make only one* application of a group 14 containing herbicide per growing season.

Preplant Burndown Herbicides for Weed Management in Cotton (cont)

Howkieldo	Rate/A	Rate/Acre Broadcast		Preharvest	Restricted
Herbicide	Formulation	Active Ingredient	Mode of Action	Interval	Entry Interval
Leadoff 33.4 DF	1.5 oz			30 days	4 hours
(rimsulfuron +		0.0157 lb	2		
thifensufluron)		0.0157 lb	2		

Comments: Apply LEADOFF 30 days or more prior to planting cotton. LEADOFF tank mix partners include GLYPHOSATE, PARAQUAT, 2,4-D LVE, DICAMBA, or GLUFOSINATE. No additional surfactant is needed if tank mixed with glyphosate or glufosinate with a built-in adjuvant system. Otherwise, add NIS at 1 qt per 100 gal or COC at 1 gal per 100 gal or MSO at 0.5 gal per 100 gal of spray solution plus an ammonium nitrogen fertilizer (AMS at 2 lb/A or UAN at 2 qt/A).

Liberty 280 SL	29-43 oz			70 days	12 hours
(glufosinate)		0.53-0.79 lb	10		

Interline 2.34SL

Comments: Thorough spray coverage is essential for optimum performance. Ground application requires a minimum of 15 gallons of water/acre. Dense weed canopies require 20 to 40 gallons per acre. Best results obtained when daytime temps exceed 75 F. Consult label for maximum season application rates for LIBERTY (burndown + in-season applications). **Rainfast interval = 4 hours.**

Paraquat 2S	2.0-4.0 pt	0.5-1.0 lb	22	7 days	12 hours
Paraquat 3S	1.7-2.7 pt	0.64-1.0 lb			

Comments: GRAMOXONE is a RESTRICTED USE PESTICIDE. Apply in a minimum of 10 GPA at planting. Controls seedling *glyphosate- and ALS-resistant Palmer amaranth* that have emerged since the early preplant burndown treatment. Add NIS at 1 qt/100 gal of spray mix. **Rainfast interval = 30 minutes.**

Prowl 3.3EC	1.8-3.6 pt			60 days	24 hours
(pendimethalin)		0.75-1.5 lb	3		

Comments: Apply in a minimum of 10 GPA of water per acre. Apply PROWL up to 15 days before planting. PROWL must be activated by rainfall or irrigation, preferably within 2 days. For best results, apply to weeds that are less than 4" tall (less than 3" rosettes). Use higher rate for treating larger weeds. Dense weed or cover crop stands will reduce the effectiveness of residual weed control. Add 2,4-D LVE to improve control of cutleaf eveningprimrose and Carolina geranium.

Resource 0.86EC	2.0-4.0 fl oz			7 days	12 hours
(fumiclorac)		0.013-0.026 lb	14		

Comments: Apply in a minimum of 10 GPA of water per acre any time prior to planting. For best results, apply to weeds that are less than 4" tall (less than 3" rosettes). Use higher rate for treating larger weeds. Add a COC (1-2 gal/100 gals), NIS (1 qt/100 gals), or MSO (1-2 gal/100 gals). Add 2,4-D LVE to improve control of cutleaf eveningprimrose. Rainfast interval = heavy rainfall soon after application may wash product off of the foliage and a repeat application may be needed to ensure adequate weed control (suggest 1 hour).

Preplant Burndown Herbicides for Weed Management in Cotton (cont)

Hankini da	Rate/A	cre Broadcast	Mada of Astissa	Preharvest	Restricted
Herbicide	Formulation	Active Ingredient	Mode of Action	Interval	Entry Interval
Sharpen 2.85SC	1.0 fl oz			80 days	12 hours
(saflufenacil)		0.022 lb	14		

Comments: Apply SHARPEN a minimum of **42 days** plus the accumulation of **1.0 inch of rainfall or irrigation** before planting cotton. Add COC at 1 gal per 100 gal or MSO at 1 gal per 100 gal of spray solution plus nitrogen fertilizer (UAN at 2 qt/A or AMS at 2 lb/A). If tank mixing with GLYPHOSATE, AMS is recommended. Do not apply SHARPEN with other group 14 (PPO inhibitors) products (i.e., VALOR OR REFLEX) as a tank mix or as a sequential application within 30 days or crop injury may result. Do not apply to coarse soils classified as SAND with less than 1.5% organic matter or cotton injury may result. Tank mix partners include CLARITY, DISTINCT, GLYPHOSATE, and PROWL H2O. **Rainfast interval = 1 hour.**

Valor 51WDG (flumioxazin)	2.0 oz	0.063 lb	14	21 days	12 hours
Valor EZ 4SC	2.0 fl oz				

Comments: Apply in a minimum of 10 GPA of water per acre 14-30 days prior to cotton planting. Controls cutleaf evening primrose and wild radish (*although not as effective as glyphosate + 2,4-D LVE*) and provides 2-4 weeks of residual control of weeds such as *glyphosate- and ALS-resistant Palmer amaranth*. 2,4-D or CLARITY may be tank mixed with this mixture. *Be sure to follow the clean-out instructions for removing VALOR from the sprayer after each day's use; do not let VALOR sit overnight in the tank*. See below for preplant burndown waiting intervals prior to cotton planting (Assumes 2.0 oz/A of Valor SX):

Current Desidue America		Cotton Plant-Back Intervals (days before planting)						
Ground Residue Amou	<u>nts</u>	Strip-Till Before Valor SX	Strip-Till follo	owing Valor SX				
<30 % residue cover		28 days	7 (lays				
>30 % residue cover		21 days	7 (lays				
Resistance Management: Make only <u>one</u> application of a group 14 containing herbicide per growing season.								
Warrant 3.0ME	1.25-2.0 qt			12 hours				
(acetochlor)		0.94-1.5 lb 1	5					

Comments: Apply WARRANT any time prior to planting but before weeds germinate. Provides residual control of small seeded broadleaves and grasses. The optimum rate of WARRANT is 3 pt/A. Do not exceed 4.0 qt/A of WARRANT per season. Tank mix with GLYPHOSATE or PARAQUAT to control exisiting weeds. Do not apply ACETOCHLOR within 50ft of any well where depth to ground water is 30 feet or less: sands with less than 3% organic matter; loamy sands with less than 2% organic matter; or sandy loams with less than 1% organic matter.

2,4-D LVE	1.0-2.0 pt			 48 hours
(various)		0.5-1.0 lb	4	

Comments: Apply 15-30 days prior to planting cotton. Do not use on a light, sandy soil, or where soil moisture is limiting weed growth. Very effective for cutleaf evening primrose control. Can be tank-mixed with other burndown herbicides (see label).

Weed and Cover Crop Response to Burndown/Preplant Herbicides in Cotton¹

			· · · ·	, <u> </u>									
	Aim/ET ²	Glyphosate ²	Glyphosate + $2,4-D^2$	Glyphosate + Direx ²	Glyphosate + Leadoff²	Glyphosate + Sharpen ²	Glyphosate + Valor SX ²	$Gramoxone^2$	Gramoxone + $2,4-D^2$	Gramoxone + Clarity ²	Gramoxone + Valor SX ²	Gramoxone + Direx²	Liberty ²
barley, little	F	Е	Е	Е	Е	Е	Е	G	G	G	G	G	G
bluegrass, annual	G	F	F	Е	Е	Е	Е	G	G	G	G	G	P
buttercups	G	Е	Е	Е	Е	Е	Е	Е	Е	Е	Е	Е	Е
chickweed, common	G	F	G	GE	Е	Е	Е	Е	Е	GE	Е	Е	Е
clovers	P	PF	F	F	G	Е	F	G	G	GE	GE	GE	F
cudweed	G	Е	Е	Е	Е	Е	E	FG	FG	FG	FG	FG	G
dandelion	Р	Р	Е	GE	Е	G	G	N	Е	GE	Р	GE	FG
dock, curly	P	PF	G	F	F	F	G	F	FG	GE	P	F	G
eveningprimrose, cutleaf	GE	PF	Е	GE	Е	Е	FG	F	Е	GE	Е	GE	G
geranium, Carolina	GE	FG	Е	GE	Е	Е	Е	GE	Е	GE	Е	Е	GE
henbit/deadnettle	G	F	G	Е	Е	Е	Е	G	GE	Е	Е	GE	G
horseweed (marestail)	G	Е	GE	Е	GE	Е	GE	F	GE	Е	GE	GE	GE
mustard, wild	G	FG	Е	GE	G	Е	GE	FG	Е	G	GE	G	GE
pansy, field	G	F	F	G		Е	F	G	G	G	G	GE	G
peanut, volunteer	F	F	F	F	P	GE	FG	P	F	GE	F	F	GE
pepperweed, Virginia	G	G	Е	GE	Е	Е	G	G	GE	G	G	GE	G
radish, wild	G	FG	GE	GE	G	Е	GE	G	GE	GE	GE	GE	GE
ryegrass, Italian	F	G	F	FG	Е	Е	G	FG	FG	FG	FG	G	P
sorrel, red	F	Е	Е	Е	G	G	Е	Е	Е	Е	Е	Е	PF
spurry, corn	G	GE	GE	GE	Е	Е	G	FG	G	G	G	G	
swinecress	G	FG	G	G	Е	Е	FG	PF	FG	FG	PF	FG	GE
vetch	GE	F	Е	G	E	Е	FG	G	GE	GE	GE	G	GE
wheat/rye cover crop	P	Е	Е	G	E	Е	E	FG	F	F	G	G	F

^{**}IKey to Response Ratings*: E = excellent control, 90% or better; G = good control, 80 to 90%; F = fair control 70 to 80%; P = poor control, less than 70%; --- = Insufficient Data.

²Herbicide rates for burndown are ET at 1.0 oz/A; Aim at 2.0 oz/A; Glyphosate at 0.75 lb ae/A (22 oz/A of 4.5 lb ae/gal or 32 oz/A of 3.0 lb ai/gal); 2,4-D at 1-2 pt/A; Clarity at 8 oz/A; Direx at 1.6 pt/A; Leadoff at 1.5 oz/A; Sharpen at 1.0 oz/A; Gramoxone at 3.0 pt/A; Valor SX at 2.0 oz/A; and Liberty at 29 oz/A.

Management of Glyphosate-Resistant Palmer Amaranth in Cotton

Palmer amaranth populations have been documented in South Carolina that are resistant to glyphosate (i.e., Roundup, Touchown), acetolactate synthase (ALS) inhibiting herbicides (i.e., Staple, Envoke) and dinitroaniline (yellow) herbicides (i.e., Prowl, Treflan, and Sonalan). The following table is designed to aid producers in managing glyphosateresistant and ALS-resistant Palmer amaranth populations in cotton.

The recent introduction of Enlist (2,4-D choline tolerant) and Xtend (dicamba tolerant) cotton has allowed growers to use an additional mode-of-action in cotton to control glyphosate and ALS-resistant Palmer amaranth. Please read the labels for each technology and follow the recommended stewardship practices to maintain their future availability in cotton. Use of overlapping residual herbicides and rotation of postemergence herbicides will still be an important part of these new varieties.

Managing Glyphosate-resistant Palmer Amaranth in Glyphosate Tolerant Cotton¹

Herbicid	Herbicide Program										
Preplant Burndown (PPB), Preplant Incorporate (PPI) or Preemergence (PRE)	POST BROADCAST (1 to 4 leaf)	POST BROADCAST (5-6 leaf)	POST- DIRECTED/ LAYBY	HOODED							
Conventional Tillage <u>Dryland</u> Prowl or Treflan PPI fb Reflex ² + Diuron PRE	glyphosate + Dual Magnum	glyphosate + Warrant	Layby Pro + MSMA	Paraquat + Direx							
Conventional Tillage <u>Irrigated</u> Reflex ² + Staple LX ³ PRE <u>or</u> Reflex ² + Diuron PRE <u>or</u> Reflex ² + Prowl PRE	or Warrant (no Palmer emerged)	(no Palmer emerged) OR glyphosate	OR Caparol +	211011							
Conservation Tillage <u>Dryland</u> Valor ^{2,4} PPB followed by Direx + Warrant + Paraquat PRE <u>or</u> Valor ^{2,4} PPB followed by Paraquat + Reflex ² + Diuron PRE <u>or</u> Valor ^{2,4} PPB followed by Paraquat + Reflex ² + Warrant PRE	OR glyphosate	+ Envoke ³ (Palmer <4")	MSMA OR Suprend								
Conservation Tillage <u>Irrigated</u> Valor ^{2,4} PPB followed by Direx + Staple LX ³ + Paraquat PRE <u>or</u> Valor ^{2,4} PPB followed by Paraquat + Reflex ² + Diuron PRE	+ Staple LX ³ (Palmer <2")		MSMA								

Managing Glyphosate- and ALS-resistant Palmer Amaranth in Glyphosate Tolerant Cotton¹

Training disprissace una 1125 resistante i aimei 1	Adming dryphosate and MDS resistant runner Annarantis in dryphosate role and cotton									
Herbicid	Herbicide Program									
Preplant Burndown (PPB), Preplant Incorporate (PPI) or Preemergence (PRE)	POST BROADCAST (1 to 4 leaf)	POST BROADCAST (5-6 leaf)	POST- DIRECTED/ LAYBY	HOODED						
Conventional Tillage <u>Dryland</u> Prowl <u>or</u> Treflan <u>or</u> Treflan + Cotoran PPI followed by Reflex ² + Warrant <u>or</u> Warrant + Diuron PRE	glyphosate + Dual Magnum	glyphosate + Warrant	Layby Pro + MSMA	paraquat + Direx						
Conventional Tillage <u>Irrigated</u> Reflex ² + Diuron PRE <u>or</u> Reflex ² + Prowl PRE	or Warrant (no Palmer	(no Palmer emerged)	OR Caparol	OR paraquat +						
Conservation Tillage <u>Dryland</u> Valor ^{2,4} PPB followed by Diuron + Warrant + Paraquat PRE <u>or</u> Valor ^{2,4} PPB followed by Paraquat + Reflex ² + Diuron PRE <u>or</u> Valor ^{2,4} PPB followed by Paraquat + Reflex ² + Warrant PRE	emerged)		MSMA OR Suprend +	Caparol						
Conservation Tillage <u>Irrigated</u> Valor ^{2,4} PPB followed by Diuron + Warrant + Paraquat PRE <u>or</u> Valor ^{2,4} PPB followed by Paraquat + Reflex ² + Diuron PRE			MSMA							

¹Hand weeding, cultivation, and/or application of paraquat mixtures with hooded sprayers will likely be needed.

²Make only one application of Reflex or Valor during the growing season for resistance management.

³Make only one application of an ALS-inhibiting herbicide (Staple, Envoke, Suprend) per growing season. Will not control ALS-resistant Palmer amaranth.

⁴See Valor SX in the preplant burndown discussion for interval between application and planting with a strip-till planter.

Managing Glyphosate-resistant Palmer Amaranth in Liberty Tolerant Cotton¹

Herbicide	Program			
Preplant Burndown (PPB), Preplant Incorporate (PPI) or Preemergence (PRE)	POST BROADCAST (1 to 4 leaf)	POST BROADCAST (5-6 leaf)	POST-DIRECTED/ LAYBY	HOODED
Conventional Tillage <u>Dryland</u> Prowl or Treflan PPI fb Reflex ² + Diuron PRE	Liberty ⁴ + Dual	Liberty ⁴ + Warrant	Layby Pro + MSMA OR	Paraquat
Conventional Tillage <u>Irrigated</u> Reflex ² + Staple LX ³ PRE <u>or</u> Reflex ² + Diuron PRE <u>or</u> Reflex ² + Prowl PRE	Magnum OR Warrant (Palmer < 4")	(Palmer < 4")	diuron + Valor² + MSMA	
Conservation Tillage <u>Dryland</u> Valor ^{2,4} PPB followed by Direx + Warrant + Paraquat PRE <u>or</u> Valor ^{2,4} PPB followed by Paraquat + Reflex ² + Diuron PRE <u>or</u> Valor ^{2,4} PPB followed by Paraquat + Reflex ² + Warrant PRE	OR Liberty ⁴ + Staple LX ³		OR diuron + MSMA	
Conservation Tillage <u>Irrigated</u> Valor ^{2,4} PPB followed by Direx + Staple LX ³ + Paraquat PRE <u>or</u> Valor ^{2,4} PPB followed by Paraquat + Reflex ² + Diuron PRE	(Palmer < 4")			

¹Hand weeding, cultivation, and/or application of paraquat mixtures with hooded sprayers will likely be needed.

Managing Resistant Palmer Amaranth in Enlist/Xtend Cotton

Herbicido	e Program			
Preplant Burndown (PPB), Preplant Incorporate (PPI) or Preemergence (PRE)	POST BROADCAST (1 to 4 leaf)	POST BROADCAST (5-6 leaf)	POST-DIRECTED/ LAYBY	HOODED
Conventional Tillage <u>Dryland</u> Prowl or Treflan PPI fb Reflex ² + Diuron PRE	Palmer < 4" Liberty ⁴	Palmer < 4" Liberty ⁴	Layby Pro + MSMA	Paraquat
Conventional Tillage <u>Irrigated</u> Reflex ² + Staple LX ³ PRE <u>or</u> Reflex ² + Diuron PRE <u>or</u> Reflex ² + Prowl PRE	+ Dual Magnum OR	+ Warrant OR	OR diuron + Valor² + MSMA	
Conservation Tillage <u>Dryland</u> Valor ^{2,4} PPB followed by Direx + Warrant + Paraquat PRE <u>or</u> Valor ^{2,4} PPB followed by Paraquat + Reflex ² + Diuron PRE <u>or</u> Valor ^{2,4} PPB followed by Paraquat + Reflex ² + Warrant PRE	Enlist One ⁶ + residual OR	Enlist One ⁶ + Glyphosate OR	OR diuron + MSMA	
Conservation Tillage <u>Irrigated</u> Valor ^{2,4} PPB followed by Direx + Staple LX ³ + Paraquat PRE <u>or</u> Valor ^{2,4} PPB followed by Paraquat + Reflex ² + Diuron PRE	Dicamba ⁷ + residual OR	Dicamba ⁷ + Glyphosate OR		
	Enlist Duo ⁶	Enlist Duo ⁶		

²Make only one application of Reflex or Valor throughout the growing season for resistance management.

²Make only one application of Reflex or Valor throughout the growing season for resistance management.

³Make only one application of an ALS-inhibiting herbicide (Staple, Envoke, Suprend) per growing season. *Will not control ALS-resistant Palmer amaranth*.

⁴Liberty will not consistently control Palmer amaranth larger than 4" tall.

⁵See Valor SX in the preplant burndown discussion for interval between application and planting with a strip-till planter.

³Make only one application of an ALS-inhibiting herbicide per growing season. Will not control ALS-resistant Palmer amaranth.

⁴Liberty will not consistently control Palmer amaranth larger than 4" tall.

⁵See Valor SX in the preplant burndown discussion for interval between application and planting with a strip-till planter.

GUSE ENLIST ONE OR ENLIST DUO HERBICIDES ONLY ON COTTON VARIETIES CONTAINING THE ENLIST TRAIT. Consult the website for approved residual herbicide tank mix partners for Enlist One at www.enlisttankmix.com.

⁷USE ONLY XTENDIMAX, FEXAPAN, OR ENGENIA DICAMBA HERBICIDES ON XTEND (DICAMBA TOLERANT) COTTON VARIETIES. Do not use any other dicamba product on XTEND cotton. Consult the website XTENDIMAX/FEXAPAN/ENGENIA tank mix websites for approved residual herbicide tank mix partners for DICAMBA.

Weed Response to Soil Applied Cotton Herbicides¹

weed Response to Soil Applied	PREP				P	REEME	RGENC	Е		
	Prowl	Treflan	Brake	Command	Cotoran	Direx	Prowl	Reflex	Staple LX	Warrant
anoda, spurred	P	P		GE	F	F	P		Е	
barnyardgrass	Е	Е	Е	Е	G	G	G	P	FG	GE
beggarweed, Florida	P	P		FG	GE	G	P	P	G	P
bermudagrass	P	P	P	PF	P	P	P	P	P	P
citronmelon	P	P	P	P	FG	F	P	P	FG	P
cocklebur, common	P	P	P	F	GE	P	P	G	P	P
cowpea	Р	Р	P	P	P	P	P	P	FG	P
crabgrass	E	E	Е	Е	FG	FG	G	FG	P	Е
crotalaria, showy	P	P	P	G	G	G	P	P	FG	P
croton, tropic	Р	P	G	P	G	F	P	FG	P	
crowfootgrass	E	E	Е	Е	FG	FG	G			Е
dayflower, Benghal	P	P		P	G	P	P	P	P	
eclipta	Р	P		G	G	G	P	GE	G	P
goosegrass	E	E	Е	Е	F	F	G		PF	Е
jimsonweed	P	P	Е	G	G	G	P		FG	P
johnsongrass, seedling	Е	Е	Е	G	P	P	G		FG	P
johnsongrass, rhizome	P	P	P	P	P	P	P	P	P	P
lambsquarters, common	GE	GE	Е	G	Е	Е	G	Е	FG	F
morningglory spp.	Р	Р	F	P	G	F	P	PF	F	P
nutsedge, purple	P	P	P	P	P	P	P		P	P
nutsedge, yellow	P	P	P	P	P	P	P	GE	P	F
panicum, fall	G	G	Е	Е	F	P	F		PF	Е
panicum, Texas	P	P	Е	G	P	P	F	F	P	PF
pigweed spp.	G	GE	Е	P	GE	GE	F	Е	GE	GE
ALS-resistant	G	GE	Е	P	GE	GE	F	Е	P	GE
DNA-resistant	P	P	Е	P	GE	GE	P	Е	GE	GE
poinsettia, wild	P	P		G	P	P	P	GE	G	P
purslane, common	E	Е	Е	GE	E	F	G	G	G	G
pusley, Florida	Е	Е	Е	GE	G	F	G	P	P	GE
ragweed, common	P	P	F	GE	E	G	P	G	P	PF
redweed	P	P	F	GE	E	GE	P	G	GE	P
ryegrass, annual	Е	Е	Е	GE	G	G	G	P	P	G
sandbur	Е	Е	Е	G	G	G	G			FG
senna, coffee	P	P	FG	P	GE	P	P	P	G	P
sesbania, hemp	Р	Р	FG	G	P	P	P	P	P	P
sicklepod	P	P	FG	P	G	F	P	P	PF	P
sida, prickly	P	P	G	E	G	F	P		PF	P
signalgrass, broadleaf	G	G	Е	Е	P	P	G	FG	P	G
smartweed, Pennsylvania	P	P	FG	G	G	G	P		G	PF
spurge	P	P	G	P	P	F	P	G	G	F
starbur, bristly	GE	GE	F	P	GE	G	P	GE	FG	PF
velvetleaf	P	P	G	Е	F	PF	P	P	Е	P
vol. peanuts	P entrol 00% or	P	P	F	P	P F = fair	P	P	P	P

Preplant Incorporated Herbicides for Weed Management in Cotton

Howkielde	Rate/Acre Broadcast		Mode of	Preharvest	Restricted Entry	
Herbicide	Formulation	Active Ingredient	Action	Interval	Interval	
Prowl 3.3EC (pendimethalin)	1.0-2.0 pt	0.5-1.5 lb	3	21 days	24 hours	
Prowl H ₂ O 3.8CS	2.0-4.0 pt	0.95-1.9 lb				

Comments: Apply PROWL up to 60 days before planting and incorporate. Controls annual grasses and some small-seeded broadleaf weeds, seedling johnsongrass; poor control of large-seeded broadleaf weeds (i.e., annual morningglory, cocklebur, sicklepod). For maximum pigweed control, use 2.0 pt/A application rate. Use the lower rate if a sequential application of pendimethalin is planned at planting. Incorporate to a depth of 2 to 3 inches immediately after application. Cross disk for best results. Application within a week of planting is recommended.

NOTE: If your field(s) have a history of poor Palmer amaranth control with yellow herbicides (PROWL, TREFLAN, SONALAN), a follow-up preemergence herbicide (i.e. Dual Magnum, Warrant) will be needed at planting or early postemergence.

Treflan 4HFP	1.0-2.0 pt			60 days	12 hours
(trifluralin)		0.5-1.0 lb	3		

Comments: Controls annual grasses and some small-seeded broadleaf weeds, seedling johnsongrass; poor control of large-seeded broadleaf weeds (i.e., annual morningglory, cocklebur, sicklepod). Use 2.0 to 3.0 pt/A for rhizome johnsongrass control. For enhanced pigweed control, use 1.5 pt/A on coarse-textured soils and 2.0 pt/A on medium-textured soils. Incorporate to a depth of 2 to 3 inches immediately after application. Cross disk for best results. Application within a week of planting is recommended.

NOTE: If your field(s) have a history of poor Palmer amaranth control with yellow herbicides (PROWL, TREFLAN, SONALAN), a follow-up preemergence herbicide (i.e. DUAL MAGNUM, WARRANT) will be needed at planting or early postemergence.

Treflan 4HFP	1.0-2.0 pt			90 days	12 hours
(trifluralin)		0.5-1.0 lb	3		
+					
Cotoran 4F	1.0-2.0 qt				
(fluometuron)		1.0-2.0 lb	7		

Comments: Controls annual grasses and broadleaf weeds, seedling johnsongrass; COTORAN improves control of large-seeded broadleaf weeds (i.e., annual morningglory, cocklebur, sicklepod). See above for soil texture and rate discussion on TREFLAN. Use lower rate of COTORAN on coarse textured soils. Incorporate to a depth of 2 to 3 inches immediately after application. Cross disk for best results. Application within a week of planting is recommended.

Preemergence Herbicides for Weed Management in Cotton

Herbicide	Rate/Act	re Broadcast	Made of Astion	Preharvest	Restricted
	Formulation	Active Ingredient	Mode of Action	Interval	Entry Interval
Brake 1.2 SC	16-32 fl oz			None	24 hours
(fluridone)		0.15-0.30 lb	12		

Comments: Very effective on Palmer amaranth (*glyphosate-resistant and ALS-resistant biotypes*), crabgrass, prickly sida, and crowfootgrass. A residual herbicide tank mix partner with BRAKE is required if rate is below 21 fl oz/A. Tank mix partners include REFLEX and DIURON. Do not apply more than 32 fl oz per acre per application. If there is an extended dry period following application of BRAKE, plan on scouting your fields to ensure weeds are controlled before exceeding weed size restrictions. Apply an early postemergence herbicide LIBERTY plus a residual herbicide (i.e., DUAL MAGNUM, STAPLE, or WARRANT) within 18 days after BRAKE preemergence application. Do not apply BRAKE in the same field more than 2 consective years.

Command 3ME	2.0-3.33 pt			65 days	12 hours
(clomazone)		0.75-1.25 lb	13		

Comments: Controls crabgrass, fall panicum, crowfootgrass, Texas panicum, velvetleaf, spurred anoda, and prickly sida. Provides only marginal suppression of most other broadleaf weeds (i.e., *Palmer amaranth*). May be tank mix with other herbicides to broaden weed spectrum. Do not apply COMMAND to cotton unless disulfoton or phorate organophosphate insecticide is applied in-furrow with the seed at planting time at a minimum of 0.75 lb of active ingredient per acre. Do not reduce the application rate of the organophosphate insecticide when COMMAND is applied as a band treatment. Combinations of at-planting systemic granular carbamate and organophospate insecticides applied in conjunction with COMMAND may result in injury to cotton. Crop injury may occur with higher rates of COMMAND on sandy soils. DIURON is not recommended at planting when COMMAND is used as plant injury may result. Do not apply in the air or within 1200 ft of housing developments, commercial fruit, vegetable, or nut production; or commercial ornamental nurseries or greenhouses. Do not apply more than 1.25 lb ai per acre per season. Do not allow liverstock to graze on treated cotton forage or trash or feed treated cotton forage or trash to livestock.

Cotoran 4F	2.0-4.0 pt			60 days	24 hours
(fluometuron)		1.0-2.0 lb	7		

Comments: Controls Palmer amaranth (*including ALS- and glyphosate-resistant*), sandbur, crabgrass, tropic croton, and coffee senna. Tank mix with STAPLE LX for improved control of spurred anoda and velvetleaf. For improved pigweed control, particularly in conservation tillage, REFLEX may be applied in combination with COTORAN preemergence. Cotton injury may be observed when COTORAN is applied in combination with a systemic insecticide at planting. In addition, COTORAN applied with COMMAND may result in cotton injury. Use the lower end of the rate range on lighter soils.

Direx 4L	0.8 qt			90 days	12 hours
(diuron)		0.8 lb	7		

Comments: Controls Palmer amaranth (*including ALS- and glyphosate-resistant*), common ragweed, and bristly starbur. Do not apply where soil-applied organophosphate insecticide was used as severe crop injury and stand loss will occur. Seedling diseases may weaken cotton plants and increase the possibility of injury from the use of TRIFLURALIN products followed by DIREX. These treatments should only be used in conjunction with a standard fungicide seed treatment plus a supplemental soil fungicide program such as CAPTAN-PCNB mixture. Do not apply to sands or sandy loam soils with organic matter less than 1.0%.

Flexstar GT 3.5 2.82EC	3.5-5.3 pt			70 days	24 hours
(fomesafen		0.25-0.37 lb	14		
+		+			
glyphosate)		0.99-1.50 lb ae	9		

Comments: Very effective on Palmer amaranth (*glyphosate-resistant and ALS-resistant biotypes*) that has not emerged from the soil. Apply only to coarse textured soils (sandy loam, loamy sand, sandy clay loam). Adequate rainfall or irrigation (around 0.25") within 7 days of application is required for activation. Some crinkling or spotting of cotton foliage or stunting may occur, especially if heavy rainfall occurs during or soon after emergence, but plants outgrow these effects and develop normally. Tank mix with COTORAN, DIREX, PROWL, or STAPLE to broaden the spectrum of weed control.

Resistance Management: Make only <u>one</u> application of a group 14 containing herbicide per growing season.

Preemergence Herbicides for Weed Management in Cotton (cont)

Hawkieida	Rate/Acr	e Broadcast	Mada of Astion	Preharvest	Restricted Entry Interval	
Herbicide	Formulation	Active Ingredient	Mode of Action	Interval		
Paraquat 2S	2.0-4.0 pt	0.5-1.0 lb	22	7 days	12 hours	
Paraquat 3S	1.7-2.7 pt	0.64-1.0 lb				

Comments: PARAQUAT is a RESTRICTED USE PESTICIDE. Apply PARAQUAT broadcast or in a band behind the planter furrow alone in a minimum of 10 GPA at planting or after planting (before cotton emerges) tank mixed with residual herbicides, such as REFLEX, DIURON, WARRANT, and/or PROWL H2O. Controls seedling *glyphosate- and ALS-resistant Palmer amaranth* that have emerged from an earlier preplant burndown application. Increase the rate of PARAQUAT and spray volume if weeds are dense or have significant size (greater than 4 inches). Add NIS at 1 qt/100 gal of spray mix. **Rainfast interval = 30 minutes.**

Prowl H ₂ O 3.8CS (pendimethalin)	1.0-2.0 pt	0.48-0.95 lb	3	60 days	24 hours
Prowl 3.3EC	1.2-2.4 pt	0.50-0.99 lb			

Comments: Controls Palmer amaranth (*glyphosate- and ALS-resistant biotypes*), common lambsquarters, Florida pusley, and crabgrass. Apply at planting or up to 2 days after planting.

Note: If your field has a history of poor Palmer amaranth control with yellow herbicides, consider tank mixing PROWL with COTORAN, REFLEX, or STAPLE.

Reflex 2 EC	12-16 fl oz			70 days	24 hours
(fomesafen)		0.1875-0.25 lb	14		

Dawn 2 EC

Comments: Very effective on Palmer amaranth (*glyphosate-resistant and ALS-resistant biotypes*). Apply only to coarse textured soils (sandy loam, loamy sand, sandy clay loam). Adequate rainfall or irrigation within 7 days of application is required for activation. Some crinkling or spotting of cotton foliage or stunting may occur, especially if heavy rainfall occurs during or soon after cotton emergence, but plants outgrow these effects and develop normally. Tank mix with COTORAN, DIREX, PROWL, or STAPLE to broaden the spectrum of weed control.

Resistance Management: Make only one application of a group 14 containing herbicide per growing season.

Staple LX 3.2SL	1.7-2.1 fl oz			60 days	4 hours
(pyrithiobac)		0.0425-0.0525 lb	2		

Comments: Controls Palmer amaranth (*glyphosate-resistant biotypes*), spurred anoda, and velvetleaf. Plant stresses from cool temps, thrips damage, or excessive soil moisture may cause temporary leaf yellowing or stunting. As conditions improve, cotton will recover. Do not use on soils where organic matter is less than 0.5% or on coarse textured soils (sands or loamy sands). Do not apply more than one preemergence application of STAPLE per year. Tank mix with PROWL for improved grass control.

Resistance Management: Make only one application of a group 2 containing herbicide per growing season.

Warrant 3.0ME	1.25-2.0 qt			 12 hours
(acetochlor)		0.94-1.5 lb	15	

Comments: Provides residual control of small seeded broadleaves and grasses. Apply after planting but before weeds germinate. The optimum rate of WARRANT is 3 pt/A. Do not exceed 4.0 qt/A of WARRANT per season. Tank mix with GLYPHOSATE or PARAQUAT to control weeds that have germinated since planting. Environmental conditions that follow application of WARRANT including cold, wet soils or saturated conditions from excessive rain may result in crop injury. Do not apply ACETOCHLOR within 50ft of any well where depth to ground water is 30 feet or less: sands with less than 3% organic matter; loamy sands with less than 2% organic matter; or sandy loams with less than 1% organic matter.

Weed Response to Postemeraence Broadcast Cotton Herbicides¹

weed Response to Postemergence	Brou	ucus	ı cou	lon n	erbic	ciaes			T	T		
	Assure II	Cotoran	Dicamba ²	Enlist Duo ³	Enlist One ³	Envoke	Envoke + Staple	Fusilade DX/Fusion	Glyphosate⁴	Glyphosate+Dual Mag. ⁴	Glyphosate + Envoke⁴	Glyphosate + Prowl ⁴
anoda, spurred	P		G	GE	G	P	G	P	GE	GE	Е	GE
barnyardgrass	G	G	P	E	P			G	E	E	E	E
beggarweed, Florida	P	G	G	E	G	GE	GE	G	E	E	E	E
bermudagrass	G	P	P	F	P	P	P	G	F	F	FG	F
citronmelon	P	G	G	GE	G	GE	GE	P	GE	GE	E	GE
cocklebur, common	P	FG	E	E	E	GE	G	P	E	E	E	E
cowpea	P	FG	E	E	E	G	GE	P	E	E	E	E
crabgrass	G	PF	P	E	P	P	P	G	E	E	E	E
crotalaria, showy	P	G	G	G	E			P	G	G	G	G
croton, tropic	P	FG	GE	E	E	PF	PF	P	E	E	E	E
crowfootgrass	G	PF	P	E	P	F	P	F	E	E	E	E
dayflower, Benghal	P	P	P	FG	P	F	F	P	FG	G	G	FG
eclipta	P		G	E	G	P	FG	P	E	E	E	E
goosegrass	G	PF	P	E	P	P	P	G	E	E	E	E
jimsonweed	P	G	E	E	E	P	GE	P	E	E	E	E
johnsongrass, seedling	E	P	P	E	P	FG	FG	GE	E	E	E	E
johnsongrass, rhizome	E	P	P	GE	P	PF	PF	GE	GE	G	GE	E
lambsquarters, common	P	G	E	G	E	G	GE	P	G	G	E	G
morningglory spp.	P	G	E	G	E	G	G	P	G	G	E	G
nutsedge, purple	P	P	P	F	P	FG	FG	P	F	F	G	F
nutsedge, yellow	P	P	P	FG	P	G	G	P	FG	FG	GE	FG
panicum, fall	GE	PF	P	E	P	P	P	GE	E	E	E	E
panicum, Texas	G	P	P	E	P	P	P	G	E	E	E	E
pigweed spp. glyphosate-resistant ALS-resistant	P P P	PF PF PF	E E E	E P E	E E E	PF PF P	F F P	P P P	E P E	E P E	G P E	E P E
poinsettia, wild	P	F	Е	G	Е	G	G	P	G	G	Е	G
purslane, common	P	FG	P	F	P			P	F	F	G	F
pusley, Florida	P	PF	P	F	P	P	P	P	F	F	PF	FG
ragweed, common	P	G	Е	Е	Е	G	G	P	Е	Е	Е	Е
redweed	P	FG	Е	GE	G			P	G	G	G	G
ryegrass, annual	G	P	P	E	P			G	Е	E	Е	Е
sandbur, field	G	PF	P	Е	P		P	G	Е	Е	E	Е
senna, coffee	P	FG	E	G	FG		GE	P	E	E	E	E
sesbania, hemp	P	FG	Е	G	FG		GE	Р	F	F		
sicklepod	P	FG	E	GE	G	E	Е	P	GE	GE	E	GE
sida, prickly	P	FG	Е	Е	Е	P	F	P	Е	Е	G	E
signalgrass, broadleaf	G	P	P	Е	P	P	P	GE	Е	Е	Е	Е
smartweed, Pennsylvania	P	FG	E	GE	E	G	G	P	GE	GE	E	GE
spurge, annual	P	F	E	G	Е			P	G	G	G	G
starbur, bristly	P	G	Е	Е	Е	GE	GE	FG	Е	Е	Е	Е
velvetleaf	P	G	Е	GE	GE	G	G	P	GE	GE	Е	GE
vol. corn RR hybrids RR+LL hybrids	G G G	P P P	P P P	E P P	P P P	P P P	P P P	E E E	E P P	E P P	E P P	E P P
vol. peanuts	P	F	E	F	F	PF	PF	P	F	F	F	F
von peanuto	1	1			1	1.1	1.1	1	1	1	1	1

^{**}They to Response Ratings: E = excellent control, 90% or better; G = good control, 80 to 90%; F = fair control, 70 to 80%; P = poor control, less than 70%; --- = Insufficient Data.

**2USE ONLY XTENDIMAX, FEXAPAN, OR ENGENIA DICAMBA HERBICIDES ON XTEND (DICAMBA TOLERANT) COTTON VARIETIES. Do not use any other dicamba product on XTEND cotton.

Use only on Enlist (2,4-D tolerant) traited cotton varieties.

3Use only on glyphosate tolerant cotton varieties.

Weed Response to Postemergence Broadcast Cotton Herbicides(cont)1

Weed Response to Postemergence Br	oaacc	ast Co	otton	Herbi	iciaes	con	t)¹				
	Glyphosate + Staple ²	Glyphosate + Warrant²	Liberty ³	Liberty + Dual Mag. ³	Liberty + Prowl ³	Liberty + Warrant ³	MSMA	Poast/Poast Plus	Select/Select MAX	Sequence ²	Staple
anoda, spurred	E	GE	P	P	P	P	P	P	P	GE	G
barnyardgrass	E	E	G	G	G	G	F	GE	GE	Е	
beggarweed, Florida	Е	E	G	G	G	G	Е	P	P	E	G
bermudagrass	FG	F	P	P	P	P	P	F	G	F	P
citronmelon	E	GE	G	G	G	G	PF	P	P	GE	
cocklebur, common	E	E	E	E	E	E	Е	P	P	E	G
cowpea	Е	Е	G	G	G	G	F	P	P	Е	
crabgrass	E	E	FG	G	G	FG	F	GE	GE	E	P
crotalaria, showy	G	G	G	G	G	G	F	P	P	G	
croton, tropic	Е	Е	G	G	G	G	F	P	P	Е	P
crowfootgrass	Е	Е	G	G	G	GE	F	FG	G	Е	P
dayflower, Benghal	G	FG	FG	G	FG	FG	P	P	P	FG	P
eclipta	Е	Е	G	G	G	G		Р	Р	Е	G
goosegrass	Е	Е	FG	G	G	FG	F	GE	GE	Е	P
jimsonweed	Е	Е	Е	Е	Е	Е	P	P	P	Е	Е
johnsongrass, seedling	Е	Е	G	G	G	GE	F	GE	Е	Е	P
johnsongrass, rhizome	GE	Е	P	P	P	P	P	G	GE	Е	P
lambsquarters, common	G	G	Е	G	G	G	P	P	P	Е	P
morningglory spp.	G	G	Е	Е	Е	Е	F	P	P	G	G
nutsedge, purple	FG	FG	P	P	P	P	F	P	P	FG	PF
nutsedge, yellow	FG	F	P	P	P	P	FG	P	P	F	PF
panicum, fall	Е	Е	G	G	GE	GE	F	Е	Е	Е	P
panicum, Texas	Е	Е	G	G	GE	GE	P	Е	Е	Е	P
pigweed spp. glyphosate-resistant ALS-resistant	E E E	E P E	G G G	G G G	G G G	G G G	P P P	P P P	P P P	E P E	G G P
poinsettia, wild	GE	E	GE	GE	GE	GE	N	P	P	G	F
purslane, common	G	F	FG	FG	FG	FG	P	P	P	G	F
pusley, Florida	PF	FG	P	P	G	PF	P	P	P	FG	P
ragweed, common	E	E	E	E	E	E	P	P	P	E	FG
redweed	G	G	E	E	E	E	P	P	P	G	
ryegrass, annual	Е	Е	FG	FG	FG	FG	GE	G	G	Е	
sandbur, field	E	E	G	G	GE	GE	F	G	G	E	P
senna, coffee	E	E	GE	GE	GE	GE	P	P	P	E	GE
sesbania, hemp	GE		G	G	G	G	P	P	P		GE
sicklepod	GE	GE	Е	Е	Е	Е	F	P	P	Е	PF
sida, prickly	G	Е	G	G	G	G	P	P	P	Е	F
signalgrass, broadleaf	Е	E	G	G	GE	GE	F	E	Е	Е	P
smartweed, Pennsylvania	Е	GE	GE	GE	GE	GE	Р	P	P	GE	G
spurge, annual	G	G	FG	FG	FG	FG	P	P	P	G	FG
starbur, bristly	Е	Е	GE	GE	GE	GE	P	P	P	Е	GE
velvetleaf	Е	GE	G	G	G	G	Р	P	P	GE	G
vol. corn RR hybrids RR+LL hybrids	E P P	E P P	F F P	F F P	F F P	F F P	P P P	E E E	GE GE GE	E P P	P P P
	F	F	GE	E E	GE	GE	P	P E	GE P	F	P
vol. peanuts	1	ť	GE	E	GE	GE	۲	P	ľ	ľ	۲

¹Key to Response Ratings: E = excellent control, 90% or better; G = good control, 80 to 90%; F = fair control, 70 to 80%; P = poor control, less than 70%; --- = Insufficient Data.

²Use only on glyphosate-tolerant cotton varieties.

³Use only on glufosinate-tolerant (LibertyLink [LL]) cotton varieties.

	Rate/Acre	Broadcast			
Herbicide	Formulation	Active Ingredient	Mode of Action	Preharvest Interval	Restricted Entry Interval
Assure II 0.88E	5-12 fl oz	0.034-0.069 lb	1	80 days	12 hours

Comments: Apply ASSURE at 7-8 oz/A over-top to control annual grasses up to 6" tall. Apply 5 oz/A to control volunteer RR-corn in cotton. For control of rhizome johnsongrass, apply 5 oz of Assure II when johnsongrass is 10-24" tall and then retreat with 5 oz when regrowth reaches 6-10" tall. For bermudagrass control, apply 10-12 oz/A at 3" tall (up to 6" runners). Add COC at 1 gal/100 gallons or 1 qt/100 gallons of spray mixture. Application intervals should be 7 days apart to allow for regrowth. Do not exceed 18 oz/A in a growing season. **Rainfast interval = 1 hour**.

Cotoran 4L	2.0-2.5 pt			60 days	24 hours
(fluometuron)		1.0-1.25 lb	7		

Comments: Apply COTORAN after cotton reaches 3 inches in height. Controls *glyphosate- and ALS-resistant Palmer amaranth (less than 2 inches tall)* and annual morningglory (less than 3 inches tall). Add surfactant at 2 qt/100 gal of spray solution. Tank mix partners may include MSMA, PARALLEL PCS, PYRIMAX **Rainfast interval = 2 hours.**

Dual Magnum 7.62EC	1.0-1.33 pt			100 days	24 hours
(s-metolachlor)		0.95-1.27 lb	15		

EverpreX 7.62EC

Comments: Apply S-METOLACHLOR at when cotton is 3 to 6 inches tall. S-METOLACHLOR does not control emerged weeds, but will provide residual control of annual grasses, pigweeds, and suppression of yellow nutsedge. Tank mix with MSMA, GLYPHOSATE (ROUNDUP READY FLEX) or LIBERTY (LIBERTY-LINK) for control of emerged weeds. Do not apply to sand or loamy sand soils. **Rainfast interval = none**.

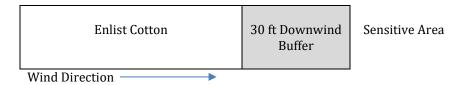
Enlist One 3.8SL	1.5-2.0 pt		30 days	48 hours
(2,4-D choline)	0.71-0.95 lb ae	4		

Comments: USE ONLY ON ENLIST TRAITED COTTON VARIETIES. Apply ENLIST ONE from cotton emergence but no later than full flowering (mid-bloom stage) when weeds are small small and actively growing (less than 4 inches for Palmer amaranth). Before applying ENLIST ONE, conduct a survey of the area surrounding the planned treated field for susceptible crops (tomatoes, fruiting vegetables, cucurbits, grapes, and cotton). If you can see the susceptible crop and the wind is blowing toward it, DO NOT SPRAY. Make one to two postemergence applications with a minimum of 12 days between applications. Water carrier volume should be 10 to 15 gallons per acre for best results. Do not apply at wind speeds are less than 3 mph or greater than 15 mph. Do not apply during temperature inversion conditions because drift potential is high. A 30 ft downwind field buffer (where ENLIST ONE is not sprayed) is required when wind is blowing toward a sensitive area (i.e., wooded fenceline). Spray drift potential increases significantly as boom height increases; therefore, position the boom height at the minimum height suggested on the nozzle manufacturer's directions. Do not aerially apply ENLIST ONE. Do not apply ENLIST ONE through an **irrigation system.** Do not apply more than 2.0 pts per acre in a single application and more than 6.0 pts of ENLIST ONE per acre combined per season. Do not apply ENLIST ONE if rain is expected within 24 hours of application or irrigate treated fields within 24 hours. Consult ENLIST DUO label and/or the web site www.enlisttankmix.com for the most up-to-date approved tank mix partners, required spray nozzles, and stewardship practices. To avoid future susceptible crop injury from re-use of the sprayer after spraying ENLIST ONE, thoroughly clean using clean water the tank, lines, filters, pumps, strainers, nozzles bodies, and nozzles using the triple rinse method recommended in the ENLIST ONE label.

Howhioido	Rate/Acre Broadcast			Preharvest	Restricted Entry
Herbicide	Formulation	Active Ingredient	Mode of Action	Interval	Interval
Enlist Duo 3.3SL	3.5-4.75 pt			30 days	48 hours
(2,4-D Choline	•	0.70-0.95 lb ae	4		
+		+			
glyphosate)		0.73-1.01 lb ae	9		

Comments: USE ONLY ON ENLIST TRAITED COTTON VARIETIES. Apply ENLIST DUO from cotton emergence but no later than full flowering (mid-bloom stage) when weeds are small small and actively growing (less than 4 inches for Palmer amaranth). Before applying ENLIST DUO, conduct a survey of the area surrounding the planned treated field for susceptible crops (tomatoes, fruiting vegetables, cucurbits, grapes, and cotton[non-ENLIST]). If you can see the susceptible crop and the wind is blowing toward it, DO NOT SPRAY. Make one to two postemergence applications with a minimum of 12 days between applications. Water carrier volume should be 10 to 15 gallons per acre for best results. Do not apply at wind speeds are less than 3 mph or greater than 15 mph. Do not apply during temperature inversion conditions because drift potential is high. A 30 ft downwind field buffer (where ENLIST DUO is not sprayed) is required when wind is blowing toward a sensitive area (i.e., wooded fenceline). Spray drift potential increases significantly as boom height increases: therefore, position the boom height at the minimum height suggested on the nozzle manufacturer's directions. Do not aerially apply ENLIST DUO. Do not apply ENLIST DUO through an irrigation system. Do not apply more than 4.75 pts per acre per application and more than 14.75 pts of ENLIST DUO per acre from all applications per season. Do not apply ENLIST DUO if rain is expected within 24 hours of application or irrigate treated fields within 24 hours. Consult ENLIST DUO label and/or the web site www.enlisttankmix.com for the most current approved tank mix partners, required spray nozzles, and stewardship practices. To avoid future susceptible crop injury from re-use of the sprayer after spraying ENLIST DUO, thoroughly clean using clean water the tank, lines, filters, pumps, strainers, nozzles bodies, and nozzles using the triple rinse method recommended in the ENLIST DUO label.

Buffer Requirements for Sensitive Areas: Maintain a 30-foot downwind buffer between the last treated row and closest downwind edge (in the direction in which the wind is blowing). The following areas may be included in the buffer distance when adjacent to field edges: roads, paved or gravel surfaces; planted agricultural fields (except those crops listed in the susceptible crops section below); agricultural fields that have been prepared for planting; and areas covered by the footprint of a building, silo, or other manmade structure with walls and a roof.



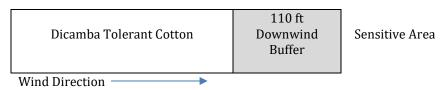
Susceptible Crops: DO NOT APPLY ENLIST DUO when wind is blowing toward an adjacent non-Enlist susceptible crop [such as tomatoes, fruiting vegetables, cucurbits, grapes, and cotton (non-Enlist)]:

Enlist Cotton Susceptible Crop Wind Direction


Herbicide	Rate/Ac	Rate/Acre Broadcast		Preharvest	Restricted
	Formulation	Active Ingredient	Mode of Action	Interval	Entry Interval
Engenia 5.0SL (dicamba)	12.8 fl oz.	0.5 lb ae	4	7 days	24 hours

Comments: ENGENIA is a RESTRICTED USE PESTICIDE (ONLY certified applicators may purchase and apply ENGENIA). No applications of ENGENIA are permitted after December 20, 2020. USE ONLY ON COTTON VARIETIES CONTAINING THE XTENDFLEX TECHNOLOGY! Apply ENGENIA over-the-top from emergence through 60 days after planting or up until mid-bloom, whichever comes first to weeds that are less than 4 inches in height. **Before applying** ENGENIA, conduct a survey of the area surrounding the planned treated area for sensitive crops (i.e.d, food, forage, or other planting grown for sale, use, or consumption), sensitive areas (i.e., bodies of water and nonresidential, uncultivated areas that may harbor sensitive plant species), and residential areas. Do not spray when wind is blowing in the direction of neighboring downwind sensitive crops or residential areas. Wind shifts may occur during application, if wind direction shifts toward a neighboring sensitive crop (see product label for details) or residential areas, the applicator must STOP application. Consult www.engeniatankmix.com for approved nozzles (use nozzles that produce extremely coarse to ultra-coarse droplets) and tank mix partners with ENGENIA. Make one to two postemergence applications with a minimum of 7 days between applications. Do not make more than two postemergence applications per season. Apply ENGENIA in a minimum of 15 gallons per acre. **Do not** apply at wind speeds less than 3 mph or greater than 10 mph. Do not exceed a boom height of 24 inches above target pest or crop canopy. ENGENIA applications can only be made from 1 hour after sunrise until 2 hours before sunset. Do not aerially apply ENGENIA. Do not apply during temperature inversion conditions because drift potential is high. Do not exceed a ground speed of 15 miles per hour (5 mph is recommended ground speed). **Do not** tank mix ammonium-based products with ENGENIA. It is recommended by BASF to check the spray solution pH prior to adding ENGENIA and add a buffering agent if pH is below 5. Do not tank mix ENGENIA with LORSBAN insecticide. Do not apply ENGENIA if expected rainfall amount may exceed field capacity of the soil and result in runoff in the next 24 hours. Clean spray equipment immediately after applying ENGENIA using the triple rinse method as recommended on the ENGENIA product label. Rainfast interval = 4 hours.

Buffer Requirements for Sensitive Areas/Sensitive Crops/Residential Areas: Prior to apply ENGENIA, the following website must be consulted for a listing of counties in South Carolina with endangered species present: www.epa.gov/espp/. Fields that exist in counties that harbor endangered terrestrial dicot plant species will require a 110-foot downwind buffer **and a 57-foot buffer on all other sides of the field**. For counties without an endangered species designation, maintain a 110-foot downwind buffer between the last treated row and closest downwind edge (in the direction in which the wind is blowing). The following nonsensitive areas may be included in the buffer distance when directly adjacent to the treated field edges: roads, paved or gravel surfaces, mowed and/or managed areas adjacent to field, such as rights-of-way; planted agricultural fields containing non-sensitive crops; agricultural fields that have been prepared for planting; and areas covered by the footprint of a building, silo, or other manmade structure with walls and a roof.



DO NOT APPLY ENGENIA when wind is blowing toward **Sensitive Crops and/or Residential Areas**:



Herbicide	Rate/Acre Broadcast		Mode of Astion	Preharvest	Restricted Entry
	Formulation	Active Ingredient	Mode of Action	Interval	Interval
Envoke 75WDG	0.10-0.15 oz			60 days	12 hours
(trifloxysulfuron)		0.0046-0.0069 lb	2		

Comments: Apply ENVOKE at the 5-leaf or greater growth stage of cotton for control of pigweed, annual morningglory, and yellow nutsedge. *Weak on Palmer amaranth*. Add NIS (a minimum of 80% surface active) at 1 qt/100 gal of spray solution. Do not apply with any other additive or growth regulator as unacceptable injury may occur. Tank mix with STAPLE for enhanced smallflower morningglory control. Do not apply as a preemergence as substantial cotton injury will result. **Rainfast interval = 3 hours.**

Resistance Management: Make only <u>one</u> application of a group 2 containing herbicide per growing season.

Fusilade DX 2EC	8-12 fl oz			90 days	12 hours
(fluazifop-p-butyl)		0.125-0.188 lb	1	·	

Comments: Controls annual and perennial grasses before they exceed 6-8" tall. For rhizome johnsongrass control, apply 12 oz/A when it is 8-18" tall. Make a second application (8 oz/A) when regrowth is 6-12" tall. For bermudagrass, apply 12 oz/A when runners are 4-8" long, and 8 oz/A when re-growth reaches 4-8". Add COC at 1 gal/100 gallon or NIS 2 pt/100 gal of spray solution. Controls volunteer RR-corn in cotton. Do not apply after boll set. Do apply more than 48 oz/A per or within 90 days of harvest. **Rainfast interval = 1 hour.**

Fusion 2.56EC	8-12 oz			90 days	24 hours
(fluazifop-p-butyl		0.16-0.24 lb	1	Ž	
+					
fenoxaprop-p-ethyl)			1		

Comments: Apply FUSION at 8 oz/A for control of most annual grasses before they exceed 6-8" tall. For rhizome johnsongrass, apply 10-12 oz/A for control of johnsongrass 8-18" tall. A second 8 oz/A treatment may be applied to control regrowth 6-12" tall. For bermudagrass, treat 4-8" runners with 12 oz/A, and then apply a second application of 8 oz/A to 4-8" re-growth. Add COC at 1 gal/100 or NIS at 2 pt/100 gallon of spray solution. Controls volunteer RR-corn in cotton. **Rainfast interval = 1 hour.**

Glyphosate	9	7 days	4 hours
acid equivalent (ae)			

4.5 lb ae/gal 22-32 fl oz 0.75-1.12 lb ae

Comments: USE ONLY ON COTTON VARIETIES DESIGNATED AS GLY-TOL OR ROUNDUP READY FLEX! Apply GLYPHOSATE at 0.75 to 1.12 lb ae/A over-the-top from ground cracking up to 7 days before harvest. Controls annual grasses and broadleaves. In general, the first over-the-top broadcast application should be applied early to minimize weed competition (1 to 3" tall weeds). No restriction on the timing of sequential treatments. Tank mix with STAPLE, DUAL MAGNUM, or WARRANT for residual control of weeds. Aerial application rates are limited to 0.75 lb ae/A. Maximum combined total of all applications from emergence through harvest cannot exceed 4.5 lb ae/A. **Rainfast interval = 2 hours.**

Resistance Management: Glyphosate-and ALS-resistant Palmer amaranth biotypes are common in South Carolina. Apply multiple herbicide modes-of-action at each application (foliar plus residual herbicides) to prevent selection of new resistant biotypes of Palmer amaranth.

Herbicide	Rate/Acre Broadcast		Made of Astion	Preharvest	Restricted
	Formulation	Active Ingredient	Mode of Action	Interval	Entry Interval
Liberty 2.34 SL	29-43 fl oz			70 days	12 hours
(glufosinate)		0.53-0.79 lb	10		

Interline 2.34 SL

Comments: USE ONLY ON COTTON VARIETIES DESIGNATED AS LIBERTY-LINK! Apply LIBERTY/INTERLINE in a minimum of 15 GPA using flat fan nozzles at 30-60 PSI from emergence up to the bloom growth stage. Spray coverage is essential for maximum LIBERTY/INTERLINE performance. Controls annual grasses, broadleaf weeds, and *ALS- and glyphosate-resistant Palmer amaranth (less than 4" tall)*. Up to three over-the-top applications (do not exceed 36 oz/A per application) spaced apart by 10-14 days may be made, but do not exceed 87 oz/A per growing season. Add AMS at 3 lb/A to the spray solution. Tank mix with STAPLE or DUAL MAGNUM for residual weed control. Do not apply LIBERTY in conjunction with grass herbicides (i.e., SELECT, FUSILADE, or POAST). Applications of postemergence grass herbicides and LIBERTY/INTERLINE should be separated by at least 5 days. Do not graze the treated crop or cut for hay. **Rainfast interval = 4 hours.**

Resistance Management: Do <u>not</u> rely solely on GLUFOSINATE for complete weed control in cotton. Tank mix a residual herbicide(s) at each GLUFOSINATE application. Soil residual herbicides at burndown and at planting will help ensure optimum weed management particularly if environmental conditions delay timely sprayer operations. Residual herbicides throughtout the growing season are a key component of good weed resistance strategies.

MSMA 6.6 (MSMA)	2.4 pt	2.0 lb	17	 12 hours
MSMA 6 Plus	2.66 pt			

Comments: Apply MSMA over-the-top cotton from 3-leaf (3 inches) up to early first square stage (about 6-inch cotton), whichever comes first using ground equipment. Slight burning and a reddish coloration of the cotton leaves may occur following application, but plant will develop normally. Only one application is allowed per season (at 2 lb ai/A), except where a salvage operation is needed (i.e., Palmer amaranth escapes the first application). A second repeat salvage treatment should be timed 1 to 3 weeks after first application. Do not make more than two applications per season with a seasonal maximum of 4 lb ai per acre per season. Do not apply within 50 ft of permanent water bodies or aquatic habitat including, but not limited to lakes, reservoirs, rivers, streams, marshes, ponds, and estuaries. Apply only when conditions do not favor drift onto adjacent crops. Do not feed foliage to livestock or graze treated areas. Do not apply after first bloom.

Poast 1.5E (sethoxydim)	1.0-1.5 pt	0.19-0.28 lb	1	75 days	12 hours
Poast Plus 1E	1.5-2.25 pt				

Comments: Apply POAST/POAST PLUS anytime during crop growth before annual grasses exceed 4-6" tall. For rhizome johnsongrass, apply 1.5 pt/A (2.25 pt/A POAST PLUS) up to 25" tall. A second 1.0 pt/A (1.5 pt/A POAST PLUS) treatment may be applied to control regrowth up to 12" tall. For bermudagrass, treat 6" runners with 1.5 pt/A (2.25 pt/A POAST PLUS), and then apply a second application of 1.0 pt/A (1.5 pt/A POAST PLUS) to 4" re-growth. Add 1 pt/A of DASH HC or SUNDANCE HC adjuvant or COC 2 pt/A. Include UAN at 4-8 pt/A or AMS at 2.5 lb/A for enhanced crabgrass activity. Consult label for tank mix partners. Controls volunteer corn in cotton. **Rainfast interval = 1 hour.**

Herbicide	Rate/A	Rate/Acre Broadcast		Preharvest	Restricted
	Formulation	Active Ingredient	Mode of Action	Interval	Entry Interval
Prowl H ₂ O 3.8CS (pendimethalin)	1.0-2.0 pt	0.48-0.95 lb	3	60 days	24 hours
Prowl 3.3EC	1.2-2.4 pt	0.50-0.99 lb			

Comments: Apply PROWL broadcast postemergence over the top after cotton reaches the 4- to 5-leaf stage of growth, but not after the 8-leaf stage of growth. Over the top applications made before the 4-leaf stage or after the 8-leaf stage of development may result in crop injury and/or yield loss. If a timely irrigation follows or rain occurs after application, PROWL provides residual control of Palmer amaranth (*glyphosate- and ALS-resistant biotypes*), common lambsquarters, Florida pusley, and crabgrass. Postemergence applications of PROWL may cause temporary growth reduction and/or leaf discoloration or malformation of cotton following application. **Note:** *If your field has a history of poor Palmer amaranth control with yellow herbicides, consider an alternative postemergence residual herbicide, such as WARRANT or DUAL MAGNUM.*

Prowl H ₂ O 3.8CS (pendimethalin)	1.0-2.0 pt	0.48-0.95 lb	3	60 days	24 hours
Prowl 3.3EC	1.2-2.4 pt	0.50-0.99 lb			
+ Glyphosate acid equivalent (ae)	22-32 fl oz		9		

4.5 lb ae/gal 0.75-1.12 lb ae

Comments: USE ONLY ON COTTON VARIETIES DESIGNATED AS ROUNDUP READY FLEX! Apply PROWL broadcast postemergence over the top after cotton reaches the 4- to 5-leaf stage of growth, but not after the 8-leaf stage of growth. Over the top applications made before the 4-leaf stage or after the 8-leaf stage of development may result in crop injury and/or yield loss. Controls Palmer amaranth (*glyphosate- and ALS-resistant biotypes*), common lambsquarters, Florida pusley, and crabgrass. Postemergence applications of PROWL may cause temporary growth reduction and/or leaf discoloration or malformation of cotton following application. **Note:** *If your field has a history of poor Palmer amaranth control with yellow herbicides, consider an alternative postemergence residual herbicide such as WARRANT or DUAL MAGNUM.*

Prowl H ₂ O 3.8CS (pendimethalin)	1.0-2.0 pt	0.48-0.95 lb	3	70 days	24 hours
Prowl 3.3EC	1.2-2.4 pt	0.50-0.99 lb			
+ Liberty 280SL 2.34S (glufosinate)	29-43 fl oz	0.53-0.79 lb	10		

Comments: USE ONLY ON COTTON VARIETIES DESIGNATED AS LIBERTY-LINK! Apply PROWL broadcast postemergence over the top after cotton reaches the 4- to 5-leaf stage of growth, but not after the 8-leaf stage of growth. Over the top applications made before the 4-leaf stage or after the 8-leaf stage of development may result in crop injury and/or yield loss. Controls Palmer amaranth (*glyphosate- and ALS-resistant biotypes*), common lambsquarters, Florida pusley, and crabgrass. Postemergence applications of PROWL may cause temporary growth reduction and/or leaf discoloration or malformation of cotton following application. **Note:** *If your field has a history of poor Palmer amaranth control with yellow herbicides, consider an alternative postemergence residual herbicide such as WARRANT or DUAL MAGNUM.*

Herbicide	Rate/A	cre Broadcast	Mode of Action	Preharvest	Restricted	
пегысіце	Formulation	Active Ingredient	Mode of Action	Interval	Entry Interval	
Select 2EC (clethodim)	6.0-16.0 oz	0.094-0.25 lb	1	70 days	24 hours	
Select MAX 0.97EC	9.0-32.0 oz	0.068-0.24 lb				

Comments: Apply SELECT/SELECT MAX anytime during crop growth before annual grasses exceed 4-6" tall. For rhizome johnsongrass, apply 8 oz/A (12-14 oz/A SELECT MAX) up to 24" tall. A second 6 oz/A (6-18 oz/A SELECT MAX) treatment may be applied to control regrowth. For bermudagrass, treat 6" runners with 8 oz/A (16 oz/A SELECT MAX), and apply 8 oz/A (16 oz/A SELECT MAX) to 6" re-growth. Add COC at 1 qt/A plus AMS at 2.5-4.0 lb/A for enhanced johnsongrass and volunteer corn activity. **Rainfast interval = 1 hour.**

Sequence 5.25L	2.5 pt			100 days	24 hours
(glyphosate	-	0.75 lb ae	9	•	
+		+			
s-metolachlor)		0.94 lb	15		

Comments: USE ONLY ON COTTON VARIETIES DESIGNATED AS ROUNDUP READY FLEX! Apply 2.5 pt/A overthe-top from cotyledon stage up to 10-leaf stage (not to exceed 12-inch cotton). Do not apply after the 10-leaf stage of cotton development as severe injury, including yield loss, may occur. Controls annual grasses and broadleaves. In general, the first over-the-top broadcast application should be applied early to minimize weed competition (1 to 3" tall weeds). Do not add AMS or other adjuvants. This combination provides residual control of annual grasses, pigweeds, Florida pusley, dayflower, and suppression of yellow nutsedge. Do not exceed 3.5 pt/A per season. Do not tank mix with STAPLE. **Rainfast interval = 2 hours.**

Staple LX 3.2SL	1.3-3.8 fl oz			60 days	4 hours
(pyrithiobac)		0.033-0.095 lb	2		

Comments: Apply STAPLE over-the-top or post-directed beginning at the first true leaf stage of cotton to control cocklebur, pigweed, and annual morningglory. *Fair to good performance on Palmer amaranth (less than 2" tall). For heavily infested field with glyphosate-resistant Palmer amaranth, apply STAPLE at 2.6 oz/A. Add NIS at 1 qt/100 gal of spray solution. May cause temporary leaf yellowing, bronzing, or crinkling particularly under cool conditions. A total of 5.1 oz/A may be applied per season. Allow a minimum of 7 days between applications. STAPLE may be tank-mixed with most insecticides approved for use on cotton. Do not tank mix with any DUAL product. DUAL and STAPLE applications should be spaced apart by at least 5 days. Do not tank-mix with malathion-containing insecticides. To avoid injury, MALATHION insecticide application should be made at least 24 hours before or after a STAPLE application. Rainfast interval = 4 hours.*

Resistance Management: Make only **one** application of a group 2 containing herbicide per growing season.

Warrant 3.0ME	3 pt			 12 hours
(acetochlor)		1.125 lb	15	

Comments: Apply WARRANT over-the-top from emergence until cotton reaches first bloom. Provides residual control of small seeded broadleaves and grasses. Optimum application timing for first broadcast application is 2-3 leaf stage followed by a second directed application at 5-6 leaf stage (see POST DIRECTED section). Do not exceed 4.0 qt/A of WARRANT per season. Tank mix with GLYPHOSATE (use only on ROUNDUP READY FLEX varieties) or LIBERTY (use only on LIBERTY LINK varieties) for control of existing weeds. Do not apply WARRANT using a sprayable fluid fertilizer as the carrier because of severe crop injury may occur. Do not apply WARRANT to the following soils within 50ft of any well where depth to ground water is 30 feet or less: sands with less than 3% organic matter; loamy sands with less than 2% organic matter; or sandy loams with less than 1% organic matter.

Herbicide	Rate/A	cre Broadcast	- Mode of Action	Preharvest	Restricted
nerbiciue	Formulation	Active Ingredient	Mode of Action	Interval	Entry Interval
Xtendimax 2.9SL	22 fl oz.			7 days	24 hours
(dicamba)		0.5 lb ae	4		

FeXapan 2.9SL

Comments: XTENDIMAX AND FEXAPAN ARE RESTRICTED USE PESTICIDES (ONLY certified applicators may purchase and apply XTENDIMAX/FEXAPAN). No applications of XTENDIMAX/FEXAPAN are permitted after December 20, 2020. USE ONLY ON COTTON VARIETIES WITH THE XTENDFLEX TECHNOLOGY! Apply XTENDIMAX/FEXAPAN over-thetop from emergence through 60 days after planting or up until mid-bloom (whichever occurs first) to weeds less than 4 inches in height. Before applying XENDIMAX/FEXAPAN, conduct a survey of the area surrounding the planned treated area for sensitive crops (i.e., food, forage, or other planting grown for sale, use, or consumption), sensitive areas (i.e., bodies of water and non-residential, uncultivated areas that may harbor sensitive plant species), and residential areas. Do not spray XTENDIMAX/FEXAPAN when wind is blowing in the direction of neighboring sensitive crops or residential areas. Wind shifts may occur during application, if wind direction shifts toward a neighboring sensitive crop (see product labels for details) or residential areas, the applicator must Consult www.xtendimaxapplicationrequirements.com **STOP** application. the websites www.fexapanapplicationrequirements.dupont.com for the approved nozzles and operating pressures. Make one to two postemergence applications with a minimum of 7 days between applications. Apply in a minimum of 15 gallons per acre. Do not apply at wind speeds less than 3 mph or greater than 10 mph (Do not apply during an inversion). Do not exceed a boom height of 24 inches above target pest or crop canopy. XTENDIMAX/FEXAPAN applications can only be made from 1 hour after sunrise until 2 hours before sunset. Do not aerially apply XTENDIMAX/FEXAPAN. Do not exceed a ground speed of 15 miles per hour (5 mph is recommended ground speed). Do not tank mix ammonium-based products with XTENDIMAX/FEXAPAN. Do not apply XTENDIMAX/FEXAPAN if expected rainfall may exceed soil field capacity and result in runoff in the next 24 hours. Clean spray equipment immediately after applying XTENDIMAX/FEXAPAN using the triple rinse method recommended on the product label.

Buffer Requirements for Sensitive Areas/Sensitive Crops/Residential Areas: Prior to applying XTENDIMAX/FEXAPAN, the following EPA website must be consulted for a listing of counties in South Carolina that may harbor endangered species: www.epa.gov/espp/. Fields that exist in counties that harbor endangered terrestrial dicot plant species will require a 110-ft downwind buffer (220-foot for rates above 22 fl oz/A) <a href="mailto:and-a-an



DO NOT APPLY XTENDIMAX/FEXAPAN when wind is blowing toward **Sensitive Crops and/or Residential Areas**:

Dicamba Tolerant Cotton Sensitive Crop/Residential Area Wind Direction

Weed Response to Postemergence Directed Cotton Herbicides¹

weed Response to Postemergence	Direc	ieu c	JUUII	пеги	ciues	_	1	ı	1		
	Aim	Liberty ²	MSMA	MSMA + Caparol	MSMA + Cobra	MSMA+ Cotoran	MSMA + Direx	MSMA + Layby Pro	MSMA + Suprend	MSMA + Valor	Flexstar GT ³
anoda, spurred	G	P	P	F	F	FG	F	F	F	G	Е
barnyardgrass	P	FG	F	FG	F	F	F	FG	FG	FG	Е
beggarweed, Florida	G	P	P	F	F	FG	F	F	F	G	Е
bermudagrass	P	Р	P	P	Р	P	Р	P	P	P	F
citronmelon	P	G	F	G	G	G	G	G	G	G	Е
cocklebur, common	G	Е	Е	Е	Е	Е	Е	Е	Е	Е	Е
cowpea	G	G	FG	G	FG	G	G	G	G	G	Е
crabgrass	P	FG	F	FG	F	F	F	FG	FG	FG	E
crotalaria, showy	G	E	G	G	G	G	G	G	G	G	E
croton, tropic	G	G	F	G	E	G	G	G	GE	E	E
crowfootgrass	P	FG	F	FG	F	F	F	FG	FG	FG	E
dayflower, Benghal	P	PF	GE	GE	GE	GE	GE	GE	GE	GE	PF
eclipta	G	G	G	G	G	G	E	E	G	E	E
goosegrass	P	F	F	FG	F	F	F	FG	FG	F	E
jimsonweed	G	E	F	G	GE	GE	G	G	G	G	E
johnsongrass, seedling	P	G	F	FG	F	F	F	FG	FG	F	E
johnsongrass, rhizome	P	F	P	P	P	P	P	P	P	P	G
lambsquarters, common	FG	E	P	G	F	G	G	G	G	G	E
morningglory spp.	GE	E	F	E	E	G	GE	GE	E	E	G
nutsedge, purple	P	P	F	F	F	F	F	F	E	FG	FG
nutsedge, yellow	P	P	FG	FG	FG	FG	G	G	E	G	G
panicum, fall	P	FG	F	FG	F	F	F	FG	FG	FG	E
panicum, Texas	P	P	P	F	P	P	P	F	F	PF	E
pigweed spp.	G	G	P	FG	G	FG	GE	GE	GE	G	E
glyphosate-resistant	G	G	P	FG	G	FG	GE	GE	GE	G	G
ALS-resistant	Ğ	Ğ	P	FG	Ğ	FG	GE	GE	GE	G	E
poinsettia, wild	G	PF	PF	PF	G	F	PF	G	P	G	G
purslane, common	P	F	PF	FG	G	FG	G	G	G	G	FG
pusley, Florida	G	F	P	F	F	F	F	F	F	FG	G
ragweed, common	FG	Е	F	Е	Е	GE	Е	Е	Е	GE	Е
redweed (chocolateweed)	G	GE	P	G	GE	FG	GE	GE	G	GE	G
ryegrass, annual	G	FG	P	P	FG	P	GE	GE	P	F	Е
sandbur	Р	FG	F	FG	F	F	F	FG	FG	F	Е
senna, coffee		GE	F	G	F	G	G	G		G	Е
sesbania, hemp	P		P	PF	F	PF	PF			G	GE
sicklepod	P	Е	F	GE	PF	G	GE	GE	Е	GE	Е
sida, prickly	FG	GE	P	GE	GE	FG	GE	GE	GE	GE	G
signalgrass, broadleaf	P	FG	F	FG	F	F	F	FG	FG	F	Е
smartweed, Pennsylvania		GE	P	F	F	G	F	F		G	G
spurge	G	FG	P	G	G	P	G	G	G	G	Е
starbur, bristly		G	PF	G	G	G	G	G	GE	G	GE
velvetleaf	F	G	P	G	G	F	G	G	FG	G	E
vol. corn	P	G	P	FG	FG	FG	G	G	FG	G	E
RR hybrids	P	G	P	FG	FG	FG	G	G	FG	G	F
RR+LL hybrids	P	P	P	FG	FG	FG	G	G	FG	G	F
vol. peanut	P	E	F	F	F	F	G	G	FG	G	F
11/ t- D D-ti F 11tt1 000/					000/ 5		1 70 4	- 000/ 1			.

^{70%; --- =} Insufficient Data.

2Use only on LibertyLink (LL) cotton varieties

3Use only on glyphosate-tolerant (Gly-Tol or Roundup Ready [RR] Flex) cotton varieties.

Weed Response to Postemergence Directed Cotton Herbicides (cont)¹

weed Response to Postemergence	Dire	Lieu	Com	/// //	DIC	lues	COII	<i>y</i>	l		l	HOOD
		\mathbf{L}^2	12		25							HOOD
	Glyphosate ²	Glyphosate + Aim/ET ²	Glyphosate + Caparol ²	Glyphosate + Direx²	Glyphosate + Envoke ²	Glyphosate + Prowl ²	Glyphosate + Staple ²	Glypohsate + Valor ²	Prefix	Reflex	Sequence ²	Paraquat+ Direx
anoda, spurred	Е	Е	Е	Е	Е	Е	Е	Е	P	P	Е	G
barnyardgrass	E	E	E	E	E	E	E	E	P	P	E	G
beggarweed, Florida	Е	Е	Е	Е	Е	Е	Е	Е	G	G	Е	E
bermudagrass	F	F	F	F	F	F	F	F	Р	P	F	Р
citronmelon	GE	GE	GE	GE	Е	GE	Е	Е	G	G	Е	G
cocklebur, common	Е	Е	Е	Е	Е	Е	Е	Е	G	G	Е	G
cowpea	GE	GE	GE	GE	GE	GE	GE	Е	F	F	GE	G
crabgrass	Е	Е	GE	GE	Е	Е	Е	Е	P	P	Е	G
crotalaria, showy	G	G	G	G	G	G	G	G			G	G
croton, tropic	Е	Е	Е	Е	Е	Е	Е	Е			Е	F
crowfootgrass	Е	Е	GE	GE	Е	Е	Е	Е	P	P	Е	G
dayflower, Benghal	PF	GE	FG	FG	PF	PF	FG	GE			PF	G
eclipta	Е	Е	Е	Е	Е	Е	Е	Е	G	G	Е	F
goosegrass	Е	Е	GE	GE	Е	Е	Е	Е	P	P	Е	G
jimsonweed	E	Е	Е	Е	E	Е	Е	Е	G	G	Е	G
johnsongrass, seedling	Е	Е	GE	GE	Е	Е	Е	Е	P	P	Е	G
johnsongrass, rhizome	GE	GE	G	G	Е	GE	GE	GE	P	P	GE	P
lambsquarters, common	G	GE	GE	GE	GE	G	GE	GE	FG	FG	G	F
morningglory, annual	FG	Е	GE	GE	GE	FG	GE	Е	G	G	FG	FG
nutsedge, purple	FG	FG	FG	FG	GE	FG	FG	GE	FG	P	FG	PF
nutsedge, yellow	G	F	F	F	E	G	FG	E	F	P	F	PF
panicum, fall	Е	Е	GE	GE	Е	Е	Е	Е	P	P	Е	G
panicum, Texas	E	Е	GE	GE	Е	Е	Е	Е	P	P	Е	G
pigweed spp.	Е	Е	Е	Е	Е	Е	Е	Е	Е	Е	Е	GE
glyphosate-resistant	P	F	F	G	G	P	G	G	E	E	P	GE
ALS-resistant	Е	Е	Е	Е	E	Е	Е	Е	Е	Е	Е	GE
poinsettia, wild	G	GE	GE	G	E	G	G	GE	G	G	GE	G
purslane, common	F	G	FG	GE	FG	F	FG	GE	Р	P	F	G
pusley, Florida	PF	G	G	G	PF	PF	PF	GE	GE	GE	PF	PF
ragweed, common	E	E	E	E	E	E	E	E	GE	GE	GE	F
redweed (chocolateweed)	GE	GE	GE	GE	GE	GE E	GE	GE	G F	G	GE	FG F
ryegrass, annual	Е	Е	E	E	E		Е	E	P	F P	E	
sandbur, field senna, coffee	E E	E E	GE E	GE E	E E	E E	E E	E E	FG	FG	E GE	G F
sesbania, hemp	F	GE	GE	FG	FG	F	GE	FG	GE	GE	G	F
sicklepod	E	E	E	E	E	E	E	E	FG	FG	E	GE
sida, prickly	FG	FG	G	G	FG	FG	G	GE	FG	FG	FG	PF
signalgrass, broadleaf	E	E	GE	GE	E	E	E	E	P	P	E	GE
smartweed, Pennsylvania	G	GE	G	G	E	G	E	G			G	G
spurge	G	GE	G	GE	G	G	G	G	G	G	G	G
starbur, bristly	GE	GE	GE	GE	GE	GE	GE	GE			GE	E
velvetleaf	E	E	E	E	E	E	E	E	PF	PF	E	
vol. corn	E	E	E	E	E	E	E	E	FG	F	E	F
RR hybrids	FG	FG	FG	FG	GE	FG	FG	GE	FG	F	FG	F
RR+LL hybrids	FG	FG	FG	FG	GE	FG	FG	GE	FG	F	FG	F
vol. peanut	G	GE	G	G	FG	FG	F	FG	P	P	G	P
		_										

¹Key to Response Ratings: E = excellent control, 90% or better; G = good control, 80 to 90%; F = fair control, 70 to 80%; P = poor control, less than

^{70%; --- =} Insufficient Data.
²Use only on glyphosate-tolerant (Gly-Tol or Roundup Ready [RR] Flex) cotton varieties

³Use only on Bollgard II XtendFlex cotton varieties

Herbicide	Rate/A	cre Broadcast	Mode of Action	Preharvest	Restricted Entry
nerbicide	Formulation	Active Ingredient	Mode of Action	Interval	Interval
Aim 2EC	1.0-1.6 fl oz			7 days	12 hours
(carfentrazone)		0.013-0.025 lb	14		

Aim 1.9EW

Comments: Apply AIM at 1.0-1.6 oz/A when cotton is a minimum of 6" tall (if less than 5-6 nodes, use a hooded sprayer) and where a sufficient height differential exists between crop and weed (3-4"). Care must be taken to ensure that no spray contacts green foliage or unbarked stem; otherwise, severe crop injury may occur. For best performance, apply to actively growing weeds less than 4" tall. Coverage is essential for good control. Add COC 1 gal or NIS at 2 pt/100 gallons of spray solution. For additional control of broadleaf and grass weeds, AIM may be tank mixed with other herbicides labeled for cotton post-directed and layby applications.

Caparol 4L	1.3-2.4 pt			 12 hours
(prometryn)	_	0.65-1.2 lb	5	

Comments: Apply CAPAROL at 1.3 pt/A when cotton is 6 inches tall and up to 2.4 pt/A when cotton is at least 12" tall before weeds are 2 inches in height. Add NIS at 2 qt/100 gal of spray solution. Tank mix partners may include GLYPHOSATE, MSMA, or GRAMOXONE (hooded applicatations only).

Cobra 2EC	6.0-12.5 fl oz			70 days	12 hours
(lactofen)		0.094-0.195 lb	14		

Comments: Apply COBRA when cotton is 6" tall and where sufficient height differential exists between crop and weed (3-4"). Direct spray to the lower 2 inches of the cotton stem to avoid injury. Apply when weeds are small and actively growing. Adjust nozzles to ensure full coverage of target weeds. Do not apply more than 25 fl oz/A of COBRA per year. Do not apply more than 2 applications of COBRA per season. Do not apply a sequential application of COBRA within 14 days of first application. Tank mix partners may include MSMA or DIURON. **Rainfast interval =30 minutes.**

Catavan Al	2040			(O davia	24 h a
Cotoran 4L	2.0-4.0 pt			60 days	24 hours
(fluometuron)		1.0-2.0 lb	7		

Comments: Apply COTORAN at 2.0-4.0 pt/A (depending on soil texture) when cotton is at least 3" tall. Add surfactant at 2 qt/100 gal of spray solution. Tank mix partners may include PYRIMAX, PARALLEL PCS, and MSMA.

Diuron 4F	1.0-1.5 pt			 12 hours
(diuron)	_	0.4-1.2 lb	7	

Comments: Apply DIREX at 1.0-1.5 pt/A when cotton is at least 6 inches tall (1.0 pt/A on 6-8" tall cotton and 1.5 pt/A on cotton that is 8-12" tall). For enhanced control of emerged weeds, tank mix with MSMA, GLYPHOSATE, or GRAMOXONE (hooded only).

Dual Magnum 7.62 EC	1.0-1.33 qt			80 days	24 hours
(s-metolachlor)		0.95-1.27 lb	15		

Comments: Apply DUALMAGNUM at 1.0-1.33 pt/A when cotton is at least 3 inches tall. For enhanced control of emerged weeds, tank mix with MSMA, GLYPHOSATE, CAPAROL or COTORAN.

Herbicide	Rate/A	Rate/Acre Broadcast		Preharvest	Restricted Entry
nerbicide	Formulation	Active Ingredient	Mode of Action	Interval	Interval
ET 0.208EC (pyraflufen ethyl)	0.5-1.0 fl oz	0.0008-0.0016 lb	14	7 days	12 hours
ET X 0.338EC	0.3-0.6 fl oz				

Comments: Apply ET at 0.5-1.0 fl oz/A or ET X at 0.3-0.6 fl oz/A when cotton is at least 18" tall and has a minimum of 3" of stem bark. Apply when weeds are less than 4" tall. Avoid contact with desirable foliage. Allow a minimum of 30 days between applications. **Rainfast interval = N/A**

Envoke	0.1-0.2 oz			60 days	12 hours
(trifloxysulfuron)		0.0047-0.0094 lb	2		

Comments: Apply ENVOKE at 0.1-0.2 oz/A when cotton at least 6" tall through layby. For control of emerged weeds (use higher rate for larger weeds; max 4" tall). Add NIS at 2 qt or COC at 1 gal/100 gal of spray solution. **Rainfast interval = 3 hours.**

Resistance Management: *Make only one application of a group 2 containing herbicide per growing season.*

Fierce 76WDG	3.0 oz			60 days	12 hours
(flumioxazin		0.063 lb	14		
+		+			
pyroxasulfone)		0.080 lb	15		
Fierce EZ 2.04SC	6.0 fl. oz				

Comments: Apply FIERCE at 3.0 oz/A when cotton is at least 6" tall with a directed shielded sprayer. For layby timings, FIERCE applied when cotton is at least 18" tall and should be directed at the lower 2 inches of the cotton stem to avoid injury. FIERCE should be tank mixed with MSMA, DIURON, or GLYPHOSATE to control emerged weeds. Add NIS at 1 qt per 100 gal of spray solution. Do not apply more than 3 oz/A of FIERCE during a single application. Do not apply more 6 oz/A during a single growing season. Do not make a sequential application of FIERCE within 30 days of the first application of FIERCE. **Rainfast interval = 1 hour.**

Flexstar GT 3.5SL	3.5 pt			70 days	24 hours
(fomesafen		0.25 lb	14		
+		+			
glyphosate)		0.99 lb ae	9		

Comments: USE ONLY ON COTTON VARIETIES DESIGNATED AS ROUNDUP READY FLEX! For directed applications, apply FLEXSTAR GT to cotton at least 6" tall. Apply FLEXSTAR GT to cotton at least 18" tall with 4" of bark at the base of the plant at layby. Care must be taken so that no spray contacts green foliage or unbarked stem; otherwise, severe crop injury may occur. Apply FLEXSTAR GT when weeds are small (2-4 cotyledon stage for broadleaf weeds) and if activated by rainfall will provide residual weed control. Do not apply more than 3.5 pt/A of FLEXSTAR GT per postemergence directed application per year. Tank mix partners may include any herbicide labeled for postemergence directed applications in cotton. **Rainfast interval = 1 hour.**

Resistance Management: Make only <u>one</u> application of a group 14 containing herbicide per growing season.

Herbicide	Rate/Acre Broadcast		Mode of Action	Preharvest	Restricted Entry
	Formulation	Active Ingredient	Mode of Action	Interval	Interval
Glyphosate acid equivalent (ae)			9	7 days	4 hours

4.5 lb ae/gal 22-32 fl oz 0.75-1.12 lb ae

Comments: USE ONLY ON COTTON VARIETIES DESIGNATED AS ROUNDUP READY FLEX! Apply 0.63 to 1.12 lb ae/A from cracking until 7 days before harvest. Controls annual grasses and broadleaves. Direct spray allows better contact with weeds under the cotton canopy. Best results are obtained when weeds are less than 3" tall. Consult label for maximum application rates allowed during the season. Tank mixes with GLYPHOSATE labeled for post-directed applications to ROUNDUP READY FLEX cotton varieties include AIM, CAPAROL, DIREX, DUAL MAGNUM, DUAL II MAGNUM, ENVOKE, PARRLAY, STAPLE, VALOR, WARRANT, and PENDIMETHALIN. See tank mix partner labels for more information. Rainfast interval = heavy rainfall soon after application may wash product off of the foliage and a repeat application may be needed to ensure adequate weed control (suggest 1 hour).

Resistance Management: Glyphosate-resistant (Group 9) Palmer amaranth is spreading rapidly throughout South Carolina. Continued reliance on glyphosate-only programs will enhance selection and spread of resistant biotypes. Tank mixing glyphosate with other chemistries must be utilized.

Goal 2XL (oxyflourfen)	1.0-2.0 pt	0.25-0.5 lb	14	90 days	24 hours
GoalTender	0.5-1.0 pt				

Comments: Apply GOAL/GOALTENDER when cotton is 6 to 8 inches tall. Apply when weeds are small and actively growing preferably when there are not more than 4 true leaves present. Adjust nozzles to ensure full coverage of target weeds. Do not use hollow cone nozzles. Use a minimum of 20 GPA spray volume. Do not apply more than 0.5 lb ai/A of oxyflourfen per season. GOAL/GOALTENDER may be tank mixed with other herbicides registered for postemergence use in cotton.

Resistance Management: *Make only one application of a group 14 containing herbicide per growing season.*

Layby Pro 4L	1.0-2.0 pt		76 days	24 hours
(linuron	0.25-0.5	lb 7		
+	+			
diuron)	0.25-0.5	lb 7		

Comments: Apply LAYBY PRO at 1.0-1.5 pt/A when cotton at least 8" tall and 1.6-2.0 pt/A when cotton greater than 15" tall. For control of emerged weeds (use higher rate for larger weeds; max 4" tall). Add NIS at 2 qt or COC at 1 gal/100 gal of spray solution. **Rainfast interval = 2 hours.**

Liberty 280 2.34SL	29-43 fl oz			70 days	12 hours
(glufosinate)		0.53-0.79 lb	10		

Interline 2.34 SL

Comments: USE ONLY ON COTTON VARIETIES DESIGNATED AS LIBERTY-LINK! Apply LIBERTY at 29 oz/A as a directed application when cotton canopy prevents spray from reaching weeds below. Do not exceed 87 oz/A per season (up to three 29 oz/A applications). If weather conditions prevent a timely 1st application, then LIBERTY may be applied up to 43 oz/A to control larger weeds. If more than 29 oz/A are used in any single application, seasonal total may not exceed 72 oz/A including all application timings. Controls annual grasses and broadleaves. Direct spray allows better contact with weeds under the cotton canopy. Best results are obtained when weeds are less than 3" tall. Direct spray to the lower third of the cotton plant. Add AMS at 3 lb/A to the spray solution. For residual control of weeds, tank mix DUAL MAGNUM, WARRANT, or STAPLE. Rainfast interval = 4 hours.

Herbicide	Rate/Acre Broadcast		Mode of Action	Preharvest	Restricted Entry
	Formulation	Active Ingredient	Mode of Action	Interval	Interval
MSMA 6L	2.67 pt	2.0 lb	17		12 hours

Comments: Apply MSMA when cotton is 3" tall up to first bloom. Do not apply after first bloom. A slight burning or reddish discoloration of the foliage may occur after application; however, cotton plants will develop normally. Add surfactant at 2 qt/100 gal to the spray solution. Do not apply more than 4 lb ai/A of MSMA. **Rainfast interval = 2 hours.**

Prefix 5.29EC	2.0-2.33 pt		80 days	24 hours
(s-metolachlor	1.09-1.26 lb	15		
+	+			
fomesafen)	0.24-0.28 lb	14		

Comments: For directed applications, apply PREFIX to cotton at least 6" tall. Apply PREFIX to cotton at least 18" tall with 4" of bark at the base of the plant at layby. Care must be taken so that no spray contacts green foliage or unbarked stem; otherwise, severe crop injury may occur. PREFIX will control small emerged weeds (2-4 cotyledons for broadleaf weeds) and if activated by rainfall within 7-10 days will provide residual weed control. Add NIS at 1-2 qt or COC at 1 gal/100 gallons of spray solution. Do not apply more than 2.33 pt/A of PREFIX per season. Do not add liquid nitrogen to PREFIX tank mixes in cotton. Tank mix partners may include CAPAROL, DSMA, DIREX, ENVOKE, KARMEX, LAYBY PRO, MSMA, GLYPHOSATE (glyphosate-tolerant cotton varieties only), and SUPREND. **Rainfast interval = N/A.**

Resistance Management: Make only <u>one</u> application of a group 14 containing herbicide per growing season.

Prowl H20 3.8CS (pendimethalin)	1.0-2.0 pt	0.48-0.95 lb	3	60 days	24 hours
Prowl 3.3EC	1.2-2.4 pt				

Comments: Apply PROWL directly to the soil between rows as a directed spray following the last cultivation. Layby applications can be applied in cotton previously treated with PROWL. However, the total amount of PROWL applied per acre per season cannot exceed the highest label rate of PROWL for the given soil type. Controls Palmer amaranth (*glyphosate- and ALS-resistant biotypes*), common lambsquarters, Florida pusley, and crabgrass. **Note:** *If your field has a history of poor Palmer amaranth control with yellow herbicides, consider alternative soil residual partner for GLYPHOSATE* (i.e., DUAL or WARRANT). **Rainfast interval = N/A.**

Sequence 5.25SL	2.5 pt			50 days	24 hours
(glyphosate		0.75 lb ae	9		
+ s-metolachlor)		0.94 lb	15		

Comments: USE ONLY ON COTTON VARIETIES DESIGNATED AS ROUNDUP READY FLEX! Apply SEQUENCE at 2.5 pt/A up to 12" tall cotton (10 leaf stage). Do not apply later in cotton development as severe injury, including yield loss, may occur. Controls annual grasses and broadleaves. Best results are obtained when weeds are less than 3" tall. Do not exceed 3.5 pt/A of Sequence per season. Can be tank mixed with CENTRIC or KARATE insecticides. **Rainfast interval = heavy rainfall shortly after application require retreatment.**

Herbicide	Rate/A	Rate/Acre Broadcast		Preharvest	Restricted Entry
Herbiciae	Formulation	Active Ingredient	Mode of Action	Interval	Interval
Suprend 80WDG	1.0-1.5 lb			60 days	12 hours
(prometryn		0.79-1.18 lb	7	·	
+		+			
trifloxysulfuron)		0.007-0.0105 lb	2		

Comments: Apply SUPREND at 1.0-1.5 lb/A when cotton is at least 6" tall. For control of emerged weeds (use higher rate for larger weeds; less than 6" tall). Add surfactant at 2 qt/100 gal to the spray solution. Do not tank mix SUPREND with MALATHION, PROFENFOS, DENIM, ACEPHATE, BIDRIN, CAPTURE, KARATE or unacceptable crop injury may occur. Do not exceed 0.0188 lb ai/A of trifloxysulfuron per year. **Rainfast interval = 3 hours.**

Resistance Management: *Make only one application of a group 2 containing herbicide per growing season.*

Valor SX 51WDG	1.0-2.0 oz			21 days	12 hours
(flumioxazin)		0.032-0.064 lb	14		

Comments: Apply VALOR SX at 2 oz/A when cotton is at least 18" tall as a direct spray to contact only lower 2" of bark on stem (no spray contacts green foliage or unbarked stem). Do not apply MSMA after first bloom. Add NIS at 1 qt/100 gal of spray solution. Do not use COC, MSO, organo-silicone adjuvants, or any adjuvant containing any of these. **Rainfast interval = 2 hours.**

Resistance Management: Make only <u>one</u> application of a group 14 containing herbicide per growing season.

Warrant 3.0ME	1.5-2.0 qt			 12 hours
(acetochlor)		1.125 lb	15	

Comments: Apply WARRANT postemergence directed from 5-6 leaf stage until cotton reaches first bloom. Provides residual control of small seeded broadleaves and grasses. Do not exceed 4.0 qt/A of WARRANT per season. Tank mix with GLYPHOSATE (use only on ROUNDUP READY FLEX varieties) or LIBERTY (use only on LIBERTY LINK varieties) for control of existing weeds. Do not apply WARRANT using a sprayable fluid fertilizer as the carrier because of severe crop injury may occur. Do not apply WARRANT to the following soils within 50ft of any well where depth to ground water is 30 feet or less: sands with less than 3% organic matter; loamy sands with less than 2% organic matter; or sandy loams with less than 1% organic matter.

Hooded Sprayer Herbicides for Weed Management in Cotton

Herbicide	Rate/A	Rate/Acre Broadcast		Preharvest	Restricted
	Formulation	Active Ingredient	Mode of Action	Interval	Entry Interval
ET 0.208EC (pyraflufen ethyl)	0.5-1.0 fl oz	0.0008-0.0033 lb	14	7 days	12 hours
ET X 0.335EC	0.3-1.25 fl oz				

Comments: Apply ET at 0.5-1.0 fl oz/A or ETX at 0.3-1.25 fl oz/A when cotton is 18 inches or more and has a least 3 inches of stem bark using hooded ground equipment only. Apply when weeds are less than 4" tall. Avoid contact with desirable foliage. Allow a minimum of 30 days between applications. Do not exceed 0.0033 lb ai PYRAFLUFEN ETHYL per season.

Fierce 76WDG	3.0 oz			60 days	12 hours
(flumioxazin		0.063 lb	14		
+		+			
pyroxasulfone)		0.080 lb	15		

Comments: Apply FIERCE at 3.0 oz/A when cotton is at least 6" tall with a hooded sprayer. FIERCE should be tank mixed with MSMA, DIURON, or GLYPHOSATE to control emerged weeds. Add NIS at 1 qt per 100 gal of spray solution. Do not apply more than 3 oz/A of FIERCE during a single application. Do not apply more 6 oz/A during a single growing season. Do not make a sequential application of FIERCE within 30 days of the first application of FIERCE. **Rainfast interval = 1 hour**

Flexstar GT 3.5SL	3.5 pt			70 days	24 hours
(fomesafen	•	0.25 lb	14	·	
+		+			
glyphosate)		0.99 lb ae	9		

Comments: For hooded or shielded sprayer applications, apply FLEXSTAR GT to cotton at least 6" tall. Care must be taken so that no spray contacts green foliage or unbarked stem; otherwise, severe crop injury may occur. Apply FLEXSTAR GT when weeds are small (2-4 cotyledon stage for broadleaf weeds) and if activated by rainfall will provide residual weed control. Adjust nozzles to ensure full coverage of target weeds. Do not apply more than 3.5 pt/A of FLEXSTAR GT per postemergence directed application per year. Tank mix partners may include any herbicide labeled for postemergence directed applications in cotton. **Rainfast interval = 1 hour.**

Resistance Management: *Make only one* application of a group 14 containing herbicide per growing season.

Glyphosate acid equivalent (ae)			9	7 days	12 hours
4.5 lb ae/gal	22 fl oz	0.75 lb ae			

Comments: Hoods should be kept as close to the ground as possible in conventional and non-Roundup Ready cotton varieties. Do not allow the spray to contact stems or foliage of non-Roundup Ready cotton. Apply in 5 -10 GPA at a maximum of 25 PSI. Do not exceed 5 MPH. Cotton should be at least 8" tall. See GLYPHOSATE product label for adjuvant recommendation. Tank mixes with CAPAROL, DIREX, ENVOKE, LAYBY PRO, STAPLE, PROWL, and VALOR will enhance residual weed control. **Rainfast interval = heavy rainfall soon after application may wash product off of the foliage and a repeat application may be needed to ensure adequate weed control (suggest 1 hour).**

Resistance Management: Glyphosate-resistant Palmer amaranth is spreading rapidly throughout South Carolina. Continued reliance on glyphosate-only programs will enhance selection and spread of resistant biotypes. Tank mixing glyphosate with other chemistries must be used.

Hooded Sprayer Herbicides for Weed Management in Cotton (cont)

Hawkiaida	Rate/Acre Broadcast		Made of Astion	Preharvest	Restricted
Herbicide	Formulation	Active Ingredient	Mode of Action	Interval	Entry Interval
Paraquat 2S	1.2-2.0 pt	0.3-0.5 lb	22	15 days	24 hours
Paraquat 3S	0.8-1.3 pt	0.3-0.49 lb			

Comments: Hoods should be kept as close to the ground as possible. Do not allow the spray to contact stems or foliage of cotton. Apply in a minimum of 10 GPA at a maximum of 25 PSI. Do not exceed 5 MPH. Cotton should be at least 8" tall. Add NIS at 2 pt or COC at 1 gal/100 gal of spray solution. Allow 14 days between multiple applications. CAPAROL or DIREX may be tank mixed with GRAMOXONE and will enhance residual weed control. **Rainfast interval = 30 minutes.**

Liberty 280 2.34SL	29-43 fl oz			70 days	12 hours
(glufosinate)		0.53-0.79 lb	10		

Interline 2.34SL

Comments: Hoods should be kept as close to the ground as possible in conventional and non-Liberty-Link cotton varieties. Do not allow the spray to contact stems or foliage of cotton. Apply in a minimum of 15 GPA at a maximum of 25 PSI. Do not exceed 5 MPH. Apply LIBERTY at 29-43 oz/A as a hooded application when cotton canopy prevents spray from reaching weeds below. Cotton should be at least 8" tall. Do not exceed 87 oz/A per season from all application sources. Add AMS at 3 lb/A to the spray solution. For non-Liberty-Link varieties, Tank mix partners for hooded applications of LIBERTY include AIM, CAPAROL, COTORAN, DIREX, DUAL MAGNUM, GLYPHOSATE, KARMEX, PENDIMAX, PROWL, SELECT MAX, and STAPLE. **Rainfast interval = 4 hours.**

Prefix 5.29EC	2.0-2.33 pt			80 days	24 hours
(s-metolachlor	_	1.09-1.26 lb	15		
+		+			
fomesafen)		0.24-0.28 lb	14		

Comments: For hooded or shielded sprayer applications, apply PREFIX to cotton at least 6" tall. Care must be taken so that no spray contacts green foliage or unbarked stem; otherwise, severe crop injury may occur. PREFIX will control small emerged weeds (2-4 cotyledons for broadleaf weeds) and if activated by rainfall within 7-10 days will provide residual weed control. Add NIS at 1-2 qt or COC at 1 gal/100 gallons of spray solution. Do not apply more than 2.33 pt/A of PREFIX per season. Tank mix partners include CAPAROL, DSMA, DIREX, ENVOKE, KARMEX, LAYBY PRO, MSMA, GLYPHOSATE (glyphosate-tolerant cotton varieties only), and SUPREND. Rainfast period = N/A (suggest 1 hour)

Resistance Management: Make only <u>one</u> application of a group 14 containing herbicide per growing season.

Harvest Aids for Cotton

Herbicide	Rate/A	cre Broadcast	Mode of Action	Preharvest	Restricted
nerbicide	Formulation	Active Ingredient	Mode of Action	Interval	Entry Interval
Aim 2 EC	1.6 fl oz			7 days	12 hours
(carfentrazone)		0.025 lb	14		

Aim 1.9 EW

Comments: Apply AIM up to 1.6 oz/A after 60 to 70% of the bolls are open. Use a minimum of 10 gallons per acre for ground applications and 5 gallons per acre for aerial applications. Coverage is essential for good defoliation. A repeat application of up to 1.6 oz/A is allowed if foliage is remaining or regrowth is occurring. Dense canopy, large plant sizes, and environmental conditions non-conducive to complete plant coverage may reduce initial application performance and increase need for a second application. AIM may be tank mixed with PREP, FINISH, DEF, DROPP, FOLEX, HARVADE, GINSTAR, COTTONQUIK, or other registered cotton harvest aid products. Do not apply more than 3.2 oz/A per season as a harvest aid. Add a NIS a 0.25% v/v (warmer periods of defoliation) or COC at 1 gal per 100 gal (cooler periods of defoliation). **Rainfast interval = 6-8 hours.**

ET 0.208 EC	1.5-2.75 fl oz			7 days	12 hours
(pyraflufen ethyl)		0.0024-0.0045 lb	14		

Comments: Apply ET up to 2.75 oz/A when bolls are 60% open. Use a minimum of 20 gallons per acre for ground applications or 5 gallons per acre for aerial applications. Coverage is essential for good defoliation. Adequate defoliation is generally achieved within 7 to 14 days after application. A repeat application of up to 2.75 oz/A is allowed if foliage is remaining or regrowth is occurring. Do not exceed 2 applications or 5.5 oz/A of ET for defoliation of cotton. Applications must be made a minimum of 7 days apart. ET may be tank mixed with COTTONQUIK, CYCLONE, DEF, DROPP, FINISH, FOLEX, GINSTAR, PREP, GRAMOXONE, and/or GLYPHOSATE. **Rainfast interval = 1 hour.**

Glyphosate	9	7 days	12 hours
acid equivalent (ae)			

4.5 lb ae/gal 22-44 fl oz 0.75-1.5 lb ae

Comments: Apply GLYPHOSATE after 60% of the bolls are open (non-Roundup Ready cotton). Can be tank mixed with some defoliants; see labels for details. Apply to Roundup Ready cotton varieties after 20% cracked boll stage or to Roundup Ready FLEX cotton up to 7 days before harvest. Do not apply GLYPHOSATE to cotton grown for seed as a reduction in vigor or germination may occur. Rainfast interval = heavy rainfall soon after application may wash product off the foliage and a repeat application may be needed to ensure adequate weed control (suggest 1 hour).

Paraquat 2S	8.0 fl oz			7 days	12 hours
		0.13 lb	22		
Paraquat 3S	5.4 fl oz				

Comments: Defoliate cotton as normal. After at least 75-80% of bolls are open, the remaining bolls expected to be harvested are mature, and most of the cotton leaves have dropped, apply GRAMOXONE in a minimum of 20 GPA and add 1 pt NIS per 100 gal of spray solution. **Rainfast interval = 30 minutes.**

COTTON INSECT MANAGEMENT

Jeremy K. Greene, Research/Extension Entomologist

Insect pests are major limiting factors in producing cotton in South Carolina. Hundreds of species of insects may be found in cotton, but only a limited number of those species are economically important. A cotton scout must be able to identify the damaging species of insects, as well as the common beneficial arthropods. A good scouting program is still the first line of defense against insect pests in cotton. There are many valid techniques that can be used to assess the impact of insects in a field of cotton. The following information is intended to serve as a guide for use in monitoring and controlling infestations of pestiferous insects in cotton. Insecticide treatments should only be applied when numbers of insect pests reach levels that correspond to economic thresholds. Avoid treating infestations that are below thresholds because unnecessary disruptions to populations of beneficial species often result in plant injury by other insect pests.

Since 1996, cotton growers in South Carolina have planted cotton varieties protected from tobacco budworm and bollworm by genes derived from the bacterium, *Bacillus thuringiensis* (Bt). Genes transferred from Bt to cotton enable plants to produce proteins toxic to caterpillars. Cells of leaves, stems, squares, blooms and bolls of these genetically engineered cotton plants contain the toxin. When caterpillars eat the proteins, their digestive enzymes activate the toxic form of the protein. The proteins bind to receptors on the lining of the insect gut, and cells are ruptured. The poisoned insects stop feeding within a few hours and die within 2 or 3 days if the dose is sufficiently high. Varieties with single-gene (first-generation) Bt technology provided excellent control (virtually 100%) of tobacco budworm and fair-to-good (about 60 to 90%) control of bollworm over the years (1996-2010). In South Carolina, there was insufficient control of bollworm with single-gene Bt cotton alone, and supplemental applications of insecticides were needed to prevent economic damage.

Thresholds for bollworm in first-generation Bt cotton were developed in response to observations that many problems with bollworm occurred in fields of Bt cotton where there had been moderate to high levels of eggs. For this reason, thresholds were adopted that called for insecticide treatments when numbers of eggs and small larvae were excessive, especially if scouts would be unable to get back within a few days to assess infestations of larvae. An egg threshold of 75 eggs per 100 plants was instituted in the 1997 crop year, along with a threshold of 30 small worms per 100 plants. Square damage has been a poorer indicator of economic damage in Bt cotton, as most surviving larvae have been found in association with bolls and attached dried blooms (commonly called "bloom tags"). Researchers have shown that Bt toxins are apparently expressed in lower concentrations in blooms, pollen, and dried bloom tags, creating a window of opportunity for small bollworms. If small larvae can survive and grow for several days, they are not likely to be killed by Bt toxins.

Availability of Bt technologies changed on 30 September 2009 when the last opportunity to purchase first-generation Bt cotton (Bollgard varieties – for example DP555BR) for planting during the 2010 season expired (i.e. the phasing out of single-gene Bt varieties). Since 2011, 100% of the cotton acreage in South Carolina has been planted to varieties containing two or three Bt genes for production of toxic proteins. Research has shown that, when additional genes are added that produce supplementary toxic proteins, effectiveness against lepidopteran pests such as bollworms, armyworms, and soybean loopers increases.

Cotton with Bt technology has many potential benefits in terms of insect control, but there will continue to be potential problems with stink bugs and other arthropod pests that are not controlled by Bt toxins and that benefit from reduced use of insecticides. Although Bt cotton has offered good-to-excellent control of important caterpillar pests, the best way to maximize benefits of planting transgenic Bt cotton is to scout vigilantly for pests, allowing properly timed sprays when necessary and detecting additional potential shifts in species importance. Researchers with Clemson University will continue to evaluate insect pest thresholds and control methods with new transgenic varieties, and adjustments will be made to recommendations as deemed appropriate.

INSECT PESTS

Thrips feed on leaves and terminals of seedling plants, thereby stunting growth and delaying maturity. Damaged leaves appear crinkled on top, and lower surfaces will often have a silvery sheen. Leaf margins become cupped and terminal buds may be destroyed. Tobacco thrips, *Frankliniella fusca*, is the predominant species encountered in cotton in South Carolina.

Aphids typically infest plant terminals and uppermost leaves initially. These soft-bodied insects have piercing-sucking mouthparts that are used to suck plant juices from leaves and stems. Heavy infestations on the undersides of leaves produce wilting and cause the leaf margins to curl toward the ground. A parasitic wasp and a fungus, *Neozygites fresenii*, often provide some control of aphids. **Whiteflies** can also damage cotton by sucking plant fluids, but this happens very rarely in South Carolina. These insects are generally controlled by naturally occurring beneficial arthropods before their damage can reduce yields. Both aphids and whiteflies excrete a substance with a high sugar content referred to as honeydew. Heavy infestations of aphids or whiteflies can produce large amounts of honeydew, thereby coating lower leaves, and giving them a shiny appearance. After mature bolls have opened, honeydew may produce sticky lint. Honeydew may also serve as a substrate for the growth of a sooty mold, which stains lint and reduces color grade.

Plant bugs (tarnished plant bug and cotton fleahopper) infrequently cause problems in June and July. Tarnished plant bugs may also puncture small bolls, inflicting damage symptoms similar to that caused by stink bugs. Adults of both species of plant bugs move to cotton from wild host plants. *Lygus* bugs develop in wild hosts such as aster, blue vervain, and fleabane, while fleahoppers are fond of tropic croton and primrose. Both adults and nymphs feed on small squares and other tender plant parts.

Tobacco budworm was a major pest of cotton before Bt cotton was commercially available in 1996. Now, 100% control is achieved with Bt cotton. Historically, most problems with tobacco budworms occurred in the Coastal Plain from moths that deposited eggs during June (pre-bloom). However, in recent years, populations of tobacco budworm have been detected in early July. Tobacco budworm and bollworm are often called the bollworm/budworm complex because they will often be present in the same field, they eat the same plant structures, and they are morphologically quite similar as larvae. Before first bloom, in non-Bt cotton, fields should be treated when 15 or more small (<0.25 inch) larvae or 20 damaged squares are found per 100 plants. After first bloom, in non-Bt cotton that has not been treated previously, insecticide should be applied at 20 or more eggs, 3 small larvae, or 5% damaged squares per 100 plants. Tobacco budworms have been documented to be resistant to multiple insecticide classes, so insecticide choices are limited in non-Bt cotton. Pyrethroid-resistant tobacco budworms occur in cotton in South Carolina and should be considered resistant to that class of chemistry.

Bollworm (corn earworm) is a key insect pest of cotton in South Carolina because it will infest most fields in the state every year. Infestations are most likely to occur in July after moths that have emerged from corn fields begin to deposit eggs on cotton plants. In the Coastal-Plain region, moth flights will usually begin within the period from 6 to 20 July, with the earliest flights occurring in the Savannah Valley area. Bollworms have generally been less of a threat in the Piedmont region, where infestations generally don't materialize before the last week in July. Insecticide applications will be triggered when numbers of eggs, larvae, or damage reach economic levels (economic thresholds). Scouting for eggs and hatching larvae is a responsibility of a cotton scout. After bollworm moths have deposited their eggs on cotton plants, the eggs will hatch in about three days. Eggs are deposited singly and generally on the upper leaf surfaces near plant terminals. By mid-July or later, moths may deposit a higher percentage of eggs lower on the plants on leaves, squares, stems, and even blooms or dried blooms (bloom tags). Scouts should check whole plants for bollworm eggs and larvae and examine the following fruiting forms on each plant: a white bloom, a pink bloom and the two smallest bolls. Remove bloom tags to look for damage on the tips of small bolls where bollworm larvae often gain entry. Historically, in first-generation Bt cotton, an insecticide treatment was recommended when 30 or more small (<0.25 inch in length) larvae were found per 100 plants, and the threshold for bollworms that were not controlled with Bt cotton (commonly called "escaped worm threshold") was three larger (>0.25 inch in length) larvae per 100 plants or 5% damaged bolls. Treatment thresholds for bollworm in second-generation Bt cotton are to consider intervention when egg numbers approach 75-100 per 100 plants for consecutive weeks, when three large (≥ 0.25 inch in length) larvae are found per 100 plants, or when 5% of bolls are damaged by bollworm. After first bloom, in non-Bt cotton, insecticide should be applied at 20 or more eggs, 3 small larvae, or 5% damaged squares per 100 plants. Cotton fields should be checked at least once a week, from seedling emergence through the first week in July. More frequent scouting is recommended from early July through mid August, primarily to detect hatch-out of bollworm larvae. Thereafter, weekly field visits should continue until most plants have reached a stage of maturity considered relatively safe from insect damage.

In 1996 pyrethroid-resistant bollworms were found in cotton fields in Hampton County near Estill, SC. Vial tests conducted with moths trapped in the Savannah Valley in 1997 confirmed the presence of resistance. Also, pyrethroid resistance was confirmed from fields in Orangeburg and Calhoun Counties in August of 1997. Both of these fields were characterized by the presence of numerous large bollworms following multiple applications of pyrethroids. Pyrethroid resistance was documented in five locations below the lakes in 1998 from bollworms collected in fields where there had been control problems. Recent studies have shown that rates of survival shown by bollworm in adult vial tests and reported from confirmed field collections after exposure to pyrethroids are increasing, indicating that pyrethroid-resistance genes are still present. Efforts to monitor pyrethroid resistance will continue, but rotation of insecticide class is recommended as part of a resistance management approach. Avoiding consecutive applications of pyrethroids for bollworm would be one possible tactic to delay development of resistance. See detailed recommendations for bollworm insecticides that can be used as alternatives to pyrethroids.

Beet and fall armyworms usually do not occur until late July or early August, as neither species is known to overwinter in South Carolina. Moths of both species lay eggs in masses of 80 to 100 on the undersides of leaves. Newly emerged fall armyworms (first instars) tend to feed singly on the younger growth within the middle portion of a plant. Small beet armyworms are gregarious, and will feed in clusters on the undersides of leaves through third instars. When small larvae feed on the inner surfaces of square bracts, the etchings will be visible externally. Fall armyworms are often found in blooms, where they feed on floral tissue and pollen. Like bollworms, fall armyworms will eventually damage larger bolls. Beet armyworms feed on squares and blooms, but they usually do not bore into bolls. Large beet armyworms are capable of completely defoliating non-*Bt* cotton plants. Second- and third-generation Bt cotton varieties do a very good job in controlling armyworms, but they are not immune from injury, and subtle differences in efficacy exist among the technologies (see GENETIC INSECT CONTROL below).

Spider mites are occasionally a problem in South Carolina cotton. Infestations of mites are often flared by extremely hot and dry weather conditions. Applications of insecticides (e.g. acephate) for other pests can also flare infestations of spider mites by reducing the numbers of beneficial arthropods that prey upon them. Initial infestations occur from spider mites moving from wild host plants or other crops into border rows of cotton. White-to-yellow speckling on the upper surfaces of leaves (in proximity to petiole attachment) will be the first indication of a mite infestation. As mites continue to feed on the undersides of leaves, the upper surfaces will become reddened. Early recognition of these symptoms and spot treating infested areas will often prevent spider mites from spreading throughout a field.

Stink bugs have piercing-sucking mouthparts that they use to pierce small bolls and suck sap from the seeds. Seed coats more or less collapse, and the attached lint often acquires a yellowish to brownish colored stain. Small, warty growths on the inside of a boll wall will generally mark the points of penetration. Warts typically form within 48 hours after penetration. Water-soaked lesions are signs of more recent penetrations, where warts may not have had time to develop. Warts may never develop when a stink bug penetrates the boll wall, fails to find a seed, and then quickly withdraws its beak. Furthermore, warts do not form on bolls that have reached full size. Damaged bolls may open prematurely or become hard-locked. Usually only one or two locks will be damaged, but occasionally, if infestations are heavy, bolls may be completely hard locked. Boll damage is the main criterion used to evaluate infestations of stink bugs. A scout should randomly select 25 or more quarter-sized bolls (about the largest soft bolls), break them open, and check the inner walls of the bolls for the damage symptoms indicated above. Care should be taken to ensure that all bolls examined are of the same age class because these will provide the most reliable estimate of the actual current damage in a field. When damage symptoms are present, look for adults and large nymphs by shaking plants over a beat cloth or into a plastic pan where they can be examined and identified. It is possible that plant bugs or other sucking insects might damage small bolls, so identification is important before action is taken. By the time a boll is 25 days old, it should be relatively safe from injury.

ACTION THRESHOLDS

Compare numbers on scouting reports to recommended action thresholds described in the remarks after each table in the insecticide recommendations section to help determine need for an insecticide treatment. One must also consider

factors such as the stage of plant growth or whether the cotton is a Bt or not-Bt variety. For some insect pests, such as bollworm, insect numbers or damaged-square counts are provided to enable a grower to determine whether or not an insecticide application is warranted. Action thresholds are not well-defined for every insect pest, and deciding whether or not to treat may be more difficult. In these situations, there is often a greater likelihood of treating a field when it is unnecessary. Threshold numbers are general in nature and are subject to professional interpretation. County agents and cotton consultants should have the expertise to help determine how these thresholds best apply to field situations on a particular farm.

RESISTANCE MANAGEMENT IN BT COTTON

Most varieties of cotton contain Bt technology (options listed in table below) for controlling caterpillar pests in the crop. A structured cotton refuge is no longer required for Bt cotton, but a "natural refuge" option is available for any brand of cottonseed containing Bt traits. Companies provide guidance about resistance management and product stewardship with Bt technology at the following web pages:

https://www.cropscience.bayer.com/innovations/crop-protection/insect-management

https://www.corteva.com/our-impact/our-sustainability.html

https://agriculture.basf.us/content/dam/cxm/agriculture/crop-protection/shared-files/documents/InsectResistanceManagementGuide.pdf

GENETIC INSECT CONTROL

ubite iiiob	CI COMITICO					
		Tobacco	Beet	Fall	Soybean	
Trade name	Bollworm	budworm	armyworm	armyworm	looper	Cutworm
Bollgard II	Very Good	Excellent	Excellent	Good	Excellent	Poor
Bollgard 3	Excellent	Excellent	Excellent	Excellent	Excellent	Poor
WideStrike	Good	Excellent	Excellent	Good	Good	Poor
WideStrike 3	Excellent	Excellent	Excellent	Excellent	Excellent	Poor
TwinLink	Very Good	Excellent	Excellent	Good	Excellent	Poor
TwinLink Plus	Excellent	Excellent	Excellent	Excellent	Excellent	Poor

Transgenic Bt varieties offer cotton growers a unique technological tool for the management of lepidopterous insect pests. There are differences in their relative effectiveness against several species that are common in South Carolina.

COTTON INSECT CONTROL RECOMMENDATIONS

"Instant -View" Threshold Guide

Insect	Number per unit
Stink bugs (SB)	Stink bugs present with injury (%) to medium-sized bolls by week of bloom: 50,
	30, 10, 10, 10, 20, 30, 50%; weeks 3-5 important at 10% injury
Bollworm	After 1st bloom, consider treatment near peak egg lay or > 1 egg/plant, 3 or
2 nd & 3 rd generation Bt cotton	more larger (>0.25 inch) larvae per 100 plants, or 5% boll damage
Bollworm	After 1st bloom: 20 or more eggs or 3 small (<0.25 inch) larvae per 100 plants or
Non-Bt cotton	5% damaged squares
Tobacco budworm (TBW)	Before 1st bloom: 15 small (<0.25 inch) larvae per 100 plants or 20% square
Non-Bt cotton only – not found in	damage; after 1st bloom: 20 eggs or 3 small larvae per 100 plants or 5% square
Bt cotton	damage
Tarnished plant bug (TPB)	Square retention below 75% and 8-10 per 100 sweeps or 3 per 6 rowft
Thrips	2 or more thrips per plant (immatures very important) and damage present
Aphids	Plants severely infested and stressed with actively growing colonies present
Fall armyworm (FAW)	10 or more per 100 plants, checking blooms and bolls
Spider mites	50% of plants infested and stressed with actively growing colonies present

This quick-view threshold table was intended to be a quick reference for treatment thresholds for the most common insect pests of cotton in South Carolina. The sections described hereafter include detailed information about thresholds and specific insecticide recommendations.

THRIPS

Product (at planting)	Product/acre	Lb ai/acre	Acre/gal	REI	PHI	Comments
aldicarb (R)		0.525-0.75		48 hr	90 d	In-furrow
AgLogic 15 G or GG	3.5-5.0 lb		-			granular
imidacloprid +thiamethoxam		-		12 hr	-	Seed treatment
Avicta Elite, etc. (check	-		-			
coding)	-		-			
imidacloprid		-		12 hr	-	Seed treatment
Gaucho 600, Aeris, TRiO,	-		-			
Acceleron (check coding)	-		-			
acephate		0.97		24 hr	21 d	In-furrow
Orthene/Acephate 97	16.0 oz		-			spray
Orthene/Acephate 90	17.2 oz		-			
phorate (R)		1.0		48 hr	60 d	In-furrow
Thimet 20 G	5.0 lb		-			granular
imidacloprid		0.33		12 hr	14 d	In-furrow
Couraze 4 F	10.55 oz		12.1			spray; ST + IFS
Couraze 2 F	21.1 oz		6.0			not to exceed
Admire Pro 4.6	9.2 oz		13.9			0.5 lb/acre
Velum Total 3.67	14-18 oz	0.24-0.305	7.1-9.1			total
Product (foliar sprays)	Product/acre	Lb ai/acre	Acre/gal	REI	PHI	Comments
dicrotophos (R)		0.2		3 d	30 d	3.2 oz limit
Bidrin 8 E	3.2 oz		40			pre-bloom
acephate		0.18		24 hr	21 d	
Orthene/Acephate 97	3.0 oz		-			
Orthene/Acephate 90	3.2 oz		-			
dimethoate		0.25		48 hr	14 d	
Dimethoate 4 EC	8.0 oz		16			
spinetoram		0.0117-		4 hr	28 d	Adjuvant
Radiant 1 SC	1.5-3.0 oz	0.0234	42.7-85.3			recommended

The high rate of aldicarb should also provide some protection against nematodes and suppress early populations of aphids and spider mites. When cotton is planted after May 20, seed treatments have proven to be effective in limiting thrips damage to seedling cotton plants. Avicta (with abamectin) and Aeris (with thiodicarb) have some activity on

nematodes. Generally, a preventative insecticide used at planting will protect seedlings from severe stunting characteristic of thrips injury. Occasionally, however, conditions will be unfavorable for proper uptake of systemic insecticides (too cool, dry soil, excessive moisture, etc.), and plants can be severely damaged. Foliar treatments will be most effective when applied to cotton seedlings prior to unfolding of the second true leaf. A foliar insecticide treatment may be needed when two or more thrips are found per plant. Shake each plant (randomly select 25 or more) into a large, white cup or on a white cloth or paper to facilitate counting of adults. Use a black cup or cloth for immatures. When most plants have severely damaged growing points and immature thrips are present, one or more foliar treatments may be needed to allow the plants to resume normal growth and development. Examine plants 5-7 days after the initial treatment, and treat again if immatures are still present on most plants. When the newly unfolded leaves of infested plants are free of damage and plants appear to be growing at a normal rate, further applications of insecticides will have little benefit. Treatments applied beyond the four-leaf stage of growth may be counterproductive, as these reduce beneficial populations and often result in problems with other pests. Although effective, acephate can flare populations of spider mites and aphids.

CUTWORMS

Product	Product/acre	Lb ai/acre	Acre/gal	REI	PHI	Comments
chlorpyrifos (R)		0.70-1.0		24 hr	14 d	
Lorsban 4 E or Nufos 4 E	1.5-2.0 pt	0.75-1.0	4.0-5.3			
Lorsban Advanced 3.755	1.5-2.0 pt	0.70-0.94	4.0-5.3			
acephate		0.73-0.97		24 hr	21 d	
Orthene/Acephate 97	12.0-16.0 oz		-			
Orthene/Acephate 90	13.0-16.0 oz		-			
beta-cyfluthrin (R)		0.0065-0.025		12 hr	0 d	
Baythroid XL 1 EC	0.8-1.6 oz		80-160			
lambda-cyhalothrin (R)		0.015-0.02		24 hr	21 d	
Karate Z 2.08 CS or						
Warrior II 2.08 CS	0.96-1.28 oz		100-133			
Karate 1 EC or						
Silencer 1 EC or						
Lambda-Cy 1 EC	1.92-2.56 oz		50-67			
cypermethrin (R)		0.026-0.097		12 hr	14 d	
Up-Cyde 2.5 EC	1.35-5.0 oz		25.6-94.8			
zeta-cypermethrin/						
bifenthrin (R)		0.05-0.1		12 hr	14 d	
Hero 1.24 EC	5.2-10.3 oz		12.4-24.6			
esfenvalerate (R)		0.03-0.05		12 hr	21 d	
Asana XL 0.66 EC	5.8-9.6 oz		13-22			
gamma-cyhalothrin (R)		0.0075-0.01		24 hr	21 d	
Declare 1.25 CS	0.77-1.02 oz		125-166			
zeta-cypermethrin (R)		0.008-0.012		12 hr	14 d	
Mustang Max 0.8 EC	1.28-1.92 oz		67-100			
bifenthrin (R)		0.04-0.1		12 hr	14 d	
Discipline 2 EC or						
Brigade 2 EC or						
Fanfare 2 EC or						
Bifenture 2 EC	2.6-6.4 oz		20-50			

Treat when cutworms threaten to reduce plant populations below an acceptable level. The risk of infestations will be greater under reduced tillage conditions and in heavier soils, where cutworms can become established on existing vegetation and will move to cotton when it emerges. Destroying established vegetation 3 to 4 weeks before planting will often prevent cutworm problems. Some of the listed insecticides may be used as "rescue" treatments on cotton seedlings and some are labeled for pre-emergence use as either broadcast, banded, or in-furrow sprays. At-planting treatments may be warranted in situations where cutworms are already established and vegetation cannot be destroyed ahead of time. Often lower rates of insecticide can be use for these preventative at-plant treatments.

APHIDS

Product	Product/acre	Lb ai/acre	Acre/gal	REI	PHI	Comments
sulfoxaflor		0.023-0.031		24 hr	14 d	
Transform 50 WG	0.75-1.0 oz		-			
pyrifluquinazon		0.035-0.047		12 hr	7 d	
PQZ 1.87	2.4-3.2 oz		40-52			
acetamiprid		0.025-0.05		12 hr	28 d	Ovicidal
Assail 30 SG	1.5-2.5 oz		-			activity on
Assail or Intruder 70 WP	0.6-1.1 oz		-			caterpillars
Strafer Max 70 WG	0.6-1.1 oz		-			
dicrotophos		0.5		6 d	30 d	16 oz limit
Bidrin 8	8.0 oz		16			post bloom
flonicamid		0.044-0.088		12 hr	30 d	
Carbine 50 WG	1.4-2.8 oz		-			
thiamethoxam		0.031-0.05		12 hr	21 d	5 oz limit for
Centric 40 WG	1.25-2.0 oz		-			season
imidacloprid		0.031-0.0625		12 hr	14 d	
Couraze 4 F	1.0-2.0 oz		64-128			
Couraze 2 F	2.0-4.0 oz		32-64			
Admire Pro 4.6	0.9-1.7 oz		75-142			
clothianidin		0.05-0.083		12 hr	Pinhead	1 application
Belay 2.13	3.0-5.0 oz		25.6-42.6		square	for season

Treat only when high numbers of aphids are severely infesting plants, populations are building, and the margins of terminal leaves are drooping. Aphids will cause more damage when plants are suffering from lack of moisture, and there are few signs of natural control agents. If there is evidence of widespread parasitism (dead aphids, tan colored and swollen in appearance) and/or fungal pathogens (diseased aphid bodies have a grayish-green colored fuzzy appearance) an insecticide should not be applied. Avoid unnecessary insecticide applications, as subsequent reductions in beneficial populations can result in damage from bollworm and fall armyworm.

PLANT BUGS (COTTON FLEAHOPPER AND TARNISHED PLANT BUG)

Product	Product/acre	Lb ai/acre	Acre/gal	REI	PHI	Comments
sulfoxaflor		0.047-0.071		24 hr	14 d	
Transform 50 WG	1.5-2.25 oz		-			
acephate		0.25-0.75		24 hr	21 d	
Orthene/Acephate 97	4.1-12.3 oz		-			
Orthene/Acephate 90	4.4-13.3 oz		-			
imidacloprid		0.031-		12 hr	14 d	
Couraze 4 F	1.5-2.0 oz	0.0625	64-83			
Couraze 2 F	3.0-4.0 oz		32-42.6			
Admire Pro 4.6	0.9-1.7 oz		75-142			
thiamethoxam		0.05-0.0625		12 hr	21 d	5 oz limit for
Centric 40 WG	2.0-2.5 oz		-			season
dicrotophos (R)		0.25-0.5		6 d	30 d	16 oz limit
Bidrin 8 E	4.0-8.0 oz		16-32			post bloom
oxamyl (R)		0.25-0.5		48 hr	14 d	
Vydate 3.77 CLV	8.5-17.0 oz		7.5-15			
clothianidin		0.05-0.083		12 hr	Pinhead	1 application
Belay 2.13	3.0-5.0 oz		25.6-42.6		square	for season
novaluron		0.058-0.078		12 hr	30 d	Effective on
Diamond 0.83 EC	9.0-12.0 oz		14.2-21.3			nymphs only

Plant-bug injury to squares rarely causes economic problems in South Carolina. An economic problem could develop if an early-maturing variety was planted late, an average of 3 plant bugs per 6 rowft is detected using a beat cloth or beat pan, an average of 1 plant bug per 10 sweeps, or 25% or more of pinhead squares have been lost. Cotton in South Carolina is most susceptible to plant bugs around the time of first bloom. Pyrethroid insecticides generally provide control of plant bugs when applied at stink bug/bollworm control rates. Avoid treating Bt cotton for plant bugs unless

absolutely necessary in June and July as subsequent reductions in beneficial populations often trigger problems with bollworm or fall armyworm. Plant bugs can also injure small bolls like stink bugs. For combinations of plant and stink bugs feeding on small bolls, use boll-injury treatment thresholds for stink bugs.

ARMYWORMS (BEET AND FALL ARMYWORM)

Product	Product/acre	Lb ai/acre	Acre/gal	REI	PHI	Comments
Bt cotton	-	-	-	-	-	
emamectin benzoate (R)		0.0075-0.015		12 hr	21 d	Suppression
Denim 0.16 EC (BAW)	6.0-8.0 oz		16-21.3			of spider
Denim 0.16 EC (FAW)	8.0-12.0 oz		10.7-16			mites
indoxacarb		0.09-0.11		12 hr	14 d	
Steward 1.25 EC	9.2-11.3 oz		11.5-14			
methoxyfenozide		0.0625-0.156		4 hr	14 d	Higher rates
Intrepid 2 F	4.0-10.0 oz		12.8-32			for FAW
novaluron		0.058-0.078		12 hr	30 d	
Diamond 0.83 EC	9.0-12.0 oz		10.7-14.2			
spinosad				4 hr	28 d	
Blackhawk 36 WG	2.4-3.2 oz	0.054-0.072	-			
methomyl (R)		0.45-0.675		3 d	15 d	May redden
Lannate 2.4 LV (FAW)	1.5-2.25 pt		3.6-5.3			leaves
chlorantraniliprole		0.045-0.09		4 hr	21 d	5-d interval/
Prevathon 0.43 SC	14.0-27.0 oz		4.7-9.1			application
methoxyfenozide/spinetoram		0.14-0.1875		4 hr	28 d	
Intrepid Edge 3	6.0-8.0 oz		16-21.3			Pre-mixed

Varieties containing two or more Bt endotoxins should provide good control of armyworms. Control of fall armyworms (FAW) may be justified when 10 or more larvae are found per 100 plants. Check blooms for the presence of FAW and look for feeding symptoms on boll bracts in the lower canopy. For beet armyworms (BAW) consider applying an insecticide when there are larvae present in noticeable numbers and damage is easily observed. Populations of BAW can develop on pigweeds in the field and move to cotton and overcome the Bt toxins. Pyrethroids applied for control of stink bugs and bollworm will also provide some degree of control of eggs and newly hatched armyworms; however, after the worms have fed on cotton plants, these materials will be less effective. Best control is achieved when applications of insecticide are timed to coincide with egg hatch and emerging larvae.

BOLLWORM

Product	Product/acre	Lb ai/acre	Acre/gal	REI	PHI	Comments
Bt cotton	- '	- '	-	_	_	
Product (pyrethoids)	Product/acre	Lb ai/acre	Acre/gal	REI	PHI	Comments
bifenthrin (R)	,	0.04-0.1	78	12 hr	14 d	Control of
Discipline 2 EC or						spider mites
Brigade 2 EC or						possible at
Fanfare 2 EC or						high rates
Bifenture 2 EC	2.6-6.4 oz		20-50			o o
beta-cyfluthrin (R)		0.0125-0.02		12 hr	0 d	
Baythroid XL 1 EC	1.6-2.6 oz		49-80			
lambda-cyhalothrin (R)		0.025-0.04		24 hr	21 d	
Karate Z 2.08 CS or						
Warrior II 2.08 CS	1.6-2.56 oz		50-80			
Karate 1 EC or						
Silencer 1 EC or						
Lambda-Cy 1 EC	3.2-5.12 oz		25-40			
cypermethrin (R)		0.04-0.1		12 hr	14 d	
Up-Cyde 2.5 EC	2.0-5.0 oz		25-64			
zeta-cypermethrin/						
bifenthrin (R)		0.05-0.1		12 hr	14 d	
Hero 1.24 EC	5.2-10.3 oz		12.4-24.6			
esfenvalerate (R)		0.05		12 hr	21 d	
Asana XL 0.66 EC	9.6 oz		13			
gamma-cyhalothrin (R)		0.0125-0.02		24 hr	21 d	
Declare 1.25 CS	1.28-2.05 oz		63-100			
zeta-cypermethrin (R)		0.017-0.0225		12 hr	14 d	
Mustang Max 0.8 EC	2.64-3.6 oz		35-48			_
Product (non-pyrethoids)	Product/acre	Lb ai/acre	Acre/gal	REI	PHI	Comments
novaluron	100110	0.078-0.09	0.1.10.6	12 hr	30 d	Apply at egg
Diamond 0.83 EC	12.0-14.0 oz		9.1-10.6			hatch
indoxacarb	44.0	0.11	44 =	12 hr	14 d	
Steward 1.25 EC	11.3 oz		11.5	4.1	00.1	
spinosad		0.054.0.050		4 hr	28 d	
Blackhawk 36 WG	2.4-3.2 oz	0.054-0.072	-	401	24.1	0.11
emamectin benzoate (R)	0.0.42.0	0.01-0.015	40746	12 hr	21 d	Spider mite
Denim 0.16 EC	8.0-12.0 oz	0.45.0.655	10.7-16	50.1	45.1	suppression
methomyl (R)	15225	0.45-0.675	2552	72 hr	15 d	May redden
Lannate 2.4 LV	1.5-2.25 pt	0.0222.00625	3.5-5.3	4.1.	20.1	leaves
spinetoram	4.25.00.0=	0.0332-0.0625	16 20 1	4 hr	28 d	Adjuvant
Radiant 1 SC	4.25-8.0 oz	0.067.000	16-30.1	4.1.	21 1	recommended
chlorantraniliprole	20.0.27.0.55	0.067-0.09	4764	4 hr	21 d	5-d interval/
Prevathon 0.43 SC	20.0-27.0 oz	014 01075	4.7-6.4	4 k	20 J	application
methoxyfenozide/spinetoram	6000-	0.14-0.1875	16 21 2	4 hr	28 d	Duo mirrod
Intrepid Edge 3	6.0-8.0 oz		16-21.3			Pre-mixed

To reduce selection pressure for resistance in bollworm, avoid using pyrethroid insecticides before 1 July, unless infestations are extremely high. In transgenic cotton varieties that contain Bt toxins, an insecticide treatment should not be needed before first bloom. Transgenic Bt cotton varieties that have two or more Bt genes have increased efficacies against bollworms; however, under potential situations of very heavy pressure from bollworm, some Bt technologies, particularly WideStrike, can incur significant injury and losses if not protected with supplemental/timely application(s) of insecticide. To control escaped worms in Bt cotton, an insecticide treatment should be applied when 3 or more larger (>0.25 inch) larvae are found per 100 plants or 5% of small bolls are damaged. Also, entire plants can be examined for eggs to determine pending pressure. Insecticide application can be justified as peak egg lay approaches 1 egg per plant. A scout should examine a white bloom, a pink bloom, and the two smallest bolls on each plant. If dried blooms (bloom tags) adhere to small bolls, remove them and look for larvae boring into the boll tips. AFTER FIRST

BLOOM, in non-Bt cotton that has not been previously treated, apply an initial insecticide treatment when 20 eggs or 3 small larvae are found per 100 plants or at 5% damaged squares. On non-Bt cotton, two treatments might be required to control bollworms following the initial moth flight in July. AFTER MID-AUGUST, consider the maturity of the crop in determining the need for a treatment. For example, 3 small larvae or 5% damaged squares may still be an applicable threshold in late-maturing non-Bt cotton (early- to mid-bloom stage of development), but this infestation level could be tolerated in cotton that is nearing cutout, where most bolls are too mature to be damaged by bollworm.

TOBACCO BUDWORM

Product	Product/acre	Lb ai/acre	Acre/gal	REI	PHI	Comments
Bt Cotton	-	-	-	-	-	
spinosad				4 hr	28 d	
Blackhawk 36 WG	1.6-3.2 oz	0.036-0.072	-			
indoxacarb		0.11		12 hr	14 d	
Steward 1.25 EC	11.3 oz		11.5			
novaluron		0.078-0.09		12 hr	30 d	Apply at egg
Diamond 0.83 EC	12.0-14.0 oz		9.1-10.6			hatch
methomyl (R)		0.45-0.675		72 hr	15 d	May redden
Lannate 2.4 LV	1.5-2.25 pt		3.5-5.3			leaves
emamectin benzoate (R)		0.01-0.015		12 hr	21 d	Spider mite
Denim 0.16 EC	8.0-12.0 oz		10.7-16			suppression
spinetoram		0.0332-0.0625		4 hr	28 d	Adjuvant
Radiant 1 SC	4.25-8.0 oz		16-30.1			recommended
chlorantraniliprole		0.067-0.09		4 hr	21 d	5-d interval/
Prevathon 0.43 SC	20.0-27.0 oz		4.7-6.4			application
methoxyfenozide/spinetoram		0.14-0.1875		4 hr	28 d	
Intrepid Edge 3	6.0-8.0 oz		16-21.3			Pre-mixed

Varieties containing Bt toxins will provide excellent control of tobacco budworm. Insecticides listed for tobacco budworm will provide effective alternatives to the pyrethroids for early to late-season control where there have been control failures and for use in resistance management. Indoxacarb and spinosad will conserve beneficial insects and spiders. Spinosad and all of the pyrethroids have activity on eggs of bollworm/tobacco budworm. When treatments are applied using an egg threshold, some eggs will be killed prior to larval emergence. Steward has low ovicidal activity, but, when applied to eggs in the blackhead stage, larvae may be killed soon after emergence from consuming the eggshells. BEFORE FIRST BLOOM, in cotton varieties that do not contain Bt endotoxin(s), treat when 15 small (<0.25 inch) larvae are found per 100 plant terminals, or 20% of squares are damaged. AFTER FIRST BLOOM, in non-Bt cotton, insecticide should be applied at 20 or more eggs, 3 small larvae, or 5% damaged squares per 100 plants.

SOYBEAN LOOPER AND CABBAGE LOOPER

Product	Product/acre	Lb ai/acre	Acre/gal	REI	PHI	Comments
Bt cotton	-	-	-	-	-	
spinosad				4 hr	28 d	
Blackhawk 36 WG	2.4-3.2 oz	0.054-0.072	-			
indoxacarb		0.065-0.09		12 hr	14 d	
Steward 1.25 EC	6.7-9.2 oz		14-19			
novaluron		0.039-0.078		12 hr	30 d	
Diamond 0.83 EC	6.0-12.0 oz		10.7-21.3			
methoxyfenozide		0.0625-0.156		4 hr	14 d	
Intrepid 2 F	4.0-10.0 oz		12.8-32			
emamectin benzoate (R)		0.01-0.015		12 hr	21 d	Spider mite
Denim 0.16 EC	8.0-12.0 oz		10.7-16			suppression
chlorantraniliprole		0.067-0.097		4 hr	21 d	5-d interval/
Prevathon 0.43 SC	20.0-29.0 oz		4.4-6.4			application
methoxyfenozide/spinetoram		0.0938-0.1875		4 hr	28 d	
Intrepid Edge 3	4.0-8.0 oz		16-32			Pre-mixed

Varieties containing two or more Bt toxins will provide very good control of loopers. Apply an insecticide treatment when there is 25% or more defoliation and harvestable bolls are still developing. There are two species of loopers that defoliate cotton. The cabbage looper is generally controlled by any of the listed insecticides. The soybean looper is more difficult to control and is resistant to most insecticides.

SPIDER MITES

Product	Product/acre	Lb ai/acre	Acre/gal	REI	PHI	Comments
chlorpyrifos (R)		0.47-0.50		24 hr	14 d	Do not graze
Lorsban 4 E or Nufos 4 E	16.0 oz	0.50	8			treated areas
Lorsban Advanced 3.755	16.0 oz	0.47	8			or use gin
						trash as feed
bifenthrin (R)		0.06-0.1		12 hr	14 d	Higher rates
Discipline 2 EC or						required for
Brigade 2 EC or						adequate
Fanfare 2 EC or						control of
Bifenture 2 EC	3.8-6.4 oz		20-33.7			mites
propargite		0.82-1.69		7 d	50 d	Do not apply
Comite 6.55	16.0-32.0 oz		4-8			until plants
Comite II 6	20.0-36.0 oz		3.55-6.4			are 12 in tall
spiromesifen		0.125-0.25		12 hr	30 d	Per season 32
Oberon 2 SC	8.0-16.0 oz		8-16			oz limit
Oberon 4 SC	4.0-8.0 oz		16-32			16 oz limit
etoxazole		0.03-0.045		12 hr	28 d	Max of 1
Zeal 72.7 WSP	0.66-1.0 oz		-			application
abamectin (R)		0.009-0.0188		12 hr	20 d	32 oz limit
Agri-Mek 0.15 EC or						per season
Zoro 0.15 EC	8.0-16.0 oz		8-16			
fepyroximate		0.05-0.1		12 hr	14 d	Limit of 2 pt
Portal 0.4	16.0-32.0 oz		4-8			per season

Infestations of spider mites usually appear in border rows of a field or sometimes in isolated spots within a field. When mites first appear, treating border rows or spot treating may prevent outbreaks.

STINK BUGS

Product (non-pyrethroids)	Product/acre	Lb ai/acre	Acre/gal	REI	PHI	Comments
dicrotophos (R)		0.25-0.5	16-32	3 d	30 d	16 oz limit
Bidrin 8 E	4.0-8.0 oz					post bloom;
						low rates for
						tank mix only
acephate		0.5-0.75		24 hr	21 d	
Orthene/Acephate 97	0.52-0.77 lb		-			
Orthene/Acephate 90	0.55-0.83 lb		-			
oxamyl (R)		0.4-0.5		48 hr	14 d	
Vydate 3.77 CLV	13.6-17.0 oz		7.5-9.4			
novaluron		0.058-0.09		12 hr	30 d	Effective on
Diamond 0.83 EC	9.0-14.0 oz		9.1-14.2			nymphs only
Product (pyrethroids)	Product/acre	Lb ai/acre	Acre/gal	REI	PHI	Comments
bifenthrin (R)		0.04-0.1		12 hr	14 d	Control of
Discipline 2 EC or						spider mites
Brigade 2 EC or						at high rates
Fanfare 2 EC or						
Bifenture 2 EC	2.6-6.4 oz		20-50			
beta-cyfluthrin (R)		0.0125-0.02		12 hr	0 d	
Baythroid XL 1 EC	1.6-2.6 oz		49-80			
lambda-cyhalothrin (R)		0.025-0.04		24 hr	21 d	
Karate Z 2.08 CS or						
Warrior II 2.08 CS	1.6-2.56 oz		50-80			
Karate 1 EC or						
Silencer 1 EC or						
Lambda-Cy 1 EC	3.2-5.12 oz		25-40			
cypermethrin (R)		0.04-0.1		12 hr	14 d	
Up-Cyde 2.5 EC	2.0-5.0 oz		25-64			
zeta-cypermethrin/						
bifenthrin (R)		0.05-0.1		12 hr	14 d	
Hero 1.24 EC	5.2-10.3 oz		12.4-24.6			
esfenvalerate (R)		0.05		12 hr	21 d	
Asana XL 0.66 EC	9.6 oz		13			
gamma-cyhalothrin (R)		0.0125-0.02		24 hr	21 d	
Declare 1.25 CS	1.28-2.05 oz		63-100			
zeta-cypermethrin (R)		0.017-0.0225		12 hr	14 d	
Mustang Max 0.8 EC	2.64-3.6 oz		35-48			
alpha-cypermethrin (R)		0.023				
Fastac 0.83 EC	3.6 oz		35.5	12 hr	21 d	

Treat when medium-sized bolls display symptoms of feeding injury by week of bloom (50, 30, 10, 10, 10, 20, 30, 50%) and stink bugs are present. Begin scouting for stink bugs when small bolls appear. Consider using a more aggressive (i.e. 10%) threshold during weeks 3-5 of bloom, as bolls developing during this growth stage are particularly susceptible. Randomly select at least 25 bolls (at least a quarter [1 inch] in diameter) per field (add 1 additional boll for each acre exceeding 25 acres). Break each boll open and examine the carpal walls, lint, and seeds for injury symptoms. Look for the presence of warty growths on the carpal walls and for discolored seed and lint. To ensure the accuracy of this sampling method, do not deviate from weekly checking of quarter-size diameter bolls. One may also rate an infestation based upon numbers of stink bugs by using a 3-ft beat cloth. When this method is used, an insecticide treatment will be warranted for 1 or more stink bugs per 6 feet of row. Carefully approach and shake the plants on at least 30 feet of row (10, 3-ft samples). Pyrethroids applied for bollworm control will generally provide control of stink bugs as well. Bidrin should be used in a pyrethroid tank-mix in fields with infestations predominated by brown stink bugs. Be especially vigilant for stink bugs when no treatments are being applied for control of caterpillars.

WHITEFLIES

Product	Product/acre	Lb ai/acre	Acre/gal	REI	PHI	Comments
acephate		0.5-1.0		24 hr	21 d	
Orthene/Acephate 97	8.2-16.5 oz		-			
Orthene/Acephate 90	8.9-17.8 oz		-			
acetamiprid		0.075-0.1		12 hr	28 d	Ovicidal
Assail 30 SG	4.0-5.3 oz		-			activity
Assail or Intruder 70 WSP	1.7-2.3 oz		-			
thiamethoxam		0.05-0.0625		12 hr	21 d	5 oz limit for
Centric 40 WG	2.0-2.5 oz		-			season
imidacloprid		0.031-0.0625		12 hr	14 d	
Couraze 4 F	1.0-2.0 oz		64-128			
Couraze 2 F	2.0-4.0 oz		32-64			
Admire Pro 4.6	0.9-1.7 oz		75-142			
pyriproxyfen		0.0538-0.067		12 hr	28 d	IGR - 5 oz/ac
Knack 0.86	5.0-10.0 oz		12.8-16			& again 14 d

Treat fruiting cotton when 50% of plant terminals have whiteflies present in heavy clusters on the undersides of leaves and immatures are present. Treat mature cotton when clusters of whiteflies are present in terminals, bolls are opening, and honeydew is found. Silverleaf whiteflies are more difficult to control than bandedwing whiteflies.

MULTIPLE PESTS - PRE-MIXED OR CO-PACKAGED PRODUCTS

Product	Product/acre	Lb ai/acre	Acre/gal	REI	PHI	Comment
bifenthrin/acetamiprid (R)		0.098-0.177		12 h	28 d	
Argyle 2.52	5.0-9.0 oz		13.9-25.6			
imidacloprid/beta-cyfluthrin (R)		0.066-0.075		12 hr	14 d	
Leverage (360) 3	2.8-3.2 oz		40-45.7			Pre-mixed
thiamethoxam/lambda-cyhalothrin						
(R)		0.056-0.096		24 hr	21 d	
Endigo 2.06 ZC	3.5-6.0 oz		21.3-36.6			Pre-mixed
imidacloprid/bifenthrin (R)		0.06-0.12		12 hr	14 d	
Brigadier 2 SC	3.8-7.7 oz		16.6-33.7			Pre-mixed
spinosad/gamma-cyhalothrin (R)	1 unit per					
Consero CP	32-45 acres	-	-	24 hr	28 d	Co-pack
dicrotophos/bifenthrin (R)		0.41-0.5		3 d	30 d	
Bidrin XP II 5	10.5-12.8 oz		-			Pre-mixed
chlorantraniliprole/lambda-		0.063-0.122	10.2-19.7	24 hr	21 d	
cyhalothrin (R)						
Besiege 1.25 ZC	6.5-12.5 oz					Pre-mixed
chlorpyrifos/gamma-cyhalothrin (R)		0.518-0.757		24 hr	21 d	
Cobalt 2.55	26.0-38.0 oz		3.37-4.9			Pre-mixed
chlorpyrifos/lambda-cyhalothrin (R)		0.328-0.78		24 hr	21 d	
Cobalt Advanced 2.63	16.0-38.0 oz		3.37-8.0			Pre-mixed
bifenthrin/avermectin (R)		0.068-0.115		12 hr	20 d	
Athena 0.87	10.0-17.0 oz		7.5-12.8			Pre-mixed
diflubenzuron/lambda-cyhalothrin		0.07-0.0938		24 hr	21 d	
(R)						
DoubleTake 3	3.0-4.0 oz		32-42.7			Pre-mixed
methoxyfenozide/spinetoram		0.094-0.188		4 hr	28 d	
Intrepid Edge 3	4.0-8.0 oz		16-32			Pre-mixed

For control of multiple pests exceeding thresholds, including but not limited to various combinations of the following: bollworm/corn earworm (BW/CEW), beet and fall armyworms (BAW/FAW), tobacco budworm (TBW), grasshoppers, aphids, plant bugs (TPB), stink bugs (SB), whiteflies (WF), soybean looper (SBL), and spider mites.

Pre-mixed		Pests and Activity of Product (does not imply good controljust activity)									
products	Thrips	Cutworms	Aphids	TPB	BAW/FAW	BW/CEW	TBW	SBL	Mites	SB	WF
Argyle	No	Yes	Yes	Yes	Yes	Yes	No	No	Yes	Yes	Yes
Leverage	Yes	Yes	Yes	Yes	Yes	Yes	No	No	No	Yes	Yes
Endigo	No	No	Yes	Yes	Yes	Yes	No	No	No	Yes	Yes
Brigadier	Yes	Yes	Yes	Yes	Yes	Yes	No	No	No	Yes	Yes
Bidrin XP II	No	Yes	Yes	Yes	Yes	Yes	No	No	No	Yes	Yes
Besiege	No	Yes	No	Yes	Yes	Yes	Yes	Yes	No	Yes	Yes
Cobalt	No	Yes	No	Yes	Yes	Yes	No	No	No	Yes	Yes
Cobalt Adv	No	Yes	No	Yes	Yes	Yes	No	No	No	Yes	Yes
Athena	No	Yes	No	Yes	Yes	Yes	No	No	Yes	Yes	Yes
DoubleTake	No	Yes	No	Yes	Yes	Yes	No	No	No	Yes	Yes
Intrepid Edge	Yes	Yes	No	No	Yes	Yes	Yes	Yes	No	No	No

ai = active ingredient; (R) = Restricted use; REI = re-entry interval; PHI = pre-harvest interval

TREATMENT TIPS

- Scout your fields regularly to determine insect population levels and to time insecticide applications.
- Where control problems occur, check your sprayer calibration and insecticide rates to ensure they are correct. *Be especially suspicious of high percentages of bollworms surviving multiple applications of pyrethroids.* Suspected resistance problems should be reported to county agents immediately.
- Use high rates and avoid low rates.
- Insecticides will be much more effective against bollworms when applied within the first 48 hr after hatch-out.
- Use higher spray volumes during hot weather and when control of bollworms is difficult.
- Applying insecticides in oil may increase their effectiveness during unusually hot weather or during rainy weather.
- Hollow cone nozzles are superior to flat fan nozzles in getting good coverage of leaves and other plant parts. TX6 or TX8 tips provide excellent coverage at 7 to 10 gallons per acre and 50-60 psi.
- CAUTION: It is prohibited to spray blooming cotton with pyrethroids when bees are actively foraging.

COTTON DISEASE CONTROL

John D. Mueller, Extension Cotton Pathologist

SEEDLING DISEASES

Seedling diseases occur on cotton in South Carolina every year. *Rhizoctonia solani* is the most common pathogen with *Pythium* spp. occurring primarily on early-planted cotton or cotton planted on heavy or cool, wet soils. One or both of these seedling pathogens are present in almost every cotton field. Disease incidence and severity in a given field are determined by environmental factors such as soil temperature and moisture, and by seed quality and vigor. Seedling disease management relies on the integration of cultural practices and prudent use of fungicides. There are no varieties that offer any level of resistance to seedling diseases. Crop rotation is also ineffective since *Rhizoctonia solani* and *Pythium* spp. are capable of infecting most commonly grown rotation crops such as corn, peanuts and soybean. The most important cultural practice to limit seedling disease severity is to delay planting until soil temperatures at the 4-inch depth are above 68° F for three consecutive days.

In general, the active ingredients which control *R. solani* do not control *Pythium* spp. and the active ingredients which control *Pythium* spp. do not control *R. solani*. Therefore, using a combination of active ingredients which control the two fungi will provide the highest probability of limiting damage from seedling diseases. If higher levels of protection are desired than are provided by the base treatments provided by seed companies, applying in-furrow fungicides will provide the highest level of control. Liquid, in-furrow fungicides are more effective than granular in-furrow fungicides. Commercially applied additional seed treatments are normally effective except under extremely high disease pressure. Grower-applied seed treatments or hopper-box treatments provide the lowest levels of additional control. The fungicide must be thoroughly mixed with the seed to achieve disease control. Seed treatment products that include fungicides and insecticides are available. Always read the label. Do not use treated seed for feed or food.

FUNGICIDES AVAILABLE FOR COMMERCIAL SEED TREATMENTS.

Fungi controlled	Product	Application method	Re-entry interval	Comments
Pythium spp.	Apron XL	Commercial seed treatment	48 hours	Must be applied by commercial seed treaters.
Pythium spp.	Acquire Fungicide Seed Treatment	Commercial seed treatment	24 hours	Must be applied by commercial seed treaters.
R. solani	EverGol Prime	Commercial seed treatment	12 hours (see label exceptions)	Must be applied using commercial slurry or mist-type seed treatment equipment
Fusarium spp. + Pythium spp. + R. solani	Seed Shield Cotton	Commercial seed treatment	See Label	Must be applied by commercial seed treaters.
Fusarium spp. + Pythium spp. + R. solani	Trilex Advanced	Commercial seed treatment	See label	Must be applied by commercial seed treaters.
Fusarium spp. + R. solani	Vortex Seed Treatment Fungicide	Commercial seed treatment	See label	Must be applied by commercial seed treaters.

AVAILABLE HOPPER BOX OR SEED TREATMENTS

Fungi controlled	Product	Application Method	Rate per 100 lb. seed	Re-entry interval	Comments
Pythium spp.	Allegiance- FL	Seed Treatment	0.75 – 1.5 oz.	24 hrs.	See label for specific directions on applying this product
R. solani	Coronet Fungicide Seed Treatment	Seed Treatment	5.1 to 6.2 fl. oz.	12 hrs.	Apply as a water-based slurry using standard slurry or mist-type application equipment.
Pythium spp. + R. solani	Dynasty CST	Seed treatment	3.1 – 3.95 fl. oz.	48 hrs.	Be sure to thoroughly mix product with seed. Always use high-quality planting seed.
See Label	Manzate Pro-Stick	Hopper box	3.0 oz.	24 hours	See label
See Label	Manzate Max	Hopper box	4.8 fl. oz.	24 hrs.	See label
Fusarium spp. + R. solani	Maxim 4FS	Hopper box	0.08 - 0.16 fl. oz.	12 hrs.	Be sure to thoroughly mix product with seed. Always use high-quality planting seed
See label	Penncozeb 80WP	Hopper box	3.0 oz.	24 hrs.	See label
See label	Penncozeb 75DF	Hopper box	3.2 oz.	24 hrs.	See label
R. solani	Spera 240 FS	Commercial or Hopper box	1.25 – 4.0 fl. oz.	48 hrs.	Available for commercial or hopper box treatments. See label for directions
Pythium spp. + R. solani	Trilex 2000	Seed treatment	2.0 fl. oz.	24 hrs.	Be sure to thoroughly mix product with seed. Always use high-quality planting seed.
Pythium spp. + R. solani	Trilex Advanced	Commercial seed treatment	1.6 fl. oz.	24 hrs.	Commercial seed treatment only. Not for use in hopper boxes. See label.
R. solani	Vibrance	Seed treatment	0.08 – 0.60 fl. oz.	12 hrs.	Be sure to thoroughly mix product with seed. Always use high-quality planting seed.
Pythium spp. + R. solani + Fusarium spp.	Vibrance CST	Seed Treatment	3.06 to 4.08 fl. oz.	48 hrs.	Must be applied as a water based slurry. Contains azoxystrobin, fludiaxonil, mefenoxam, and 120edaxane

IN-FURROW FUNGICIDES

Fungus	D 1 .	Application	Rate per 1,000	Re-entry	
controlled	Product	Method	row ft.	interval	Comments
Pythium spp.	Reason 500 SC Fungicide	In-furrow liquid spray	0.45 fl. oz.	12 hrs.	Apply in a spray volume of 3 to 5 gal per acre. Direct the spray infurrow behind seed drop but before furrow closure
Pythium spp.	Ridomil Gold GR	In-furrow granular	1.5 – 3.0 oz.	48 hrs.	Controls only seed rots caused by <i>Pythium</i> spp.
Pythium spp.	Ridomil Gold SL	In-furrow liquid spray	0.075 - 0.15 oz.	48 hrs.	For use primarily in early- planted cotton with cool, wet soils
Pythium spp.	Terramaster 4EC	In-furrow liquid spray	4.0 to 8.0 fl. oz. per acre based on 40 inch rows.	12 hrs.	Mix with 5 to 15 gallons of water.
R. solani	Headline SC fungicide	In-furrow Liquid spray	0.1 – 0.8 fl. oz.	12 hrs.	Use a minimum of 2.5 gallons of water per acre. Apply into furrow before seed is covered.
R. solani	Meteor Fungicide	In-furrow liquid spray	0.25 to 0.5 fl. oz.	24 hrs.	Apply in at least 2.5 gal. water per acre to deliver in an open seed furrow
R. solani	Proline 480 SC	In-furrow liquid spray	0.40 to 0.50 fl. oz. /1000 row ft.	12 hrs.	May also be applied in a 4- to 6- inch band over the row at or near emergence
R. solani	Rovral 4 Flowable Fungicide	In-furrow	0.25 – 0.5 fl. oz. /1000 row ft.	4 hrs.	Apply at planting as a banded spray over the seed and covering soil
R. solani	Headline fungicide	In-furrow liquid	0.4 – 0.8 fl. oz. /1000 row ft.	12 hrs.	Spray a 4- to 8-inch band over seed prior to covering with soil
R. solani + Pythium spp.	Priaxor® Xemium brand fungicide	In-furrow liquid	0.1 – 0.6 fl. oz. /1000 row ft.	12 hrs.	Direct spray into the furrow before the seed is covered. Use a minimum of 2.5 gallons of water per acre. Provides suppression only of <i>Pythium</i> spp.
R. solani + Pythium spp.	Quadris Flowable Fungicide	In-furrow liquid	0.40 – 0.80 oz. /1000 row ft.	4 hrs.	Apply as a spray in 5 to 15 gal. of water over the open furrow at planting to the soil around the seed and covering soil.
R. solani + Pythium spp.	Uniform	In-furrow spray	0.32 – 0.48 fl. oz. /1000 ft. row	0 hrs.	Apply as an in-furrow spray in 5 to 15 gallons of water per acre at planting.

LEAF SPOTS AND BOLL ROTS

Most cotton leaf spots caused by fungi are not severe enough in South Carolina to warrant fungicide applications. In many cases disease severity is linked to nutrient deficiencies, especially shortages of potassium. This group would include Alternaria leaf spot, Ascochyta blight, Cercospora leaf spot, Phoma blight, and Stemphylium leaf spot. Spraying a fungicide for these foliar diseases is usually not cost effective. In recent years Target Spot, caused by Corynespora cassiicola, has become common in some areas of the Southeastern United States. It is often linked to areas with excessive rainfall in midseason especially if rank growth is present. There are fungicides are labeled for Target Spot control. However, reliable application timings and rates have not been established. Always read the label for appropriate application rates. Aereolate mildew caused by Ramularia areola is a relatively new fungal leaf disease of cotton in South Carolina. Last year, 2018, was the first year we have had significant reports of this disease. Like Target spot it is favored by excessive rainfall in midseason and rank plant growth. Yield losses from this disease have been reported in other areas and we may have had some losses this summer in South Carolina. Aereolate mildew appears to be more easily controlled by fungicides than Target Spot. For both Target Spot and Aereolate mildew fungicides must be sprayed at the first sign of the disease to achieve significant control. A third foliar disease has reappeared in South Carolina after being absent at significant levels for many years. Bacterial blight has become very common in Georgia since 2015. It is caused by a bacterium *Xanthomonas citr*i pv. *malvacearum*. Therefore, fungicides are ineffective against it. However, unlike Target Spot or Aereolate Mildew cultivars with well-defined resistance to bacterial blight exist. If you are concerned with Bacterial Blight, be sure to plant a resistant variety. In the past two years a fourth disease has appeared in South Carolina and the Southern United State, Cotton Blue Disease. This disease is caused by a virus. We have no pesticides which are capable of directly controlling a virus disease. Fungicides are not effective against viruses.

Boll rots are caused by many different fungi. These include Alternaria boll rots, Anthracnose boll rot, Ascochyta boll rot, Diplodia boll rot, and Phoma boll rot. Many boll rots are caused by bacteria and cannot be controlled by a fungicide. Like leaf spots, control of boll rots with fungicides is difficult to achieve. In many cases feeding by stink bugs and other insects provide pathways for otherwise weakly pathogenic fungi to enter the boll and cause boll rotting.

FUNGICIDES FOR FOLIAR APPLICATIONS ON COTTON

Diseases		Application		Re-entry	
controlled	Product	method	Rate	interval	Comments
Numerous leaf spots and boll rots: see label for specific fungi	Amistar Top	Foliar Spray	8.0 – 11.6 fl. oz. per acre	12 hrs.	45 day preharvest interval. Do not apply more than 34.8 fl. oz/acre per year. See label for restrictions on total applications of each active ingredient.
Numerous leaf spots and boll rots: see label for specific fungi.	AzoxyStar	Foliar Spray	6.0 -9.0 fl. oz. per acre	12 hrs.	45-day preharvest interval. Do not apply more than 27 fl. oz. of product/crop/season.
Numerous leaf spots and boll rots: see label for specific fungi	Elatus Fungicide	Foliar spray	5.0 – 7.3 fl. oz. per acre	12 hrs.	45 day preharvest interval. Only two applications are allowed.
Numerous leaf spots and boll rots: see label for specific fungi	Headline fungicide	Foliar spray	6.0 – 12.0 fl. oz. per acre	12 hrs.	30 day preharvest interval. Two applications are allowed
Numerous leaf spots and boll rots: see label for specific fungi	Headline SC fungicide	Foliar spray	6.0 – 12 fl. oz. per acre	12 hrs.	30 day preharvest interval. Two applications are allowed
Numerous leaf spots and boll rots; see label for specific fungi	Priaxor Xemium Brand Fungicide	Foliar spray	4.0 – 8.0 fl. oz. per acre	12 hrs.	30 day preharvest interval. Maximum application of 24 fl. oz. per acre per season. Maximum 3 applications per season.
Target spot	Proline 480 SC Fungicide	Foliar spray	5.0 – 5.7 fl. oz. per acre	12 hrs.	30 day preharvest interval. See label for limitations on applications per season.
Numerous leaf spots and boll rots: see label for specific fungi	Quadris Flowable Fungicide	Foliar spray	6.0 – 9.0 fl. oz. per acre	12 hrs.	45 day preharvest interval. Maximum application of 27 fl. oz./acre/season
Numerous leaf spots and boll rots: see label for specific fungi	Topguard EQ FUNGICIDE	Foliar spray	7 to 14 oz. per acre	12 hrs.	30 day preharvest interval. Only 2 applications allowed per year.
Numerous leaf spots and boll rots: see label for specific fungi	TwinLine Fungicide	Foliar spray	7.0 – 8.5 fl. oz. per acre	12 hrs.	30-day preharvest interval. Three applications are allowed. Maximum use rate is 26 fl. oz. per acre per season.

COTTON NEMATODE CONTROL

John D. Mueller, Extension Cotton Pathologist

Nematodes pose a serious threat to cotton production in South Carolina. Not every field is infested with damaging levels of nematodes. However, in the fields that are infested, yield losses range from barely detectable to over 50%. Almost half of all fields have at least one nematode species over damage threshold levels. Management tools for any of the three major nematode species are limited. Crop rotation can be an effective tool, especially if peanut is the rotation crop. Rotation to peanut will reduce levels of Southern Root-knot, Reniform and Columbia lance nematodes. Corn will reduce levels of Reniform, but not Southern root-knot or Columbia lance nematodes. In-row subsoiling and other forms of deep tillage will allow more vigorous root growth, resulting in less damage and yield losses from all plant-parasitic nematodes. In the last several years cotton varieties that are resistant/tolerant to Southern root-knot nematode have become available but are very limited in number. This resistance is effective only against Southern root-knot nematode. Be sure to check company information sheets to be sure which varieties are and are not resistant. It is projected that in 2021 Phytogen will release several varieties resistant to both Southern root-knot and Reniform nematodes. For information on cotton nematode management using host plant resistance, crop rotation, cover crops, or planting dates see the latest Cotton Production Guide.

Nematicide Use: Nematicides are broken out into two major groups based on nematode pressure. The first group is for use in fields with high nematode population levels. Telone II is the only "stand alone" nematicide for fields with heavy nematode pressure. It is applied as a pre-plant fumigant. Other treatment regimens for fields with heavy nematode pressure include AgLogic 15G or Velum Total in-furrow, at-planting plus post-emergence applications of AgLogic 15G side-dressed or Return XL or Vydate C-LV sprayed over the top. The second group of nematicides can be used in fields with low to moderate nematode pressure. It includes AgLogic 15G in-furrow at-planting and commercial seed treatments including AVICTA Complete Pak, AERIS Seed Treatment System, or COPeO Prime. COPeO Prime contains fluopyram, the active ingredient in Velum. AVICTA Complete Pak contains a nematicide (Abamectin), an insecticide (Cruiser) and a combination of fungicides (Dynasty CST). AERIS Seed Treatment System contains a nematicide (Larvin) and an insecticide (Gaucho Grande). The inclusion of Trilex Advanced Seed Applied System fungicides is optional. Return XL or Vydate C-LV can also be applied post-emergence in combination with at-plant treatments of AgLogic 15G, Velum Total or seed treatments such as AVICTA Complete Pak or AERIS Seed Treatment System for additional control in fields with low to moderate nematode pressure.

Acceleron Nemastrike ST which contains the active ingredient tioxazefen, has been voluntarily removed from the cotton seed treatment market by Bayer CropScience. If you currently have cotton seed treated with Nemastrike ST you can plant it on your farm in 2020.

FUMIGANT, GRANULAR, AND LIQUID NEMATICIDES AVAILABLE IN SOUTH CAROLINA FOR CONTROL OF NEMATODES ON COTTON. SEE LABELS FOR SPECIFIC SPECIES CONTROLLED BY EACH PRODUCT.

		Rate/acre		Re-	
Nematode		for 38 inch	Application	entry	
level	Product	rows	Method	interval	Comments
High	Telone	3.0 – 5.0 gal.	Pre-plant	5 days	Should be injected under the row so that after
	II		fumigant		bedding there are at least 14-inches between
					the release point and the soil surface. A
					minimum waiting period of 10 to 14 days is
					needed prior to planting. Additional materials
					are needed for thrips control.
High	AgLogic	5.0 lbs.	Post –	48 hours	To control high levels of nematodes, apply as a
	15G		emergence		split application, in-furrow + side dress.
	&		side-dressed		Apply side dress in a furrow that is 6 to 12
	AgLogic				inches to one or both sides of the plant row to
	15GG	44: 40.0	T C 1:	401	a depth of 2 to 3 inches.
Low to	Velum	14 to 18 fl.	In-furrow At-	12 hrs.	Apply as in-furrow spray with 5 to 6 gal./acre
Moderate	Total	OZ.	plant		of water at planting. Contains an insecticide-
					imidacloprid, plus a fungicide/nematicide-
					fluopyram
Moderate	Vydate	8.5 – 17.0	Post-	48 hrs.	Apply 2- to 4-weeks after emergence as a
to High	C-LV	fl. oz.	emergence		band over the row or broadcast. Always apply
					in combination with an at-plant or pre-plant
					nematicide.
Moderate	Return	8.5 – 17.0	Post –	48 hrs.	Apply 2- to 4-weeks after emergence as a
to High	XL	fl. oz.	emergence	40 111 8.	band over the row or broadcast. Always apply
to mgn	AL	11. UZ.	emergence		in combination with an at-plant or pre-plant
					nematicide. See label for application options.
					nematicae. See laser for application options.
Low to	AgLogic	3.5 to 6.0	In-furrow at-	48 hrs.	Apply granules in the seed furrow and
Moderate	15G	lbs.	plant		immediately cover with soil by mechanical
	&				means.
	AgLogic				OR
	15GG				Apply granules in a 4 to 6-inch band (T-Band)
					over open seed furrow and immediately cover
					with soil by mechanical means.

NEMATICIDES AVAILABLE IN SOUTH CAROLINA AS COMMERCIAL SEED TREATMENTS FOR CONTROL OF LOW TO MODERATE LEVELS OF NEMATODES. SEE LABELS FOR SPECIFIC SPECIES CONTROLLED BY EACH PRODUCT.

Nematode		Application	Re-entry	
level	Product	Method	interval	Comments
Low to	AERIS Seed-Applied	Available only	Not	Contains a nematicide (Thiodicarb
Moderate	Insecticide/Nematicide	as a	applicable	24%) and an insecticide (Imidacloprid
		commercial		24%). See label for further
		seed		information.
		treatment		
Low to	Avicta 500 FS	Available only	Not	Contains only the nematicide
Moderate		as a	Applicable	Abamectin.
		commercial		
		seed		
		treatment		
Low to	Avicta Duo Cotton	Available only	Not	Contains a nematicide (Abamectin at
Moderate		as a	applicable	12.4%) and an insecticide
		commercial		(Thiamethoxam at 28.1%). See label
		seed		for further information.
		treatment		
Low to	Avicta Duo COT202	Available only	Not	Contains a nematicide (Abamectin at
Moderate		as a	applicable	11.2%) and an insecticide
		commercial		(Thiamethoxam at 28.0%). See label
		seed		for further information.
		treatment		
Low to	BioST Nematicide 100	Commercial	Not	Contains heat-killed <i>Burkholderia</i> spp.
Moderate		seed	applicable	Strain A396 cells and spent
		treatment or		fermentation media.
		seed dressing		4.1.0
		at plant		Apply at 8 oz. per 100 lbs of seed.
Low to	COPeO Prime	Available only	Not	Contains a nematicide (fluopyram at
Moderate		as a	applicable	48.4%) that may also act as a
		commercial		fungicide.
		seed		
T .	DONGHO (MOTIVO	treatment	NT .	0
Low to	PONCHO/VOTiVO	Available only	Not	Contains a nematicide (Bacillus firmus
Moderate		as a	applicable	I1582 at 8.10%) and an insecticide
		commercial		(Clothianidin at 40.3%). See label for
		seed		further information.
		treatment		

WEED CONTROL IN FORAGE LEGUMES

Mike Marshall, Extension Weed Specialist

Preplant Incorporated Herbicides for Weed Management in Seedling Forage Legumes

	Rate/Acre	Rate/Acre Broadcast		Dwohowyoot	Restricted
Herbicide	Formulation	Active Mode o Ingredient	Mode of Action	Preharvest Interval	Entry Interval
Balan 60DF (benefin)	2.0 lb	1.2 lb	15		12 hours

Comments: Labeled for Alfalfa, Birdsfoot Trefoil, and Clovers. Incorporate BALAN into the upper (2-3 inches) soil surface up to 3 weeks days before planting. BALAN must be incorporated within 8 hours of surface application. If BALAN is applied to warm, wet soils or if wind velocity is consistentanly greater than 10 mph, variable weed control may result. A tandem disc or PTO driven tillage equipment (i.e., tillers, culivators, or hoes) is the recommended equipment for incorporation of BALAN. Two passes in different directions are required for incorporation of BALAN with a tandem disc. PTO driven tillage equipment operated in coarse textured soils may result in uneven distribution of BALAN due to excess soil being deposited into the wheel tracks from the middles.

Eptam 20G 15 lb 3.0 lb 8 14 days 12 hours Eptam 7E 2.25-4.5 pt 2.0-3.9 lb (EPTC)

Comments: *Labeled for Alfalfa, Birdsfoot Trefoil, Clovers, and Lespedeza.* Uniformly incorporate EPTAM immediately after application, preferably conduct incorporation and application in the same operation, in the top 2 to 3 inches of the soil profile prior to planting. Use power driven cultivation equipment set to a depth of 2 to 3 inches or a tandem disc set to a depth of 4 to 6 inches operated at 4 to 6 mph followed by a spike-tooth harrow or other leveling device which extends beyond the ends of the disc. Seeding of the legumes should occur as soon as possible after application of EPTAM. Do not use EPTAM if grass or grain nurse crop is to be planted with the legume. Do not use on white Dutch clover.

Preemergence Herbicides for Weed Management in Seedling Forage Legumes

	Rate/Acre	Rate/Acre Broadcast		Duchamyast	Restricted
Herbicide	Formulation	Active Ingredient	Mode of Action	Preharvest Interval	Entry Interval
Prowl H20 3.8AS	1.1-2.1 pt		3	14 days	24 hours
(pendimethalin)		0.52-1.0 lb			

Comments: *Labeled for Alfalfa only*. Apply to seedling alfalfa from the second trifoliate growth stage but before it 6 inches in height. Applications made after 6-inch heights may result in poor weed control because of reduced spray coverage to the soil.

Solicam 80DF	1.25-2.5 lb			28 days	12 hours
(norflurazon)		1.0-2.0 lb	12		

Comments: *Labeled for Alfalfa only.* Apply SOLICAM to seedling alfalfa after it has emerged and been actively growing for 3 months. Use the lower rate on coarse textured soils (sand, loamy sand, and sandy loam). Use the higher rate on medium textured soils (loam through sandy clay) and when heavier weed pressure is expected. Do not apply more than 2.5 lbs in a single application or in split applications. SOLICAM may be tank mixed with 2,4-DB, GRAMOXONE, PURSUIT, VELPAR, SINBAR, METRIBUZIN, EPTAM, POAST, KERB, and KARMEX.

Preemergence Herbicides for Weed Management in Established Forage Legumes (>1 Year)

	Rate/Acre	Rate/Acre Broadcast		Dwahawaat	Restricted
Herbicide	Formulation	Active Ingredient	Mode of Action	Preharvest Interval	Entry Interval
Chateau 51WDG	4.0 oz			25 days	12 hours
(flumioxazin)		0.128 lb	14		

Comments: Labeled for Alfalfa only. Apply to established alfalfa with a maximum growth of 6 inches or less for residual control of selected weeds in alfalfa. Applications made to alfalfa greater than 6 inches in height may result in unacceptable buring of treated leaves and stems. For residual control of winter annual weeds, the best preemergence timing is in the fall after the last cutting has occurred. For residual control of summer annual weeds, the optimum timing is in the spring before initiation of alfalfa growth (less than 6 inches in height). CHATEAU may be tank mixed with PARAQUAT for enhanced burndown of winter and summer annuals in the fall after last cutting or in the summer between cuttings. Do not use on mixed alfalfa-grass stands. Do not make sequential applications of CHATEAU within 60 days of the first application. Do not apply more than 8 fl oz/A of CHATEAU per growing season.

Prowl H20 3.8AS 1.1-4.2 qt 3 14 days 24 hours (pendimethalin) 1.1-4.0 lb

Comments: *Labeled for Alfalfa only*. Apply to established alfalfa in a single application or in sequential applications before the canopy reaches 6 inches in height. Application timings include fall after the last cutting/mowing, during winter dormancy, in the spring, or between cuttings. Applications made after 6-inch heights could result in poor weed control because of reduced spray coverage to the soil.

 Solicam 80DF
 1.25-2.5 lb
 28 days
 12 hours

 (norflurazon)
 1.0-2.0 lb
 12

Comments: *Labeled for Alfalfa only.* Apply SOLICAM in established alfalfa (>1-year-old) following mowing or cutting to ensure spray reaches the soil surface. SOLICAM may be applied in dormant alfalfa if the stand is not actively growing. Do not apply SOLICAM to seedling alfalfa until it has emerged and been actively growing for 3 months. Use the lower rate on coarse textured soils (sand, loamy sand, and sandy loam). Use the higher rate on medium textured soils (loam through sandy clay) and when heavier weed pressure is expected. Do not apply more than 2.5 lbs in a single application or in split applications. SOLICAM may be tank mixed with 2,4-DB, GRAMOXONE, PURSUIT, VELPAR, SINBAR, METRIBUZIN, EPTAM, POAST, KERB, and KARMEX.

Treflan 4HFP 4.0 pt 2.0 lb 3 21 days 12 hours

Comments: *Labeled for Alfalfa only*. Apply TREFLAN immediately after a cutting/mowing or during the dormant season in the fall or winter. Do not apply more than 4.0 pt/A during any growing season. Rainfall or irrigation of at least 0.5 inch is required after application for optimum weed control. TREFLAN will not control existing weeds. Do not apply to actively growing alfalfa.

 Velpar 2L (hexazinone)
 2.0-3.0 pt
 30 days
 48 hours

 Velpar 75DF
 0.67-1.0 lb
 5

Comments: *Labeled for Alfalfa only.* Apply VELPAR as a broadcast spray to dormant established alfalfa (>1-year-old) during the fall, winter, or early spring months before significant growth or regrowth (<2 inches) has occurred. Add NIS at 1 qt per 100 gallons of spray solution for enhanced control of emerged weeds at the time of application. Provides control and/or suppression of chickweed, henbit, deadnettle, field pennycress, wild mustard, wild radish, corn spurry, and shepherdspurse. Do not apply within 30 days of harvest (cutting for hay) or feeding of forage or grazing. Do not exceed 1.5 lb ai *hexazinone* per acre per application/year.

POST Herbicides for Weed Management in Seedling Forage Legumes (1st year) [cont]

	Rate/Acre	Rate/Acre Broadcast		Duchamiast	Restricted
Herbicide	Formulation	Active Ingredient	Mode of Action	Preharvest Interval	Entry Interval
2,4-DB 2S	2.0-6.0 pt	0.5-1.5 lb	4	30 days	48 hours
2 4-DR 1 75S	4 33-6 5 nt	0.95-1.4 lb			

Comments: *Labeled for Alfalfa only.* Apply 2,4-DB as a broadcast spray to seedling alfalfa when it has reached the 1 to 2 trifoliate growth stage to control selected broadleaf weeds (for best results, target weeds less than 1 inch in height) including annual morningglory, cocklebur, pigweed, and wild mustard. Use the higher rate range for weeds up to 3 inches in height. For suppression of curly dock and smartweed (up to 3 inches in height), apply the highest labeled rate for the 2,4-DB product. Apply to actively growing alfalfa. Twisting and/or malformation of the stems and leaves may occur after application, but alfalfa will outgrow this response. The addition of a NIS at 0.25 %v/v may improve weed control results. Wild mustard and radish that has overwintered may not be controlled by 2,4-DB. Do not graze or feed seedling alfalfa to meat or dairy livestock within 60 days of application. Do not spray when crop is stressed from lack of moisture. Do not spray when temperature exceeds 90F and/or is predicted to exceed 90F during the three days following application. Rainfall or overhead irrigation within 7 to 10 days of application of 2,4-DB can cause unacceptable crop injury. **Rainfast interval = None.**

Kerb 50W	1.0-3.0 lb	0.5-1.5 lb	3	120 days	24 hours
(pronamide)					

Comments: Labeled for Alfalfa, Birdsfoot Trefoil, Crown Vetch, and Clovers. Apply KERB in a minium of 20 gallons per acre as a postemergence residual after the seedling legume has reached the trifoliate growth stage in the fall. Optimum herbicidial activity occurs when applications are made under cool temperature conditions (55-60F) and are followed by rainfall or irrigation. KERB must be applied before soils freeze-up. KERB has postemergence activity on bluegrass, foxtail barley, chickweed, and Italian ryegrass, but most activity provided after application is residual. Use the higher rate range for larger weeds. Do not apply more than 4 lb KERB per acre per year. Do not graze or harvest for forage or dehydration within 120 days following application of the KERB application. Rainfast interval = None.

Glyphosate		0.75-1.5 lb ae	9	5 days	4 hours
(various)					
3.0 lb ae	32-64 fl oz				
4.5 lb ae	22-44 fl oz.				

Comments: USE ONLY ON ALFAFLA VARIETIES DESIGNATED AS ROUNDUP READY! Apply GLYPHOSATE at 0.75 to 1.5 lb ae/A over-the-top of seedling alfalfa from emergence up to 5 days before cutting. Up to 10 percent of the alfalfa seedings will not contain the Roundup Ready gene and not survive the first application of GLYPHOSATE. To eliminate effects of stand gaps created by the loss of these plants, make a single application of GLYPHOSATE before the 4-trifoliate stage in new stands. Controls annual grasses and broadleaves. In general, the first over-the-top broadcast application should be applied early to minimize weed competition on seedling alfalfa. Tank mix partners include POAST, POAST PLUS, SELECT, SELECT MAX, RAPTOR, or PURSUIT. **Rainfast interval = 4 hours.**

•					
Paraquat 2SL	0.75-1.25 pt	0.188-0.31 lb	22	60 days	12 hours
Paraquat 3SL	0.5-0.8 pt	0.188-0.30 lb			

Comments: PARAQUAT is a RESTRICTED USE PESTICIDE. *Labeled for alfalfa only.* Apply PARAQAT in a minimum of 10 gallons of water (15-20 GPA is preferred for best activity on target weeds) immediately after cutting for hay or grazing for control of small annual broadleaf and grass weeds. Add NIS at 1 qt per 100 gal of spray solution. Do not apply if regrowth after grazing or cutting for hay is more than 2 inches. Do not make more than one application per year. **Rainfast interval = 30 minutes.**

POST Herbicides for Weed Management in Seedling Forage Legumes (1st Year) [cont]

	Rate/Acre	Rate/Acre Broadcast		Durch comment	Doctricted
Herbicide	Formulation	Active Ingredient	Mode of Action	Preharvest Interval	Restricted Entry Interval
Poast 1.5E (sethoxydim)	1.0-1.5 pt	0.19-0.28 lb	1	7 days (undried) 14-20 days (dried)	12 hours
Poast Plus 1E	1.5-2.25 pt			(arrea)	

Comments: *Labeled for Alfalfa, Birdsfoot Trefoil, and Clovers.* Apply POAST or POAST PLUS anytime during seedling legume growth before annual grasses exceed 4-6" tall. For rhizome johnsongrass, apply POAST at 1.5 pt/A (2.25 pt/A POAST PLUS) up to 25" tall. A second application of POAST at 1.0 pt/A (1.5 pt/A POAST PLUS) may be applied to control regrowth up to 12" tall. For bermudagrass, treat 6" runners with 1.5 pt/A of POAST (2.25 pt/A POAST PLUS), and then apply a second application of 1.0 pt/A of POAST (1.5 pt/A POAST PLUS) to 4" re-growth. Add MSO at 1.5 pt/A or COC 2 pt/A plus UAN at 4-8 pt/A or AMS at 2.5 lb/A for enhanced crabgrass activity. Do not add UAN or AMS to a tank mix of POAST/POAST PLUS plus 2,4-DB. Do not apply within 7 days of grazing or feeding (undried) or 14 days of cutting for hay (20 days for clover hay) [dried]. Do not tank mix 2,4-DB with POAST/POAST PLUS when applying to clover. There is no grazing or feeding restrictions following application of POAST/POAST PLUS. Do not apply more than 2.5 pt/A of POAST per application. Do not apply more than 6.5 pt/A of POAST per season. Do not apply more than 3.75 pt/A of POAST PLUS per application. Do not apply more than 9.75 pt/A of POAST PLUS per season. Rainfast interval = 1 hour.

Pursuit 2AS	3.0-6.0 fl oz	0.047-0.094 lb	2	30 days	4 hours
(imazethapyr)					

Comments: *Labeled for Alfalfa and Clovers.* Apply PURSUIT as a broadcast spray to seedling alfalfa or clover after the 2nd trifoliate has fully expanded and most weeds are 1 to 3 inches in height. Use the higher rate range for larger weeds. Seedling alfalfa or clover may exhibit temporary reduction in growth or leaf yellowing after an application of PURSUIT. The addition of COC at 1.0% v/v or MSO at 1.0% v/v or NIS at 0.25% v/v is required. Do not apply more than 6 fl oz/A of PURSUIT per year to alfalfa or clover. Do not feed, graze, or harvest alfalfa or clover for 30 days following application of PURSUIT. **Rainfast interval = None.**

Raptor 1AS	4.0-6.0 fl oz		None	4 hours
(imazamox)	0.031-0.047 lb	2		

Comments: Labeled for Alfalfa only. Apply RAPTOR as a broadcast spray to seedling alfalfa after the 2nd trifoliate has fully expanded and most weeds are 1 to 3 inches in height. Use the higher rate range for larger weeds. Seedling alfalfa may exhibit temporary reduction in growth after an application of RAPTOR. Do not apply more than one RAPTOR application per year to alfalfa. Do not apply more than 6 fl oz/A to alfalfa per year (growing season). Do not make sequential applications of PURSUIT followed by RAPTOR (or vice versa) within a 60-day period during the growing season due to an increased potential crop response. Add COC or MSO at 1 to 2 gallons/100 gallons of spray solution or a NIS at 1 qt/100 gallons of spray solution plus nitrogen-based fertilizer, such as 28% N or UAN at 2.5 gallons/100 gals of spray solution or AMS at 12 to 15 lbs/100 gals of spray solution is required. Rainfast interval = 1 hour.

POST Herbicides for Weed Management in Seedling Forage Legumes (1st Year) [cont]

	Rate/Acre	Rate/Acre Broadcast		Preharvest	Restricted
Herbicide	Formulation	Active Ingredient	Mode of Action	f Action Interval	Entry Interval
Select 2EC (clethodim)	10.0-16.0 oz	0.091-0.25 lb	1	15 days	12 hours

Select MAX 0.97EC 12.0-32.0 oz

Comments: Labeled for Alfalfa and Clovers. Apply in a minimum of 10 gallons per acre anytime during seedling legume growth before annual grasses exceed 4-6" tall. For rhizome johnsongrass, apply 10 oz/A (12-14 oz/A SELECT MAX) up to 24" tall. For bermudagrass, treat when 6" runners are present with 10 oz/A (16 oz/A SELECT MAX). Use the higher rate when heavy infestations of perennial grasses are present. Repeat applications may be needed for perennial grasses with large crowns. Wait a minimum of 14 days between applications. Add COC at 1 qt/A plus AMS at 2.5-4.0 lb/A for enhanced perennial grass activity. SELECT/SELECT MAX may be tank mixed with 2,4-DB, PURSUIT, RAPTOR (SELECT MAX only) or BUCTRIL herbicides and ASANA XL (SELECT MAX only) BAYTHROID, DANNITOL (SELECT MAX only), DIMETHOATE, LORSBAN, ORTHENE (SELECT MAX only), POUNCE, and WARRIOR insecticides. Rainfast interval = 1 hour.

POST Herbicides for Weed Management in Established Forage Legumes (>1 Year)

	Rate/Acre	e Broadcast	Duchawy		Destricted	
Herbicide	Formulation	Active Ingredient	Mode of Action	Preharvest Interval	Restricted Entry Interval	
2,4-DB 2S	2.0-6.0 pt	0.5-1.5 lb	4	30 days	48 hours	
2,4-DB 1.75S	4.33-6.5 pt	0.95-1.4 lb				

Comments: Labeled for Alfalfa only. Apply 2,4-DB as a broadcast spray to actively growing, established alfalfa (>1 year old) to control small (<1 inch) broadleaf weeds including annual morningglory, cocklebur, pigweed, and wild mustard. Use the higher rate range for weeds up to 3 inches in height. For suppression of curly dock and smartweed (up to 3 inches in height), apply the highest labeled rate for the 2,4-DB product. Established alfalfa is less tolerant of 2,4-DB than in the seedling growth stage. Twisting and/or malformation of the stems and leaves may occur after application, but alfalfa will outgrow this response. The addition of a NIS at 0.25 %v/v may improve weed control results. Wild mustard and radish that has overwintered may not be controlled by 2,4-DB. Do not spray when crop is stressed from lack of moisture. Do not spray when temperature exceeds 90F and/or is predicted to exceed 90F during the three days following application. Rainfall or overhead irrigation within 7 to 10 days of application of 2,4-DB can cause unacceptable crop injury. Rainfast interval = None.

Glyphosate		0.75-1.5 lb ae	9	5 days	4 hours
(various)					
3.0 lb ae	32-64 fl oz				
4.5 lb ae	22-44 fl oz.				

Comments: FOR USE ONLY ON ALFAFLA VARIETIES DESIGNATED AS ROUNDUP READY! Apply GLYPHOSATE at 0.75 to 1.5 lb ae/A over-the-top of actively growing, established alfalfa from emergence up to 5 days before cutting. Apply GLYPHOSATE after weeds have emerged but before alfalfa growth or re-growth interferes with spray coverage of weeds. Controls annual grasses and broadleaves. Do not exceed 44 fl oz/A of GLYPHOSATE per single in-crop application. Sequential applications must be made a minimum of 7 days apart. Do not exceed 4.1 qt/A (132 fl oz/A) of in-crop applications per year. Remove livestock before application. Tank mix partners include ASSURE II, POAST, PURSUIT, RAPTOR, or SELECT MAX. **Rainfast interval = 4 hours.**

POST Herbicides for Weed Management in Established Forage Legumes (>1 Year) [cont]

	Rate/Acre	Broadcast		Duckamyost	Restricted Entry Interval
Herbicide	Formulation	Active Ingredient	Mode of Action	Preharvest Interval	
Poast 1.5E (sethoxydim)	1.0-1.5 pt	0.19-0.28 lb	1	7 days (undried) 14-20 days (dried)	12 hours
Poast Plus 1E	1.5-2.25 pt			(urreu)	

Comments: *Labeled for use in Alfalfa, Birdsfoot Trefoil, and Clovers.* Apply POAST or POAST PLUS anytime during established forage legume growth before annual grasses exceed 4-6" tall. For rhizome johnsongrass, apply POAST at 1.5 pt/A (2.25 pt/A POAST PLUS) up to 25" tall. A second application of POAST at 1.0 pt/A (1.5 pt/A POAST PLUS) may be applied to control regrowth up to 12" tall. For bermudagrass, treat 6" runners with 1.5 pt/A of POAST (2.25 pt/A POAST PLUS), and then apply a second application of 1.0 pt/A of POAST (1.5 pt/A POAST PLUS) to 4" regrowth. Add MSO at 1.5 pt/A or COC 2 pt/A plus UAN at 4-8 pt/A or AMS at 2.5 lb/A for enhanced crabgrass activity. Do not add UAN or AMS to the tank mix of POAST/POAST PLUS plus 2,4-DB. Do not apply within 7 days of grazing or feeding (undried) or 14 days of cutting for hay (20 days for clover hay) [dried]. Do not tank mix 2,4-DB with POAST/POAST PLUS when applying to clover. There is no grazing or feeding restrictions following application of POAST/POAST PLUS. Do not apply more than 2.5 pt/A/application or 6.5 pt/A/season of POAST. Do not apply more than 3.75 pt/A/application or 9.75 pt/A/season of POAST PLUS. **Rainfast interval = 1 hour.**

Pursuit 2AS	3.0-6.0 fl oz	0.047-0.094 lb		30 days	4 hours
(imazethapyr)			2		

Comments: Labeled for use in Alfalfa and Clovers. Apply PURSUIT as a broadcast spray to established alfalfa or clover (> 1 year old) after the 2nd trifoliate has fully expanded (but before 3 inches of regrowth has occurred to ensure adequate spray coverage of the target weeds). Use the higher rate range for larger weeds (>3 inches in height). Alfalfa or clovers may exhibit temporary reduction in growth or leaf yellowing if PURSUIT is applied under cool conditions (<40 F). The addition of COC at 1.0% v/v or MSO at 1.0% v/v or NIS at 0.25% v/v is required. Do not apply more than 6 fl oz/A of PURSUIT per year to alfalfa or clover. Do not apply more than 4 fl oz of PURSUIT during last year of the stand. Do not feed, graze, or harvest alfalfa or clover for 30 days following application of PURSUIT. Rainfast interval = None.

Select 2EC	10.0-16.0 oz			15 days	12 hours
(clethodim)		0.091-0.25 lb	1		

Select MAX 0.97EC 12.0-32.0 oz

Comments: Labeled for use in Alfalfa and Clovers. Apply in a minimum of 10 gallons per acre anytime during established forage legume growth before annual grasses exceed 4-6" tall. For rhizome johnsongrass, apply SELECT at 10 oz/A (12-14 oz/A SELECT MAX) up to 24" tall. For bermudagrass, treat when 6" runners are present with SELECT at 10 oz/A (16 oz/A SELECT MAX). Use the higher rate when heavy infestations of perennial grasses are present. Repeat applications may be needed for perennial grasses with large crowns. Wait a minimum of 14 days between applications. Add COC at 1 qt/A plus AMS at 2.5-4.0 lb/A for enhanced perennial grass activity. SELECT/SELECT MAX may be tank mixed with 2,4-DB, PURSUIT, RAPTOR (SELECT MAX only) or BUCTRIL herbicides and ASANA XL (SELECT MAX only) BAYTHROID, DANNITOL (SELECT MAX only), DIMETHOATE, LORSBAN, ORTHENE (SELECT MAX only), POUNCE, and WARRIOR insecticides. Rainfast interval = 1 hour.

POST Herbicides for Weed Management in Established Forage Legumes (Between Cuttings)

	Rate/Acre	Broadcast		Preharvest	Restricted	
Herbicide	Formulation	Active Ingredient	Mode of Action	Interval	Entry Interval	
Paraquat 2SL	1.0 pt	0.25 lb	22	30 days	12 hours	
Paraauat 3SL	0.7 pt	0.26 lb				

Comments: PARAQUAT is a RESTRICTED USE PESTICIDE. *Labeled for use in alfalfa only.* Apply PARAQUAT to after alfalfa has been removed for hay or silage in a minimum of 10 gallons of water (15-20 GPA is preferred for best activity on target weeds). Do not treat more than 5 days after cutting. For established stands, make 1 to 3 applications as needed to control small seeding weeds present after hay or silage removal. Do not make more than 2 applications during the first growing season. Provides control of small annual broadleaf and grass weeds. Crop foliage present at time of application will be burned. Add NIS at 1 qt per 100 gal of spray solution. **Rainfast interval = 30 minutes.**

Pursuit 2AS	3.0-6.0 fl oz			30 days	4 hours
(imazethapvr)		0.047-0.094 lb	2		

Comments: Labeled for use in Alfalfa and Clovers. Apply PURSUIT as a broadcast spray to established alfalfa or clover (> 1 year old) following cutting and removal of hay or silage from the field. Apply PURSUIT before significant alfalfa or clover regrowth (3 inches) following cutting. Use the higher rate range for larger weeds (>3 inches in height). Alfalfa or clovers may exhibit temporary reduction in growth or leaf yellowing if PURSUIT is applied under cool conditions (<40 F). The addition of COC at 1.0% v/v or MSO at 1.0% v/v or NIS at 0.25% v/v is required. Do not apply more than 6 fl oz/A of PURSUIT per year to alfalfa or clover. Do not apply more than 4 fl oz of PURSUIT during last year of the stand. Do not feed, graze, or harvest alfalfa or clover for 30 days following application of PURSUIT. Rainfast interval = None.

Raptor 1AS	4.0-6.0 fl oz			None	4 hours
(imazamox)		0.031-0.047 lb	2		

Comments: Labeled for use in Alfalfa only. Apply RAPTOR as a broadcast spray to established alfalfa (> 1 year old) following cutting and removal of hay or silage from the field. Apply PURSUIT before significant alfalfa or clover regrowth (3 inches) following cutting. Use the higher rate range for larger weeds (>3 inches in height). Do not apply more than one RAPTOR application per year to alfalfa. Do not apply more than 6 fl oz/A to alfalfa per year (growing season). Do not make sequential applications of RAPTOR followed by PURSUIT (or vice versa) within a 60-day period during the growing season due to an increased potential crop response. Add COC or MSO at 1 to 2 gallons/100 gallons of spray solution or a NIS at 1 qt/100 gallons of spray solution plus nitrogen-based fertilizer, such as 28% N or UAN at 2.5 gallons/100 gals of spray solution or AMS at 12 to 15 lbs/100 gals of spray solution is required. Rainfast interval = 1 hour.

POST Herbicides for Weed Management in Dormant Forage Legumes (>1 Year)

	Rate/Acre	e Broadcast		Duchamast	Restricted
Herbicide	Formulation	Active Ingredient	Mode of Action	Preharvest Interval	Entry Interval
Paraquat 2SL	1.0-2.0 pt	0.25-0.50 lb	22	60 days	12 hours
Paraauat 3SL	0.7-1.3 pt	0 26-0 49 lh			

Comments: PARAQUAT is a RESTRICTED USE PESTICIDE. *Labeled for alfalfa only.* Apply PARAQUAT to dormant established alfalfa (>1-year-old) in a minimum of 10 gallons of water (15-20 GPA is preferred for best activity on target weeds) during the fall or winter months after the last cutting but before regrowth of new green foliage in the spring. Provides control of small winter annual broadleaf and grass weeds. Tank mix METRIBUZIN with PARAQUAT for enhanced activity on existing weed vegetation and residual weed control in dormant established alfalfa. Add NIS at 1 qt per 100 gal of spray solution. Do not make more than one application per year. **Rainfast interval = 30 minutes.**

Kerb 50W	1.0-3.0 lb	3	120 days	24 hours
(pronamide)	0.5-1.5 lb			

Comments: *Labeled for Alfalfa, Birdsfoot Trefoil, Crown Vetch, and Clovers.* Apply KERB in a minimum of 20 gallons per acre as a postemergence residual during the fall or winter months following the last cutting or grazing after daytime temperature has fallen into the 55-60F range and rainfall or overhead irrigation is expected after a KERB application. KERB must be applied before soils freeze-up. KERB has postemergence activity on bluegrass, chickweed, and Italian ryegrass, but most activity provided after application is residual. Use the higher rate range for larger weeds. Do not apply more than 4 lb KERB per acre per year. Do not feed or harvest for forage or dehydration within 120 days of the KERB application. **Rainfast interval = None.**

Metribuzin 75DF	5.33-8.0 oz		5	28 days	12 hours
(metribuzin)		0.25-0.375 lb			

Comments: *Labeled for Alfalfa only.* Apply METRIBUZIN dormant established alfalfa (>1 year old) in a minimum of 10 gallons per acre as a postemergence residual during the fall or winter months following the last cutting or grazing. Provides control and/or suppression of chickweed, henbit, deadnettle, rescuegrass, downy brome, field pennycress, and shepherdspurse. Use lower rates on coarse textured soils with less than 1% organic matter. Do not apply METRIBUZIN after alfalfa growth begins in the spring or before growth ceases in the fall. For best results, apply when weeds are less than 2 inches tall or before weed foliage is 2 inches in diameter.

Raptor 1AS	4.0-6.0 fl oz			None	4 hours
(imazamox)		0.031-0.047 lb	2		

Comments: *Labeled for Alfalfa only.* Apply RAPTOR as a broadcast spray to dormant established alfalfa (>1 year old) during the fall, winter, or early spring months before significant growth or regrowth (<3 inches) has occurred which allows RAPTOR to reach the target weeds. Target application when most of the weeds present are 1 to 3 inches in height. Use the higher rate range for larger weeds. Do not apply more than one RAPTOR application per year to alfalfa. Do not apply more than 6 fl oz/A to alfalfa per year (growing season). Add COC or MSO at 1 to 2 gallons/100 gallons of spray solution or a NIS at 1 qt/100 gallons of spray solution plus nitrogen-based fertilizer, such as 28% N or UAN at 2.5 gallons/100 gals of spray solution or AMS at 12 to 15 lbs/100 gals of spray solution is required. **Rainfast interval = 1 hour.**

Weed Response¹ to Herbicides for Weed Management in Forage Legumes

Weed Response ¹ to Herbicia	bicides for Weed Management in Forage Legumes																
		P	PI		ı	PRE		1		1	1	1	POST	1	T	1	
	Lifecycle	Balan	Eptam	Chateau	Prowl H20	Solicam	Treflan	Velpar	2,4-DB	Kerb	Glyphosate	Gramoxone	Metribuzin	Poast	Pursuit	Raptor	Select
alligatorweed	A				P		P				GE	G		P			P
amaranth, spiny	Α	GE		GE	FG	GE	G		FG	P	P	Е	G	P	FG	F	P
apple, tropical soda	P	P			P		P	P	P	P	P	P	P	P			P
bahiagrass	P	P	P	P	P	G*	P	P	P	P	P	FG	P	G	P	P	GE
barley, little	Α				P	GE	P	F	P	GE		GE		G			G
bedstraw, smooth	Α	P			F		F	P	P		G	G		P	GE	GE	P
Bermudagrass	P	P	P	P	P	P	P	F	P	P	FG	F	P	Е	P	P	G
blackberry/dewberry	P	P	P	P	P	P	P	P	P	P	P	P	P	P	P	P	P
broomsedge	P	P	P	P	P	P	P	Р	P	P		FG	P	P	P	P	P
boneset, lateflower	Р	Р	P	P					P			G	Р	Р			Р
bullrush	P	P	P	P	P	P	P	P	P		P	P	P	P	P	P	P
buttercup	Α				P		P	P	P			FG		P			P
carrot, wild	В	Р			P		P					FG		Р			P
cheat	Α			F	G	GE	G	P	P			Е		G			GE
chickweed, common	Α	GE	GE	GE	F	GE	F	Е		GE		G		P	GE	F	P
cocklebur, common	A	P	P	Р	P	F	P	P	GE		P	Е	F	Р	GE	GE	P
crabgrass	Α	GE	GE	F	GE	GE	GE	P	P	GE	GE	Е	G	Е	FG	G	Е
croton, woolly	Α				P		P					P		P			P
cudweed	Α				P	G	P					P		Р			Р
dallisgrass	P	P	P	P	P	P	P	P	P	P		GE	P	FG	P	P	G
dandelion	P	P	P	P	P	P	P	P	FG	P	G	P		P	P	P	P
dock, curly	Р	Р	Р	Р	P	P	Р	Р	G	Р		Р		Р	Р	P	Р
dodder	Α	P	P	P	P	P	P			P		P		P	F	P	P
dogbane, hemp	P	P	P	P	P	P	P	P	P	P		P	P	P	P	P	P
dogfennel	Р	Р	Р	Р	P	G	P	Р		Р		Р	Р	Р	Р	Р	P
eveningprimrose, cutleaf	Α				P		P					F		P	P	P	P
falsedandelion, Carolina	В				P		P					P		P	P	P	P
foxtail, knotroot	Р	Р	Р	Р	P	F	P	Р	Р	Р		FG	Р	FG	Р	Р	FG
foxtail, yellow	Α	GE	GE	F	F	GE	F	P	P	P	G	G	F	GE	G	G	Е
garlic, wild	P	P			P		P	P	F			P	P	P	P	P	P
geranium, Carolina	Α				P	GE	P	Р				Р		Р			Р
goldenrod	P	P	P	P	P	FG	P	P	P	G		P	P	P	P	P	P
goosegrass	Α		GE	F	G	GE	G	P	P	P	GE	E	G	GE			E
greenbriar (smilax)	Р	Р	Р	Р	P		Р	Р	Р	Р	P	Р	Р	Р	Р	Р	Р
henbit	A		GE	GE	FG	F	FG	F	F	F	GE	F	G	P	GE	FG	P
honeysuckle	P	P	P	P	P	P	P	P	P	Е	P	P	P	P	P	P	P
horsenettle	Р	Р	Р	Р	P	Р	Р	Р	Р	PF	P	Р	Р	Р	Р	Р	Р
horseweed	A			GE	P	F	P	P	F	G		G	P	P			P
									_								_

¹Key to Response Ratings: E = excellent control, 90% or better; G=good control, 80-90%; F=fair control, 70-80%; P=poor control, less than 70%; --- = Insufficient data; ²Abbreviations: A = annual; B = Biennial; P = Perennial; *Seedling only

Weed Response¹ to Herbicides for Weed Management in Forage Legumes (cont)

weea kesponse to Her	DICE		PI	eeu	MUI	PRE	HIEL	ıt III	TOI (iye I	æyu		POST	ii)			
		Г.	F 1			TILL		l				l	1031		l	l	
	Lifecycle	Balan	Eptam	Chateau	Prowl H20	Solicam	Treflan	Velpar	2,4-DB	Kerb	Glyphosate	Gramoxone	Metribuzin	Poast	Pursuit	Raptor	Select
Johnsongrass	P	P	P	P	F	F	FG	P	P	P		E	P	GE	F*	F*	E
kudzu	P	P	P	P	P	P	P	Р	P	P	P	P	P	P	P	P	P
lespedeza, sericea	P	P	P	P	P	P	P	Р	F	P	P	P	P	P	P	P	P
lettuce, prickly	В				P		P	Р	F	Р	P	FG		P			Р
mint, perilla	Α	P	P	P	P		P	P		P	P			P			P
mustard, wild	Α			G	P	GE	P	GE	G	GE		F	GE	P	G	GE	P
nutsedge	P	Р	GE	Р	P	F	P	Р	Р	Р	P	FG	F	Р	F	F	Р
orange, trifoliate	P	P	P	P		P		P	P	P	P	F	P	P	P	P	P
palmetto	P	P	P	P	P	P	P	P	P	P	P	P	P	P	P	P	P
panicum, Texas	A	GE	GE	F	FG	GE	G	Р	Р	Р	GE	GE	F	GE	Р	Р	Е
passionflower, maypop	P	P	P	P	P	P	P	P	P	P	P	P	P	P	P	P	P
pear, prickly	P	P	P	P	P	P	P	P	P	P	P	PF	P	P	P	P	P
pepperweed, Virginia	A				FG	GE	FG	Р						P	G	Р	Р
persimmon	P	P	P		P	P	P	P	P		P		P	P	P	P	P
pigweeds	Α	GE		GE	FG	GE	G	GE	G		P	Е	FG	P	FG	FG	P
plantains	Р		P	Р	P	P	P	Р	Р	Р	P		P	P	Р	P	Р
pokeweed, common	P	P	P	P	P	P	P	P	P	P	P	PF	P	P	P	P	P
radish, wild	Α			GE	P	GE	P	GE	FG	GE		FG	GE	P	F	GE	P
ragweed, common	A	P		GE	P	F	P	Р	G			FG	F	P	G	F	Р
rescuegrass	Α							P	P	P		G	P	G	P	P	G
rose, Cherokee	P	P	P	P	P	P	P	P	P	P	P		P	P	P	P	P
ryegrass, annual	Α	GE	GE	F	G	GE	GE	Р	Р	GE		GE	F	GE	Р	G	Е
sandbur	Α	GE	GE	F	G	GE	GE	P	P	P	GE	GE	F	G	P	P	Е
shepherdspurse	Α			GE	F	GE	FG	GE		GE		G	GE	P	G	F	P
sicklepod	Α		GE		P	F	P		F			G	G	P			P
sida, arrowleaf	Α		G		P	G	P	P	F			P		P			P
sida, prickly	A		G		P	GE	P	P	G			P		P			P
smartweed	Α			GE	P	F	P		GE	G		G	GE	P	G	GE	P
smutgrass	P	P	P	P	P	F	P	P	P	P		G	P	G	P	P	GE
sneezeweed, bitter	P	P	P	P	P		P	P	P	P	P	GE		P			P
sorrel, red	P	P	P	P	P	P	P	P	P	G*	P	FG	P	P			P
spurge, nodding	Α				P	F	P	P	P		P	FG	G	P	FG	F	P
thistles	В	P			P		P	P	FG		P	G		P			P
torpedograss	P	P	P	P	P	FG	P	P	P	P		G	P	FG	P	P	G
trumpetcreeper	P	P	P	P	P	P	P	P	P	P	P	P	P	P	P	P	P
vaseygrass	P	P	P	P	P	F	P	P	P	P		FG	P	G	P	P	GE
vervain, blue	Р	P	P		P		P				P		P	P	P	P	Р
1Vou to Dosmonas Datinas E - suco	11	-	000/ -		C		1 O		. E-fa:			000/. 1				_	007 -

¹Key to Response Ratings: E = excellent control, 90% or better; G=good control, 80-90%; F=fair control, 70-80%; P=poor control, less than 70%; --- = Insufficient data; ²Abbreviations: A = annual; B = Biennial; P = Perennial; *Seedling only

WEED CONTROL IN GRASS FORAGES

Mike Marshall, Extension Weed Specialist

Postemergence Herbicides for Weed Management in Newly Sprigged Bermudagrass

Herbicide	Rate/Ac	re Broadcast	Mode of Action	Preharvest	Restricted
	Formulation	Active Ingredient	Mode of Action	Interval	Entry Interval
Direx 4L	0.8-2.4 qt			70 days	12 hours
(diuron)		0.8-2.4 lb	7		

Diuron 4L

Comments: Apply DIREX immediately after sprigging to control of annual broadleaves and grasses (up to 4" in height). Add a surfactant at 1 pt per 100 gallons of spray solution. Bermudagrass sprigs should be planted 2 inches deep to minimize chance of injury. Emerged bermudagrass at the time of treatment may be temporarily injured. DIREX is not labeled for use in established bermudagrass havfields and pastures.

Graslan 3.81L	1.0 pt			30 days	48 hours
(2,4-D choline		0.375 lb	4		
+ picloram)		0.10 lb	4		

Comments: GRASLAN is a RESTRICTED USE PESTICIDE. Apply GRASLAN at 1.0 pt/A to sprigged bermudagrass once runners (stolons) have reached 6 inches in length and growing conditions are favorable. *GRASLAN should not be used in areas of the state where cotton, tobacco, or other sensitive broadleaf crops are grown. Do not make applications when circumstances favor movement from treatment site to sensitive areas.*

Outrider 75DF	1.33 oz		2	14 days	12 hours
(sulfosulfuron)		0.062 lb			

Comments: Apply OUTRIDER at 1.33 oz/A to control johnsongrass, yellow and purple nutsedge, and other weeds in newly sprigged bermudagrass hayfields and pastures 4 weeks after emergence of sprigged areas. For best results, do not graze or mow pasture/hayfield 2 weeks before or 2 weeks after application. Addition of NIS at 1 qt/100 gal is required. A follow-up application of OUTRIDER can be made when sufficient weed regrowth is observed, but no sooner than 4 weeks after the previous application.

Surmount 2.15SL	1.5-6.0 pt			0 days	12 hours
(picloram +	0.22-0	.9 lb	4		
fluroxypyr)	0.18-0.	72 lb	4		

Comments: SURMOUNT is a RESTRICTED USE PESTICIDE. *Do not use SURMOUNT in areas of the state where cotton, tobacco, or other sensitive broadleaf crops are grown.* Apply at 1.5 pt/A to sprigged bermudagrass once runners (stolons) have reached 6 inches in length and growing conditions are favorable. Do not apply more than 3 qt/A per year. *Do not make applications when circumstances favor movement from treatment site to sensitive areas.*

Herbicides for Weed Management in Newly Sprigged Bermudagrass (cont)

Herbicide	Rate/Ac	re Broadcast	Mode of Action	Preharvest	Restricted
	Formulation	Active Ingredient	Mode of Action	Interval	Entry Interval
2,4-D 3.8SL amine or low volatile ester	1.0-2.0 qt	1.0-2.0 lb ae	4	7 days	48 hours

Comments: Apply 2,4-D to emerged broadleaf weeds 3-4 inches tall. Apply 1 lb ae/A for susceptible annual and biennial broadleaves and 2 lb ae/A for difficult-to-control broadleaf biennials and perennials. Apply low volatile esters from October through March. Use only non-volatile AMINE formulations from late March through September. Do not apply more than 2.0 qt per acre per season. Do not make more than 2 applications per year. Minimum interval between sequential applications is 30 days. For best results, apply to thistles when they are in the rosette stage of growth (less than 3 inches). *Do not make applications when circumstances favor movement from treatment site to sensitive areas.*

Herbicides for Weed Management in Dormant Established Grass Forages

Herbicide	Rate/Ac	re Broadcast	Mode of Action	Preharvest	Restricted
nerbiciue	Formulation	Active Ingredient	Interval		Entry Interval
Paraquat 2S	1.0-2.0 pt	0.25-0.50 lb	22	40 days	12 hours
Paraquat 3S	0.7-1.3 pt	0.26-0.49 lb			

Comments: PARAQUAT is a RESTRICTED USE PESTICIDE. Apply in a minimum of 10 gallons of water in late winter or early spring (February or March) before bermudagrass breaks dormancy and begins spring green-up. Add 1 pt NIS per 100 gal. of spray mix. Do not mow for hay until 40 days after treatment. Do not make more than 3 applications per year.

Glyphosate 9 21 days 12 hours acid equivalent (ae)

4.5 lb ae/gal 8-11 oz 0.28-0.38 lb ae

Comments: Apply in early- to late-winter months to early spring (prior to green-up) in bermudagrass pastures to control winter weeds. Apply before bermudagrass exhibits new growth in the spring. Some stunting will occur when applications are made when crop is not dormant. Only one application of GLYPHOSATE is permitted per year. If a spring application prior to growth initiation was made, then an application following the first cutting may not be made in the same year.

Prowl H_2O 3.8CS 1.1-4.2 qt 3 0 days 24 hours (pendimethalin) 1.1-4.0 lb

Comments: Apply PROWL H_2O in late-February to mid-March in early spring to dormant bermudagrass, bahiagrass, and switchgrass pastures. Apply before any new growth appears in the spring. Provides residual control of crabgrass, sandburs, and pigweed. PROWL H2O may be applied in two split applications with the first half at the onset of winter dormancy and the remainder in early spring before green-up. Do not apply more than 4.2 qt/A of PROWL H2O in any one cropping season.

Postemergence Herbicides for Weed Management in Grass Forages

Herbicide	Rate/A	cre Broadcast	Mode of Action	Preharvest	Restricted
	Formulation	Active Ingredient	Mode of Action	Interval	Entry Interval
Aim 2 EC	0.5-1.5 fl oz		14	0 days	12 hours
(carfentrazone)		0.008-0.024 lb			

Aim 1.9 EW

Comments: Apply AIM in a minimum of 25 gallons of finished spray solution with ground equipment to control broadleaf weeds up to 4 inches tall including bitter sneezeweed, cocklebur, hophornbeam copperleaf, woolly croton, and jimsonweed. AIM, at the higher rate, will provide suppression of buttercup, horsenettle, and dogfennel. Add a nonionic surfactant at 1 qt/100 gals plus ammonium sulfate at 2.5 lbs/A. May be tank mixed with other herbicides labeled for pasture use. Do not make sequential applications less than 7 days apart. Do not apply more than 5.9 fl oz/A per season. Do not make more than 3 applications per season.

Banvel 4SL	1.0-3.0 pt		4	30 days	24 hours
(dicamba)		0.5-1.5 lb			

Clarity 4SL

Comments: If thistles are present, apply while they are in the rosette stage of growth. This treatment may severely injure or kill clovers, alfalfa, and other legumes. *Do not spray when circumstances favor vapor and/or particle drift from application site to sensitive crops.*

Chaparral 0.71DF	2.0-3.0 oz			14 days	48 hours
(aminopyralid		0.014-0.020 lb	4	·	
+					
metsulfuron)		0.002-0.003 lb	2		

Comments: Apply CHAPARRAL at 2.0 oz/A to control most broadleaf species common in bermudagrass pastures and hayfields. Add a NIS at 1 qt per 100 gallons of spray solution *or* COC at 1 gallon per 100 gal spray solution *plus* ammonium nitrogen fertilizer at 2 qt/A or spray grade ammonium sulfate at 2 lb/A. Do not plant a broadleaf crop until conducting a field bioassay. CHAPARRAL will kill legume crops such as clovers or alfalfa. Do not exceed 3.3 oz/A per year. *Do not make applications when circumstances favor movement from treatment site to sensitive areas.*

Aminopyralid Hay/Manure Restrictions: Do not use grasses treated with CHAPARRAL in the preceding 18 months for hay intended for export outside of United States. Hay from areas treated with CHAPARRAL in the preceding 18 months CAN NOT be distributed or made available for sale off farm or ranch where harvested. Hay from areas treated with CHAPARRAL in the preceding 18-months CAN NOT be used for silage, baylage, haylage, and green chop. Do not move hay made from grass treated with CHAPARRAL within the preceding 18-months off farm. Do not use hay or straw from areas treated with CHAPARRAL within the preceding 18-months or manure from animals feeding on hay treated with CHAPARRAL in compost. Do not use grasses treated with CHAPARRAL in the preceding 18 months for seed production.

Cimarron Max 3SL				37 days	48 hours
(metsulfuron +	0.25-1.0 oz	0.009-0.037 lb	2		
dicamba	1.0-4.0 pt	0.25-0.5 lb	4		
+ 2,4-D)		0.72-1.44 lb	4		

Comments: CIMARRON MAX is a 2 part (Part A – metsulfuron; Part B – dicamba + 2,4-D) product used for annual and perennial broadleaf weed control in bermudagrass pastures. Desirable broadleaf forage plants, such as clover or alfalfa, may be severely injured or killed. Apply with NIS (1 qt/100 gal) or COC (1 gal/100 gal) plus nitrogen fertilizer at 2 qt/A (UAN) or 2 lb/A (AMS). Do not make applications when circumstances favor movement from treatment site to sensitive areas.

Herbicide	Rate/Acre Broadcast		Mode of Action	Preharvest	Restricted
	Formulation	Active Ingredient	Mode of Action	Interval	Entry Interval
Cimarron Plus 63DF	0.125-1.25 oz			0 days	4 hours
(metsulfuron +		0.004-0.038 lb +	2		
chlorsulfuron)		0.001-0.011 lb	2		

Chisum 63DF

Comments: Apply CIMARRON PLUS to established bermudagrass for the control of 'Pensacola' bahiagrass and certain broadleaf weeds. Add 1.0 pt to 1.0 qt nonionic surfactant per 100 gal. of spray mix. Not effective for the control of 'Common' or 'Argentine' bahiagrass. Desirable broadleaf forage plants, such as clover or alfalfa, may be severely injured or killed.

Crossbow 3SL	1.0-4.0 qt			14 days	**
(2,4-D		0.5-2.0 lb	4		
+ triclopyr)		0.25-1.0 lb	4		

Comments: Apply CROSSBOW to control broadleaf weeds and woody plants. Desirable forage broadleaf plants such as clover or alfalfa may be killed if sprayed. For range and pasture sites, do not apply more than 1 gallon CROSSBOW per acre per season. Do not make more than 1 application per year in rangeland and pasture areas. *Do not make applications when circumstances favor movement from treatment site to sensitive areas.* **Do not enter or allow others to enter treated area until sprays have dried completely.

Facet 1.5SL	22-64 fl oz			7 days (hay)	12 hours
(quinclorac)		0.26-0.75 lb ae	4,26	0 days (grazing)	

Comments: Apply FACET to established grass pastures for control of small actively growing large crabgrass, broadleaf signalgrass, barnyardgrass, annual morningglory, eclipta, and hemp sesbania. Activity on perennial grasses (i.e., vaseygrass and knotroot foxtail) in enhanced at rate above 32 fl oz/A. Add 2 pts of crop oil concentrate (COC) or 1 to 2 pts of methylated seed oil (MSO) per acre for enhanced herbicide activity on weeds. A nitrogen fertilizer source (ammonium sulfate or urea ammonium sulfate can also improve weed control. If the tank mix partner with FACET restricts the use of oil additives, a non-ionic (NIS) surfactant may be substituted at 1 qt per 100 gal of spray solution plus a nitrogen fertilizer source (AMS or UAN) at 8.5 lb per 100 gal of spray solution. The use of NIS may result in reduce weed control. Do not apply in areas where surface water is present or to irrigation ditches or areas that act as a channel for water entering a crop field.

Freelexx 3.8SL	2.0-4.0 pt			7 days
(2,4-D choline)		0.95-1.9 lb ae	4	

Comments: Apply FREELEXX to established grass pastures for control of annual and perennial herbaceous broadleaf and woody brush/trees. For susceptible annual and biennial broadleaf weeds, do not apply more than 2 pints per acre of FREELEXX per acre per application. For more difficult to control biennials, perennials, and woody species, do not apply more than 4 pints per acre of FREELEXX per application. Do not use on newly seeded areas until grass is well established. Do not use from early boot to milk stage where grass seed productin is desired. For grazed areas, the maximum use rate if 4.21 pt of FREELEXX (2 lb ae) per acre per application. Do not apply more than two applications per season or more than 8.42 pt of FREELEXX (4 lb ae) per area per season. For spot treatments, mix 1.28 fl oz of FREELEXX per gallon of spray solution. The addition of a non-ionic surfactant is recommended for improved coverage when applying spot treatments.

Herbicide	Rate/Acre Broadcast		Mode of Action	Preharvest	Restricted
nerbicide	Formulation	Active Ingredient	Mode of Action	Interval	Entry Interval
Garlon 3A	2.0-5.0 pt			14 days	48 hours
(triclopyr)		0.75-1.88 lb ae	4		

Comments: Apply GARLON 3A to established grass pastures for control of annual and perennial broadleaf weeds and woody brush/trees. Desirable forage broadleaf plants, such as clover or alfalfa, may be killed if sprayed. Applications at air temperatures >85°F may cause moderate to severe bermudagrass injury for two to three weeks. Do not apply more than 2.0 lb ae/A of GARLON 3A per growing season. *Do not make applications when circumstances favor movement from treatment site to sensitive areas.*

Graslan 3.81SL	0.67-2.67 pt			21 days	48 hours
(2,4-D choline		0.38-1.0 lb	4		
+ picloram)		0.07-0.27 lb	4		

Comments: GRASLAN is a RESTRICTED USE PESTICIDE. Apply GRASLAN at 2.67 pt/A or less to control broadleaf weeds permanent grass pastures that will be over-seeded with grasses (annual ryegrass, wheat, rye, oats, or tall fescue). Use higher rate for larger weeds and heavier infestations. Site should be left undisturbed for 21 days after application. Apply GRASLAN at 5.0 pt/A for control of prickly pear cactus, horsenettle, and other woody plants. For permanent pastures that have been over-seeded with ryegrass or small grains, do not apply GRASLAN in excess of 1.0 pt/A and delay application until seedling grasses are well established and at the tiller stage or later. Not recommended for use in rotational systems that utilize broadleaf crops or in temporary summer or winter grazing grass systems unless temporary grass is seeded into a permanent pasture. Do not apply more than 5 qt/A per year. Do not make more than 2 applications per year. Do not apply within 30 days of the previous application. Do not use manure from animals that have grazed treated areas for growing broadleaf crops, ornamentals, orchards, or other susceptible crops. Do not use hay or other plant materials from treated areas or manure from animals being fed treated forage or hay for composting or mulching desirable, susceptible broadleaf crops. *GRASLAN should not be used in areas of the state where cotton, tobacco, or other sensitive broadleaf crops are grown. Do not make applications when circumstances favor movement from treatment site to sensitive areas.*

Glyphosate* acid equivalent (ae)				21 days	4 hours
4.5 lb ae/gal.	10 oz	0.35 lb ae	9		

Comments: Apply GLYPHOSATE after the first bermudagrass cutting when bermudagrass has not yet initiated regrowth. Controls crabgrass, field sandbur, seedling johnsongrass and most annual grasses. Applications made after regrowth has begun will injure bermudagrass. Only one application of GLYPHOSATE is permitted per year. If a spring application prior to growth initiation and application following the first cutting may not be made in the same year.

Herbicide	Rate/Acre Broadcast		Mode of Action	Preharvest	Restricted
	Formulation	Active Ingredient	Mode of Action	Interval	Entry Interval
GrazonNext HL 3.74SL	1.2-2.1 pt			7 days	48 hours
(aminopyralid +		0.06-0.11 lb	4		
2,4-D)		0.50-0.87 lb	4		

Comments: Controls annual and perennial broadleaf weeds as listed for MILESTONE. Add a nonionic surfactant at 0.25% v/v. Do not plant a broadleaf crop until conducting a field bioassay. GRAZONNEXT HL will kill legume crops such as clovers or alfalfa. Do not apply more than 2.1 pt/A per season. Do not make more than 2 applications per year. Do not apply within 30 days of previous application. *Do not make applications when circumstances favor movement from treatment site to sensitive areas.*

Aminopyralid Hay/Manure Restrictions: Do not use grasses treated with GRAZONNEXT HL in the preceding 18-months for hay intended for export outside the United States. Hay from areas treated with GRAZONNEXT HL in the preceding 18 months cannot be distributed or made available for sale off the farm or ranch where harvested. Do not move hay made from grass treated with GRAZONNEXT HL within the preceding 18 months off farm. Do not use hay or straw from areas treated with GRAZONNEXT HL or manue from animals feeding on hay treated with GRAZONNEXT HL in compost. Do not use the grasses treated with GRAZONNEXT HL in the preceding 18 months for seed production.

Impose 2SL	4-12 oz			0 days	12 hours
(imazapic)		0.063-0.188 lb	2		

Comments: Apply 4-6 oz/A for summer annual broadleaf and grass weeds and 6-12 oz/A for perennial grass weeds. Bermudagrass growth may be suppressed for 30-45 days after application. Do not apply to drought stressed bermudagrass. Add a NIS (1 qt/100 gal) or MSO at 1.5-2.0 pt/A to the spray mix. Do not apply during transition from dormancy to full green-up. Do not use on newly sprigged or seeded bermudagrass. Apply IMPOSE or PANORAMIC in 10-20 gal/A nitrogen fertilizer (28-32% N) as a spray carrier will shorten the recovery time.

Metsulfuron 60DF	0.1-0.4 oz			0 days	4 hours
(metsufluron)		0.004-0.015 lb	2		

Accurate 60DF

Comments: Apply 0.1-0.4 oz/A for control of summer annual and perennial broadleaf weeds. Add a nonionic surfactant at 1 qt per 100 gal of spray solution. METSULFURON may be tank mixed with 2,4-D (ester formulations preferred), BANVEL, GRAZON P+D, REMEDY, TORDON 22K, or WEEDMASTER.

Milestone 2S	3.0-7.0 oz			14 days	48 hours
(aminopyralid)		0.047-0.109 lb	4		

Comments: Controls annual and perennial broadleaf weeds, including invasive and noxious weeds. Add a nonionic surfactant at 1 qt/100 gal. Do not plant a broadleaf crop until conducting a field bioassay. Do not apply more than 7 fl oz/acre of MILESTONE per year. MILESTONE will kill legume crops such as clovers or alfalfa. Do not use MILESTONE on grasses grown for seed production. Hay from grass treated with MILESTONE within the preceding 18 months can only be used on the farm or ranch where the product is applied*. *Do not make applications when circumstances favor movement from treatment site to sensitive areas.*

Aminopyralid Hay/Manure Restrictions: Do not use grasses treated with AMINOPYRALID in the preceding 18 months for hay intended for export outside the United States. Hay from areas treated with AMINOPYRALID in the preceding 18 months can not be distributed or made available for sale off the farm or ranch where harvested. Hay from areas treated with AMINOPYRALID can not be used for silage, baylage, or green chop. Do not move hay from grass treated with AMINOPYRALID within the preceding 18 months. Do not use hay or straw from areas treated with AMINOPYRALID within the preceding 18 months or manure from animals feeding on hay treated with AMINOPYRALID in compost. Do not use grasses treated with AMINOPYRALID in the preceding 18 months for seed production.

Herbicide	Rate/Ac	cre Broadcast	Mode of Action	Preharvest	Restricted
Herbiciae	Formulation	Active Ingredient	Mode of Action	Interval	Entry Interval
Outrider 75DF	1.33-2.0 oz			14 days	12 hours
(sulfosulfuron)		0.047-0.094 lb	2		

Comments: Apply OUTRIDER at 1.33 oz/A from early spring through fall to control johnsongrass (minimum of 18-24 inches tall), yellow and purple nutsedge, and other weeds in bahiagrass and bermudagrass hayfields and pastures. A follow-up application can be made 40 days after last application. For control of large weeds or when weed growth is heavy or dense, a single application of 2.0 oz/A is permitted. For best results, do not graze or mow pasture/hayfield 2 weeks before or 2 weeks after application. Addition of non-ionic surfactant at 1 qt/100 gal is required. No crop, except wheat, may be planted into a treated pasture within 12 months of application.

Pastora 71.2DF	1.0-1.5 oz			0 days	4 hours
(nicosulfuron		0.035-0.053 lb	2		
metsulfuron)		0.009-0.014 lb	2		

Comments: Apply PASTORA to *bermudagrass hayfields and pastures* anytime during the growing season for control of sandburs, crabgrass, blackberry, vaseygrass, and Pensacola bahiagrass. Allow at least 16 days between applications of PASTORA. For control of vaseygrass, apply PASTORA at 1.0-1.5 oz/A 7 to 14 days after cutting bermudagrass for hay when vaseygrass has regrown 2-4 inches above the bermudagrass. A repeat application may be necessary for adequate level of control. Do not apply more than 2.5 oz/A of PASTORA per year. Add non-ionic surfactant at 1 qt/100 gal of spray solution plus nitrogen fertilizer at 2 qt/A or a spray grade AMS at 4 lb/A. There is no grazing or haying restrictions after using PASTORA.

Pastora 71.2DF	1.0-1.5 oz			0 days	4 hours
(nicosulfuron +		0.035-0.053 lb +	2		
metsulfuron)		0.009-0.014 lb	2		
+ Glyphosate* acid equivalent (ae)	4.0-6.0 fl oz	0.14-0.21 lb ae	9		

4.5 lb ae/gal.

Comments: For improved control of crabgrass, sandburs, foxtails, rescuegrass, little barley, and ryegrass, tank mix PASTORA with GLYPHOSATE and apply to *bermudagrass hayfields and pastures*. A repeat application may be necessary for adequate level of control. Allow at least 14 days between applications of PASTORA plus GLYPHOSATE. Do not apply more than 2.5 oz/A of PASTORA per year. Add non-ionic surfactant at 1 qt/100 gal of spray solution. Applications of PASTORA plus GLYPHOSATE may result in temporary stunting or yellowing of bermudagrass.

PastureGard HL 4SL	1.5-8.0 pt			14 days	12 hours
(triclopyr		0.3-1.5 lb	4		
+ fluroxypyr)		0.1-0.5 lb	4		

Comments: Controls a wide range of herbaceous and woody broadleaf plants. Use 1.5 to 3.0 pts./acre for herbaceous broadleaf weeds. Use 2.0 to 8.0 pts./acre for woody brush and trees. Do not graze lactating dairy animals on treated areas during the same growing season following application. Withdraw meat animals from treated forage at least 3 days before slaughter. Do not make applications when circumstances favor movement from treatment site to sensitive areas.

Herbicide	Rate/Ac	re Broadcast	Mode of Action	Preharvest	Restricted
Her biciue	Formulation Active Ingredient Mo	Mode of Action	Interval	Entry Interval	
Prowl H20 3.8CS (pendimethalin)	1.1-4.2 qt	1.0-4.0 lb	3	0 days	24 hours

Cool-Season Forage Grasses Comments: Apply PROWL H₂O before target weed germination during the fall after the last cutting, in winter, in spring, or in-season between cuttings. PROWL H₂O will not control emerged weeds. Do not apply PROWL H₂O to mixed stands of cool-season forage grasses with other forage legumes besides alfalfa. Provides residual control of crabgrass, sandburs, and pigweed. Do not apply more than 4.2 qt/A of PROWL H₂O in any one cropping season. Do not apply Prowl H₂O to areas where standing water is present in the field. There is no prehavest interval following a PROWL H₂O application and livestock grazing or forage harvest.

Warm-Season Forage Grasses Comments: Apply PROWL H_2O before target weed germination during the fall after the last cutting, during dormancy period or in early spring before greenup, or in-season between cuttings. PROWL H_2O will not control emerged weeds. Do not apply PROWL H_2O to bermudagrass and bahiagrass after greenup in the spring before the first cutting. Provides residual control of crabgrass, sandburs, and pigweed. For residual control of sandburs through the growing season, consider applying PROWL H_2O in a split application with the first half (1-2 qt) at the end of the dormant season and the remainder (1-2 qt) in mid-summer following a cutting. Do not apply more than 4.2 qt/A of PROWL H_2O in any one cropping season. Do not apply Prowl H_2O to areas where standing water is present in the field. There is no prehavest interval following a PROWL H_2O application and livestock grazing or forage harvest.

Redeem R&P 3S	1.5-4.0 pt			14 days	48 hours
(triclopyr		0.38-1.12 lb	4		
clopyralid)		0.14-0.38 lb	4		

Comments: Apply for control of broadleaf weeds. Use 2.5 to 4.0 pts./acre to control dogfennel, spiny amaranth, and horsenettle. Desirable forage broadleaf plants such as clover or alfalfa may be killed if sprayed. Do not apply to newly-seeded or sprigged grasses until they are well established. Do not transfer livestock from treated grazing areas onto broadleaf crop areas without first allowing 7 days of grazing of untreated grass pasture. Do not use grass from treated areas or manure from animals being fed treated forage for composting or mulching of desirable, susceptible broadleaf plants. *Do not make applications when circumstances favor movement from treatment site to sensitive areas.*

Remedy Ultra 4S	1.0-2.0 pt			14 days	**
(triclopyr)		0.5-1.0 lb	4		

Comments: Apply to established grass pastures for control of broadleaf weeds and woody brush. REMEDY ULTRA may be tank-mixed with 2,4-D for broader spectrum weed control and control of sensitive herbaceous species. Desirable forage broadleaf plants such as clover or alfalfa may be killed if sprayed. Applications at air temperatures >85°F may cause moderate to severe bermudagrass injury for two to three weeks. Do not apply more than 0.5 gal/A of REMEDY ULTRA per growing season. Do not make applications when circumstances favor movement from treatment site to sensitive areas. **Do not enter or allow others to enter treated area until sprays have dried completely.

Sandea 75DF	0.67-1.33 oz	0.031-0.62 lb	2	37 days	12 hours
(halosulfuron-methyl)					

Comments: Apply SANDEA to actively growing broadleaf weeds 1-3 inches tall. For perennial nutsedge (yellow and purple), apply SANDEA at the 3 to 5 leaf growth stage. Temporary crop stature reduction may occur after application of SANDEA if millet is under stress. Apply SANDEA in a minimum of 10 gal of water per acre. Add a non-ionic surfactant (NIS) at 1-2 qt per 100 gal of spray solution. Avoid applications when weeds are under drought or heat stress. Do not make more than 2 applications or 1.33 oz/A of SANDEA in a 12-month period. Do not harvest green or dry forage within 37-days application. Animals are permitted to graze fields immediately following applications of SANDEA. **Rainfast interval 4 hours.**

Herbicide	Rate/Ac	re Broadcast	Mode of Action Preharvest		Restricted
nerbicide	Formulation	Active Ingredient	Mode of Action	Interval	Entry Interval
Stinger 3S	0.5-1.33 pt			0 days	12 hours
(clopyralid)		0.19-0.50 lb	4		

Comments: STINGER controls numerous annual, biennial, and perennial broadleaves. Consult label for specific weed spectrum. Legumes including alfalfa and clovers will be severely injured or killed by STINGER. Do not apply to newly seeded pasture grasses until they are well established as evidenced by tillering and establishment of secondary root system. Do not use hay or straw cut from treated areas for composting or mulching on broadleaf crops. Do not apply more than 1.33 pt/A per growing season. *Do not make applications when circumstances favor movement from treatment site.*

Surmount 2.15SL	1.5-6.0 pt			**	12 hours
(picloram		0.22-0.9 lb	4		
+ fluroxypyr)		0.18-0.72 lb	4		

Comments: SURMOUNT is a RESTRICTED USE PESTICIDE. *Do not use SURMOUNT in areas of the state where cotton, tobacco, or other sensitive broadleaf crops are grown.* Controls a wide range of herbaceous and woody broadleaf plants. Use 1.5 to 2.0 pt/A for herbaceous broadleaf weeds. Use 3.0 to 6.0 pt/A for woody brush and trees. Do not apply more than 3 qt/A per season of SURMOUNT. Do not transfer livestock from treated grazing areas onto broadleaf crop areas without first allowing 7 days of grazing of untreated grass pasture. Do not move treated soil or use treated soil for growing other plants until soil residues of picloram are no longer detectable by chemical assay. Do not use grass from treated areas or manure from animals being fed treated forage for composting or mulching of desirable, susceptible broadleaf plants. *Do not make applications when circumstances favor movement from treatment site.* **14 days for lactating dairy animals; 0 days for all other animal types.

Telar XP 75DF	0.25-1.0 oz			0 days	4 hours
(chlorsulfuron)		0.012-0.047 lb	2		

Comments: TELAR XP is effective on dewberry, blackberry, pigweeds, and radish. Do not apply more than 0.5 oz/A on Tall Fescue, Bluestems, or Switchgrass. Fescues may exhibit temporary stunting or yellowing after TELAR application. Do not apply TELAR over ryegrass (annual or Italian). Do not apply more than 1.3 oz/acre/year of TELAR XP. No grazing or having restrictions following TELAR XP application.

Velpar 2SL (hexazinone)	2.75-4.5 pt	0.68-1.13 lb	5	60 days	48 hours
Velpar 75DF	0.9-1.5 lb				

Comments: Controls smutgrass in established bermudagrass and bahiagrass pastures and hayfields. Use low rate on coarse sandy soils, and high rate on fine-textured soils. VELPAR will moderately to severely injure bermudagrass and may eliminate the first cutting of hay. Bahiagrass and bermudagrass will recover from temporary burn and yellowing within two to four weeks of application. Use only on bermudagrass and bahiagrass that have been established one year or more. Do not apply VELPAR near oak trees.

Weedmaster 3.87SL	1.0-4.0 pt			37 days	48 hours
(2,4-D	•	0.72-1.44 lb	4	•	
+					
dicamba)		0.25-0.5 lb	4		

Comments: For control of a broad spectrum of weeds, apply in late spring or early summer to annual or perennial broadleaf weeds before flowering. If thistles are present, apply while they are in the rosette stage of growth. For horsenettle, use 4.0 pt/A rate. WEEDMASTER may severely injure or kill clovers or alfalfa. *Do not make applications when circumstances favor movement from treatment site.*

Herbicide	Rate/Acre Broadcast		- Mode of Action	Preharvest	Restricted
	Formulation	Active Ingredient	Mode of Action	Interval	Entry Interval
Yukon 67.5WDG	4.0-8.0 oz			37 days	24 hours
(halosulfuron-methyl		0.031-0.077 lb	2		
+		+			
dicamba)		0.14-0.28 lb	4		

Comments: Apply YUKON to actively growing broadleaf weeds 1-3 inches tall. For perennial nutsedge (yellow and purple), apply YUKON at the 3 to 5 leaf growth stage. Use higher rate for larger weeds and/or higher field infestations. Apply YUKON in a minimum of 10 gal of water per acre. Add a non-ionic surfactant (NIS) at 1-2 qt per 100 gal of spray solution. Crop oil concentrate at 1 gal per 100 gal of spray solution may be substituted for NIS. Nitrogen fertilizer (AMS or UAN) at 2-4 lb per acre may improve YUKON efficacy on difficult to control weeds. Do not apply YUKON using nitrogen fertilizer as the total carrier or severe crop injury may occur. To maximize control of perennial nutsedge (purple and yellow), two applications may be required to areas in the treated field where nutsedge has emerged or regrown since the last application. Avoid applications when weeds are under drought or heat stress. Do not make more than 2 applications per 12-month period. Do not harvest green or dry forage within 37 days of application. Dairy animals are permitted to graze fields immediately following applications of YUKON. *Do not make applications when circumstances favor movement from treatment site to sensitive areas.*

2,4-D 3.8EC	2.0-4.0 pt	1.0-2.0 lb ae	4	7 days	48 hours
amina or low volatile ester					

Weedar 64 3.8S

Comments: Apply 2,4-D to emerged broadleaf weeds 3-4 inches tall. Apply 1 lb ae/A for susceptible annual and biennial broadleaves and 2 lb ae/A for difficult-to-control broadleaf biennials and perennials. Apply low volatile esters from October through March. Use only non-volatile AMINE or ACID formulations from late March through September. Do not apply more than 2.0 qt per acre per season. Do not make more than 2 applications per year. Minimum interval between sequential applications is 30 days. If thistles are present, apply while they are in the rosette stage of growth. Do not make applications when circumstances favor movement from treatment site to sensitive areas.

Spot Treatments for Weed Management in Grass Forages

Herbicide	Rate/Ac	cre Broadcast	Mode of Action Preharvest R		Restricted
nerbicide	Formulation	Active Ingredient	Mode of Action	Interval	Entry Interval
Arsenal 2SL (imazapyr)	2.0-48.0 fl oz	0.03-0.75 lb	2	7 days	48 hours

Comments: Apply ARSENAL for control of undesirable broadleaves and grasses in permanent grass pastures using approved ground application methods (see label). Spot applications to grass pastures using ARSENAL cannot exceed 10% of the area to be grazed or cut for hay. Do not apply more than 48 fl oz of ARSENAL per acre per year.

Spike 20P	10-20 lb			1 year (hay)	
(tebuthiuron)	(3/8-3/4 oz per 100 ft ²)	2-4 lb	7		

Comments: Apply SPIKE for control of woody vegetation such as trees, shrubs, and vines in permanent grass pastures. Recommended time for a SPIKE application is during the dormant season prior to woody vegetation growth which minimizes the injury on desirable forage grasses. Spot applications to grass pastures using SPIKE cannot exceed 10% of the area to be grazed or cut for hay.

Postemergence Herbicides for Weed Management in Temporary Grass Forages

Herbicide	Rate/A	cre Broadcast	Mode of Action Preharvest		Restricted
Her bicide	Formulation	Active Ingredient	Mode of Action	Interval	Entry Interval
Atrazine 4L	1.0-2.0 qt			45 days	12 hours
(atrazine)		1.0-2.0 lb	5		

Comments: *Labeled for forage sorghum/sudangrass hybrids.* Apply ATRAZINE before weeds exceed 1.5 inches in height and before forage sorghum is taller than 12 inches. Add COC at 1 gallon per acre to the spray mixture. Do not apply this mixture to forage sorghum grown on sands or loamy sands or injury may occur.

Banvel 4S	1.0 pt			30 days	24 hours
(dicamba)		0.5 lb	4		

Clarity 4L

Comments: Labeled for forage sorghum. Treat broadleaves when small and actively growing (less than 4 inches in height). Do not apply more than 1.0 pt/A of BANVEL to reduce risk of crop injury. Do not make applications when circumstances favor movement from treatment site.

Basagran 4S	1.0-2.0 pt			12 days	48 hours
(bentazon)		1.0-2.0 lb	6		

Comments: *Labeled for forage sorghum.* Treat broadleaves when small and actively growing. Adjust rate according to weed size indicated on the product label. Do not apply more than 2 pt/A per season in forage sorghum. Do not apply to forage sorghum that is heading or blooming. Tank mix partners include ATRAZINE, CLARITY, or MARKSMAN.

Huskie 2.06EC	13-16 fl oz			7 days	24 hours
(pyrasulfotole		0.031-0.039 lb	27		
+		+			
bromoxynil)		0.18-0.22 lb	6		

Comments: HUSKIE is a RESTRICTED USE PESTICIDE. Labeled for forage sorghum. Apply to forage sorghum from 3-leaf growth stage up to 12 inches in height. Treat broadleaves when small and actively growing. Do not apply more than 16 fl oz/A per application. Do not apply more than 2 applications of HUSKIE with a season maximum of 32 fl oz/A. Wait a minimum of 11 days between HUSKIE applications. Do not use air induction or flood jet nozzles to apply HUSKIE. Unacceptable crop response may occur if HUSKIE is applied to acreage previously treated with any product containing mesotrione (i.e., LUMAX, LEXAR, CALLISTO). Do not apply HUSKIE in a tank mixture with LORSBAN.

Sandea 75DF	0.5-0.67 oz	0.023-0.031 lb	2	37 days	12 hours
(halosulfuron-methyl)					

Comments: Labeled for proso millet. Apply SANDEA from the 2-leaf to layby stage (before grain head emergence) of proso millet to actively growing broadleaf weeds 1-3 inches tall. For perennial nutsedge (yellow and purple), apply SANDEA at the 3 to 5 leaf growth stage. Temporary crop stature reduction may occur after application of SANDEA if millet is under stress. Apply SANDEA in a minimum of 10 gal of water per acre. Add a non-ionic surfactant (NIS) at 1-2 qt per 100 gal of spray solution. Avoid applications when weeds are under drought or heat stress. Do not make more than 1 application of 0.67 oz/A in a 12-month period. Do not harvest green or dry forage within 37 days of application. Animals are permitted to graze fields immediately following applications of SANDEA. **Rainfast interval 4 hours.**

Starane Ultra	0.3-0.4 pt		4	7 days	24 hours
(fluoxypyr)		0.105-0.14 lb			

Comments: *Labeled for forage sorghum/sudangrass hybrids.* Treat broadleaves when small and actively growing. Adjust rate according to weed size indicated on the product label. Wait a minimum of 14 days between applications (2 permitted per season). Do not apply more than 0.7 pt/A per season in forage sorghum.

Herbicide	Rate/Acre Broadcast		Mode of Action	Preharvest	Restricted
	Formulation	Active Ingredient	Mode of Action	Interval	Entry Interval
Yukon 67.5WSG	3.0-4.0 oz			37 days	24 hours
(halosulfuron-methyl		0.029-0.031 lb	2		
+		+			
dicamba)		0.10-0.14 lb	4		

Comments: Labeled for proso millet. Apply YUKON from the 3- to 5-leaf growth stage of proso millet to actively growing broadleaf weeds 1-3 inches tall. For perennial nutsedge (yellow and purple), apply YUKON at the 3 to 5 leaf growth stage. Temporary crop stature reduction may occur after application of YUKON if millet is under stress. Apply YUKON in a minimum of 10 gal of water per acre. Add a non-ionic surfactant (NIS) at 1-2 qt per 100 gal of spray solution. Crop oil concentrate at 1 gal per 100 gal of spray solution may be substitutied for NIS. Nitrogen fertilizer (AMS or UAN) at 2-4 lb per acre may improve YUKON efficacy on difficult to control weeds. Do not apply YUKON using nitrogen fertilizer as the total carrier or severe crop injury may occur. Avoid applications when weeds are under drought or heat stress. Do not make more than 1 application per 12-month period. Do not harvest green or dry forage within 37 days of application. Animals are permitted to graze fields immediately following applications of YUKON. Do not make applications when circumstances favor movement from treatment site to sensitive areas.

Weedmaster 3.87SL	1.0 pt			37 days	48 hours
(2,4-D		0.72 lb	4		
+ dicamba)		0.25 lb	4		

Comments: Labeled for forage sorghum. Apply WEEDMASTER to forage sorghum in the 3 to 5 leaf stage of growth (4 to 8 inches tall). For best results, apply when weeds are less than 3 inches tall. Applications during period of rapid growth may result in temporary leaning of plants or rolling of leaves. These effects are usually outgrown in 10 to 14 days. Do not use oils or other surfactants with postemergence applications of WEEDMASTER. Do not make more than 1 postemergence application per crop cycle. Tank mix partners include ATRAZINE, BASAGRAN, and BUCTRIL. Do not make applications when circumstances favor movement from treatment site to sensitive areas.

2,4-D 3.8EC	0.5-2.0 pt	0.5-1.0 lb ae	4	**	48 hours
amina or low volatile ector					

Comments: *Labeled for millet and forage sorghum.* Apply 2,4-D to emerged broadleaf weeds 3-4 inches tall. Apply low volatile esters from October through March. Use only non-volatile AMINE formulations from late March through September. *Do not make applications when circumstances favor movement from treatment site to sensitive areas.*

Forage sorghum: Apply 0.5 to 0.75 lb ae/A postemergence when crop is 6 to 15 inches tall. If forage sorghum is more than 8 inches tall (top of canopy), use drop nozzles to keep spray off foliage. Do not use with oil or other adjuvants. Do not treat during boot, flowering, or dough stage. Do not permit meat or dairy animals to consume treated crop as fodder or forage for 30 days following application. Do not make more than 1 application per crop cycle. **Preharvest interval for forage sorghum is 30 days

Millet: Apply 0.5 to 1.0 lb ae/A after crop is fully tillered, but before boot stage of growth (usually 4 to 8 inches tall). Do not apply before tillering or from early boot through milk stage of growth. Do not make more than 1 application per crop cycle. Do not apply more than 1.0 lb ae/A (2 pt/A) per application. For preharvest applications, do not apply more than 0.5 lb ae/A (1 pt/A). **Preharvest interval for millet is 14 days.

Interval After Herbicide Application Before Grazing, Having, or Removal for Slaughter

			Time Interval (d	, or Removal for Sid lays)¹	
		Grazing		Removal before	
Herbicide	Lactating Dairy	Beef	Other Animals ²	Slaughter ³	Hay Cutting
Aim	0	0	0	0	0
Arsenal	0	0	0		7
Banvel/Clarity					
up to 1 pt/A	7	0	0	30	37
up to 2 pt/A	21	0	0	30	51
up to 4 pt/A	40	0	0	30	70
Chaparral	0	0	0	3	14
Cimarron Max	7	0	0	30	37
Cimarron Plus/Chisum	0	0	0	0	0
Crossbow	Next Growing Season	0	0	3	14
Direx	70	70	70		70
Diuron	70	70	70		70
Facet	0	0	0		7
Freelexx					7
Garlon 3A	Next Growing Season	0	0	3	143
GrazonNext HL	0	0	0	3	14
Gramoxone SL					40
Glyphosate					0
Graslan	7	0	0	3	30
Huskie	7	7	7		7
Impose					
Metsulfuron/Accurate	0	0	0	0	0
Milestone ⁴	0	0	0	3	14
Outrider	0	0	0		14
Panoramic					
Pastora	0	0	0	0	0
PastureGard HL	Next Growing Season	0	0	3	14
Prowl H20	0	0	0	0	0
Redeem R&P ⁵	Next Growing Season	0	0	3	146
Remedy Ultra	Next Growing Season	0	0	3	14
Sandea	0	0	0	0	37
Spike	0	0	0		365
Stinger ⁵	0	0	0		0
Starane Ultra	0	0	0	2	7
Surmount ⁷	14	0	0	3	08
Velpar	60	60	60		60
Weedmaster	7	0	0	30	37
Yukon	0	0	0	0	37
2,4-D (various)	7	0	0	3	7

¹⁻⁻⁻ no information provided by the label.

²Other animals include goats, horses, and sheep.

³For the removal period indicated animals for slaughter should be withdrawn from treated areas or consumption of hay harvested from treated areas.

⁴Do not use or transfer treated plant residues, including hay or straw from treated areas, or manure from animals that have grazed forage or eaten hay harvested from treated areas within the previous 3 days, in compost or mulch that will be spread to areas where broadleaf crops may be grown. Manure from animals that have grazed forage or eaten hay harvested from treated areas within the past 3 days may only be used pasture grasses, grass grown for seed, and wheat.

⁵Do not transfer livestock from treated grazing areas (or feeding of treated hay) to sensitive broadleaf crop areas without first allowing 7 days of grazing in an untreated area (or feeding of untreated hay), manure and urine may contain enough clopyralid to cause injury to sensitive broadleaf crops

⁶Do not harvest hay from the treated area until the next growing season for consumption by lactating dairy cattle.

⁷Do not transfer livestock from treated grazing areas (or feeding of treated hay) to sensitive broadleaf crop areas without first allowing 7 days of grazing in an untreated area (or feeding of untreated hay), manure and urine may contain enough picloram to cause injury to sensitive broadleaf crops

⁸Do not harvest hay from treated area for consumption by lactating dairy animals within 14 days after application.

Plant-back Restrictions Following Herbicide Application in Forage Grasses

	Time Interval (months)								
Herbicide	Clovers1	Wheat	Oats	Tall Fescue	Annual Ryegrass				
Aim	0	0	0	0	0				
Arsenal	12 + Soil Assay ¹⁰	12 + Soil	12 + Soil	12 + Soil	12 + Soil Assay ¹⁰				
		Assay ¹⁰	Assay ¹⁰	Assay ¹⁰					
Banvel/Clarity	12	4	4	4	4				
Chaparral	Soil Assay9	0	12	0	4				
Cimarron Max	4	1	10	4	4				
Cimarron Plus/Chisum	4	1	10	4	4				
Crossbow	Soil Assay ⁷	3 weeks	3 weeks	3 weeks	3 weeks				
Facet	10	0	10	10	10				
Freelexx			None indicated on la	bel	1				
Garlon 3A	Soil Assay ⁷	3 weeks	3 weeks	3 weeks	3 weeks				
Glyphosate			None indicated on la		<u>u</u>				
GrazonNext HL	Soil Assay ²	4	4	4	4				
Graslan	Soil Assay ⁵	24	24	Soil Assay ⁵	Soil Assay ⁵				
Huskie	Soil Assay ⁹	1	1	1	1				
Impose	0011110000	_	_	_	_				
<4 oz/A	26	12	18	26	26				
5-8 oz/A	30	12	22	30	30				
9-12 oz/A	36	12	24	36	36				
Metsulfuron/Accurate	Soil Assay9	1	10	18	6				
Milestone ⁴	Soil Assay ²	Fall ³	Fall ³	Fall ³	Fall ³				
Outrider	12	0	12	12	12				
Panoramic									
<4 oz/A	26	12	18	26	26				
5-8 oz/A	30	12	22	30	30				
9-12 oz/A	36	12	24	36	36				
Pastora	12	4	10	4	4				
PastureGard HL	1	4	4	3 weeks	3 weeks				
Prowl H2O	12	4	12	10	10				
Redeem R&P	Soil Assay ⁶	0	0	Soil Assay ⁶	Soil Assay ⁶				
Remedy Ultra	Soil Assay ⁷	3 weeks	3 weeks	3 weeks	3 weeks				
Sandea	9	2	2	2	2				
Spike	24	24	24	24	12				
Stinger	Soil Assay ⁶	0	0	0	0				
Surmount	128	0	0	0	0				
Velpar			None indicated on la	bel	•				
Weedmaster	4	4	4	4	4				
Yukon	9	2	2	2	2				
2,4-D (various)	12	4	4	4	4				

¹Clover species include red, white, and sweet.

²Do not plant forage legumes until a soil assay has been conducted to determine if aminopyralid residues remaining in the soil will adversely affect establishment.

³If GRAZONNEXT HL or MILESTONE is applied in the spring or early summer, grasses may be planted the following fall when conditions are favorable for grass establishment.

⁴Wait 60 days or 2 months with temperatures above 40 F during that period.

⁵Do not plant any crop except small grains until a soil assay has been conducted to determine if picloram residues remaining in the soil will adversely affect rotational crop establishment.

⁶Do not plant a rotational crop until a soil assay has been conducted and shows that no clopyralid residues remain in the soil.

⁷Do not plant forage legumes until a soil assay has been conducted to determine if triclopyr residues remaining in the soil will adversely affect legume establishment.

⁸After 12 months, a soil assay should be conducted before seeding forage legumes to verify no picloram residues remain in the soil.

⁹Do not plant forage legumes until a soil assay has been conducted to determine if herbicide residues remaining in the soil will adversely affect legume establishment.

 $^{^{10}}$ Following 12 months after ARSENAL application and before planting any crop, a successful field bioassay must be completed. See label for more information.

Weed Response¹ to Herbicides for Weed Management in Grass Forages

weed Response to Herbici	rides for Weed Management in Grass Forages														
		PRE		Г	1	Г	Г	Г	POST	Г	Г	Г	Г	Г	1
	Lifecycle ²	Prowl H20	Banvel/Clarity	Chaparral	Cimarron MAX	Cimarron Plus	Crossbow	Facet	Glyphosate	Gramoxone SL	GrazonNext HL	Grasalan	Impose	Metsulfuron	Milestone
alligatorweed	P	P	P				E	G	G	P					
amaranth, spiny	Α	FG	GE	Е	Е	Е	Е	P	Е	F	Е	GE	G	Е	G
apple, tropical soda	P	P	FG	Е	P	P	F	P	P	P	Е	GE	P	P	Е
bahiagrass	P	Р	P	G	FG	G	Р	Р	FG	Р	Р	Р	PF	G	Р
barley, little	A	P	P	P	P	P	P		GE	FG	P	P		P	P
bedstraw, smooth	Α	F	P	G	P	P	G	G	G	F	Е	Е	G	P	Е
blackberry/dewberry	P	P	FG	GE	F	GE	G	P	P	PF	P	F	Р	GE	G
broomsedge	P	P	P	P	P	P	P		FG	P	P	P	P	P	P
boneset, lateflower	P		G				G		G	F		G			
bullrush	P	Р	G				GE	Р	Р	Р	Р				Р
buttercup	A	P	P	GE	Е	Е	Е		FG	G	Е	Е		Е	GE
carrot, wild	В	P		G		G			FG	G	FG	GE	G	G	FG
cheat	A	G	P	P	P	P	P		Е	G	P	P	G	P	Р
chickweed, common	Α	F	E	Е	E	Е	F		G	Е	F	F		Е	F
cocklebur, common	Α	P	E	Е	E	Е	Е	P	Е	G	Е	Е		Е	E
crabgrass	Α	G	P	P	P	P	P	GE	Е	F	P	P	Е	P	P
croton, woolly	Α	P	E	GE	E	G	Е		P	P	Е	Е		G	E
cudweed	Α	P	E	G	G	G	Е		P	P	Е	G			E
dallisgrass	P	P	P	P	P	P	P		GE	Р	P	P	F	Р	Р
dandelion	P	P	E	GE	GE	GE	Е	G	P	P	GE	Е		GE	P
dock, curly	P	P	E	Е	E	Е	G		P	P	Е	Е		Е	E
dodder	A	Р	P				P		Р	G					
dogbane, hemp	P	P	F	P	P	P	FG		P	P	P	F			P
dogfennel	P	P	FG	P	F	F	Е		P	P	G	G		F	PF
eveningprimrose, cutleaf	A	Р	Е	G	G	G	Е		F	PF	Е	Е		G	Е
falsedandelion, Carolina	В	P	E	GE	GE	GE	Е		P	P	GE	Е		GE	P
fingergrass	Α	P	P	P	P	P	P		G	P	P	P		P	P
foxtail, knotroot	P	P	P	P	P	P	P		FG	P	P	P	PF	P	P
foxtail, yellow	Α	F	P	P	P	P	P	GE	G	F	P	P	FG	P	P
garlic, wild	P	P	E	G	GE	G			P	Е	G	F		G	P
geranium, Carolina	A	P		G	G				P	P	Е	Е			Е
goldenrod	P	P	G	P	P	P	G		P	P	G	G		P	G
goosegrass	Α	G	P	P	P	P	P	GE	Е	F	P	P	Е	P	P
greenbriar (smilax)	P	P	F				P		P	P	G			P	
henbit	Α	FG	G	GE	Е	Е	F		F	G	F	PF		Е	FG
honeysuckle	P	P	Е				Е		P	P	F				
horsenettle	Р	P	G	Е	F	PF	PF		Р	Р	Е	GE	Р	PF	Е
horseweed	A	P	E	G	F	F	G		G	P	Е	Е	P	F	Е
Johnsongrass	P	FG	P	P	P	P	P		Е	FG	P	P	G	P	P

¹Key to Response Ratings: E = excellent control, 90% or better; G=good control, 80-90%; F=fair control, 70-80%; P=poor control, less than 70%; --- = Insufficient data.

²Abbreviations: A = Annual; B = Biennial; P = Perennial.

Weed Response¹ to Herbicides for Weed Management in Grass Forages (cont)

weed kesponse to Herbi	liucs	PRE	rccu	Mun	ugei	пспс	III U	I uss	POST	iges (COM	<i>'</i>			
		IKL			l	l			1 031					l	
	Lifecycle ²	Prowl H20	Banvel/Clarity	Chaparral	Cimarron MAX	Cimarron Plus	Crossbow	Facet	Glyphosate	Gramoxone SL	GrazonNext HL	Grasalan	Impose	Metsulfuron	Milestone
kudzu	P	P	G	G	PF	PF	FG	Р	P	P	G	F	P	PF	G
lespedeza, sericea	P	P	P	P	FG	GE	PF	P	P	P		P		GE	
lettuce, prickly	В	P		Е				P	FG		Е	Е	F		Е
mint, perilla	Α	P	GE	GE	G		GE	P		FG	GE	Е			P
mustard, wild	Α	P	G				G		F	G	G	GE		G	G
nutsedge	P	P	P	P	P	P	P	P	FG	PF	P	P	GE	P	P
orange, trifoliate	P			GE				P	F	P					GE
palmetto	P	P	F	P	P	P		P	P	P			P	P	P
panicum, Texas	Α	FG	P	P	P	P	P	GE	GE	G	P	P	PF	P	P
passionflower, maypop	P	P	P	P	P	P	P	Р	P	P	P	F	P	P	P
pear, prickly	P	P	F	P	P	P		P	PF	P	P	P	P	P	P
pepperweed, Virginia	Α	FG	Е							G	G	Е			P
persimmon	P	Р	G		Р	P	G	Р		P	P	F	P		P
pigweeds	Α	FG	Е	Е	Е	Е	Е	P	Е	G	Е	G	G	Е	Е
plantains	P	P	Е	Е	Е	Е	G	P		P	G	FG	G	Е	P
pokeweed, common	P	P	E	P		P	G	Р	PF	P	G	F		F	F
radish, wild	Α	P	Е	GE	GE	GE	Е		FG	P	G		Е	GE	P
ragweed, common	Α	P	Е	Е	G	G	Е		FG	G	Е	Е	F	G	Е
rescuegrass	A		P	P	P	P	P		G	F	P	Р		P	P
rose, Cherokee	P	P		GE				P		P	Е	FG	P		GE
ryegrass, annual	Α	G	P	P	P	P	P		GE	FG	P	P	F	P	P
sandbur	Α	G	Р	Р	Р	Р	P	GE	GE	FG	Р	Р	FG	Р	P
shepherdspurse	Α	F	Е				Е		G	G	Е	Е	Е	G	P
sicklepod	Α	P	Е	G	G	G	Е		G	E	GE	Е	FG	G	P
sida, arrowleaf	A	P	G		G	G	PF		P	P	Е	Е	F	F	P
sida, prickly	Α	P	G		G	G	PF		P	P	E	Е	F	F	P
smartweed	Α	P	G	GE	Е	Е	GE		G	E	E	Е		Е	E
smutgrass	Р	P	P	P	Р	P	Р		G	P	P	Р	P	P	Р
sneezeweed, bitter	P	P	Е	Е	Е	Е	E	P	GE		E	Е			GE
sorrel, red	P	P	G	Е	G	GE	E	P	FG	PF	E			Е	
spurge, nodding	Α	P	P	P	Е	Е	P	P	FG	F	P	Р	P	Е	P
spurry, corn	Α					Е									
swinecress	Α														
thistles	В	Р	G	Е	G	F	Е	Р	G	G	Е	Е		F	Е
torpedograss	P	P	P	P	P	P	P		G	P	P	P	F	P	P
trumpetcreeper	P	P	F	P	P	P	P	P	P	P	P	F	P	P	P
vaseygrass	Р	P	Р	Р	Р	Р	P		FG	P	P	Р	FG	F	P
vervain, blue	P	P						P		P	G	G			F

¹Key to Response Ratings: E = excellent control, 90% or better; G=good control, 80-90%; F=fair control, 70-80%; P=poor control, less than 70%; --- = Insufficient data.

²Abbreviations: A = annual; B = Biennial; P = Perennial.

Weed Response¹ to Herbicides for Weed Management in Grass Forages (cont)

weea kesponse ¹ to Herbicia		WEE	u m	muy	emei	IL III	ui us.	POST	uyes	(COII	ij			
						_								
	Lifecycle ²	Outrider	Pastora	PastureGard HL	Redeem R&P	Remedy/Garlon	Sandea	Stinger	Surmount	Telar XP	Velpar	Weedmaster	Yukon	2,4-D/Freelexx
alligatorweed	P					E								P
amaranth, spiny	A	P	GE	PF	P		G		GE		FG	Е	GE	FG
apple, tropical soda	P	P	P	G	P	G	P		Е		F	F	FG	P
bahiagrass	P	Р	P	P	P	Р	P	P	Р		Р	P	P	Р
barley, little	Α	P		P	P	P	P		P		P	P	P	P
bedstraw, smooth	Α		P	G		P		P	G	F		P	P	P
blackberry/dewberry	P	Р	G	G	GE	GE	P	P	G	GE	F	PF	FG	Р
broomsedge	P	P		P	P	P	P	P	P		P	P	P	P
boneset, lateflower	P						P					G	G	G
bullrush	P	P		P	P	G	P	P	GE				G	GE
buttercup	A	P	Е	F	Е	Е			G		G	Е	P	Е
carrot, wild	В	P	G						FG	F				
cheat	A	P	G	P	P	Р	P	P	P	P	P	P	P	P
chickweed, common	A	P	Е	F	G	Е	P		GE		Е	Е	Е	F
cocklebur, common	A	P	Е	GE	GE	G	G	G	Е		GE	Е	Е	G
crabgrass	A	P	GE	P	P	Р	P	P	P	P	P	P	P	P
croton, woolly	A	P	Е	F	F	G			Е		P	Е	Е	GE
cudweed	A	P	GE	G	Е	Е			G			G	Е	F
dallisgrass	P	Р	FG	P	Р	Р	Р	P	Р	P	Р	P	P	Р
dandelion	P	P	G	GE	G	Е	P	G	Е		Е	Е	Е	Е
dock, curly	P	P	GE	F	Е	Е	P	F	G		P	Е	Е	F
dodder	A	P		P	P	Р	P					PF	P	P
dogbane, hemp	P	P		FG	P	F	P		G			F	F	PF
dogfennel	P	P	P	Е	GE	GE	P		Е		G	G	FG	FG
eveningprimrose, cutleaf	A	Р	F	G		Е			Е	Е	Е	Е	Е	Е
falsedandelion, Carolina	В	P	G	GE	G	Е			Е		Е	Е	Е	Е
fingergrass	Α	P		P	P	P	P	P	P	P	P	P	P	P
foxtail, knotroot	Р	Р		P	P	Р	Р	Р	Р	P	P	P	P	Р
foxtail, yellow	Α	P	FG	P	P	P	P	P	P		P	P	P	P
garlic, wild	P	P		P				P	P			G	Е	GE
geranium, Carolina	A	Р	G						Е			Е		Е
goldenrod	P	P	G	G	G	G	P		G			GE	G	F
goosegrass	Α	P	GE	P	P	P	P	P	P	P	P	P	P	P
greenbriar (smilax)	P	Р		G	P	Р	P		F		F	F	F	Р
henbit	Α	P	Е	GE	G	F			G	GE	GE	P	G	G
honeysuckle	P	P		P	P	PF	P		G			Е	Е	Е
horsenettle	P	Р	P	F	F	FG	P		Е			F	G	Р
horseweed	A	P		G	G	G	P	G	Е		F	Е	Е	F
Johnsongrass	P	Е	GE	P	P	P	P	P	P	P	P	P	P	P
·	1	l .	l	l	l	l	l	l	l	l	l	l	l	

¹Key to Response Ratings: E = excellent control, 90% or better; G=good control, 80-90%; F=fair control, 70-80%; P=poor control, less than 70%; --- = Insufficient data.

²Abbreviations: A = Annual; B = Biennial; P = Perennial.

Weed Response¹ to Herbicdes for Weed Management in Grass Forages (cont)

Weed Response ¹ to Herbico			eu M	unug	CITE	111 111	urus	POST	uges	(con	ij			
				ırd HL	&P	Garlon						ter		elexx
	Lifecycle ²	Outrider	Pastora	PastureGard HL	Redeem R&P	Remedy/Garlon	Sandea	Stinger	Surmount	Telar XP	Velpar	Weedmaster	Yukon	2,4-D/Freelexx
kudzu	P	P	FG	F	F	F	P		F			F	G	PF
lespedeza, sericea	P			Е		GE	P					P	P	P
lettuce, prickly	В	P					P	G	Е					
mint, perilla	A			F		FG			F			FG	GE	PF
mustard, wild	A			G	G	G	P	P	GE			GE	G	GE
nutsedge	P	Е	P	P	P	P	GE		P	P	P	P	GE	P
orange, trifoliate	Р					GE	P							
palmetto	P			G	P	F	P		P		P	PF	F	P
panicum, Texas	Α	P	GE	P	P	P	P	P	P	P	P	P	P	P
passionflower, maypop	Р	P	Р	G	F	F	P	P	P			PF	Р	P
pear, prickly	P	P		F	P	G	P		Е		P	PF	F	P
pepperweed, Virginia	Α	P		G		P	P		G		Е	Е	Е	G
persimmon	Р	P		F	Р	F	P		GE		F	F	G	Р
pigweeds	Α	P	Е	F	GE	Е	G	P	GE	Е	G	Е	Е	GE
plantains	P	P	F	F	P	F	P		F		FG	Е	Е	Е
pokeweed, common	Р	P		P	Р	P	F		G			Е	Е	G
radish, wild	Α	P	GE	GE	F	Е	G		Е		Е	Е	Е	G
ragweed, common	Α	N	Е	Е	Е	Е	G	G	Е		F	Е	Е	Е
rescuegrass	A	P		P	Р	P	P	P	P	Р	P	Р	Р	P
rose, Cherokee	P	N		P			P		Е					
ryegrass, annual	Α	P	GE	P	P	P	P	P	P	F	G	P	P	P
sandbur	Α	Р	GE	P	Р	Р	P	P	Р	P	Р	Р	P	P
shepherdspurse	Α	P		G	G	Е	F		G		Е	Е	Е	Е
sicklepod	Α	P	Е	GE	G	Е	P	G	Е	G		Е	Е	G
sida, arrowleaf	A	Р		F	Р	P	F		Е			Е	G	G
sida, prickly	A	P		F	P	P	F		Е			Е	G	G
smartweed	A	P	G				F				FG	G	G	F
smutgrass	P	Р	Р	P	Р	P	P		Р	P	GE	Р	Р	P
sneezeweed, bitter	P	P	GE	Е	Е	Е	P		Е			Е	Е	Е
sorrel, red	P	P		F	FG	Е	P	G	Е			G	G	P
spurge, nodding	Α	Р	Е	P	Р	Р		P	Р			Р	P	Р
spurry, corn	Α	P					P			Е				G
swinecress	Α	P					P							G
thistles	В	P	G	GE	Е	Е	P	Е	GE		Е	Е	G	Е
torpedograss	P			P	P	P	P	P	P	P	P	P	P	P
trumpetcreeper	P	P	P	F	P	F	P	P	P		P	P	F	P
vaseygrass	Р	Р	FG	P	Р	P	P	P	Р	P	Р	Р	Р	Р
vervain, blue	P	P					P		Е			Е		Е
	1	L	L	l	l					L	l		l	

¹Key to Response Ratings: E = excellent control, 90% or better; G=good control, 80-90%; F=fair control, 70-80%; P=poor control, less than 70%; --- = Insufficient data.

²Abbreviations: A = annual; B = Biennial; P = Perennial.

PASTURE AND HAY INSECT MANAGEMENT

Jay Crouch, Area Agronomy Agent and Brian Beer, Area Livestock Agent

Insect pests of pastures, hay fields and some forage crops are often difficult to notice and may take growers by surprise. Scout these crops on a regular basis. For all pests listed, younger, smaller insects are the easiest to control! Note individual product restrictions and consider control costs carefully.

Insect resistance management: Repeated use of certain insecticides can lead to resistance in insect populations Growers are strongly encouraged to rotate products with differing modes of action within a crop year. Consult your product labels and your local Extension Agent for resistance management strategies. Use the IRAC numbers – different numbers indicate differing modes of action!

Non-Grass Animal Feed (forage, fodder, straw and hay) Group, including alfalfa, various clovers and vetches, other forage legumes see the product labels

ARMYWORMS [True Armyworms (Pseudaletia unipuncta), Fall Armyworms (Spodoptera frugiperda), Yellowstripped Armyworm (S. ornithogalli), Southern Armyworm (S. eridania), and others]

General Comments: For best results apply materials used when larvae are *less* than ½ inch long. Use high spray volume; increase spray *volume* (addition of water only) for large worms and in hot, dry weather. If possible, cut hay before treatment. Apply as late in the day as possible. These species show some resistance to many pesticides. *Check for efficacy after application!*

Pesticide	Product/acre	REI	PHI	Comments
Beta-cyfluthrin R Baythroid XL	1.6 - 2.8 fl oz/ac	12 hr	7 d grazing and hay harvest	IRAC Group 3 insecticide Maximum 5.6 fl oz/cutting. Maximum application of 22.4 oz/acre for growing season. Minimum five (5) days between applications.
Carbaryl Sevin (various formulations, for example 50WP, 80S)	See product label	12 hr	7 d before harvest or grazing for alfalfa, clovers, birdsfoot trefoil 14 d for pasture	IRAC Group 1A insecticide NOTE: Carbaryl has not given acceptable control in some parts of the state. Results on fall armyworm should be carefully noted because of the potential for resistance in this species. See your county agent for local control history. Best to apply 24 – 48 hrs before expected rain because of potential product wash-off. See wash-off resistance information on label (if present.) Numerous formulations of Carbaryl are available. Consult label for use rates.

ARMYWORMS [True Armyworms (Pseudaletia unipuncta), Fall Armyworms (Spodoptera frugiperda), Yellowstripped Armyworm (S. ornithogalli), Southern Armyworm (S. eridania), and others] (cont)

Pesticide	Product/acre	REI	PHI	Comments
Chlorantraniliprole		4 hr	0 d	IRAC Group 28 Insecticide
				Do not make more than 4 applications per year.
Prevathon	14-20 oz/ac			Only one application per cutting. Do not apply
				more than 60 oz/A of Prevathon per year.
Chlorantroniliprole		4 hr	0 d	IRAC Group 28 Insecticide
(Rynaxypyr)				Protect surface waters with buffer zone;
				recommend apply 48 hrs before expected
Coragen	3.5 - 5.0 oz/ac			rainfall.
				Apply at egg-hatch or when newly hatched larvae
				are present before damaging populations
				develop.
				Maximum application of 15.4 oz/acre per crop.
				One (1) application per cutting. Maximum four
				(4) applications per acre per season.
Lambda-cyhalothrin R		24 hrs	1 d grazing	IRAC Group 3 insecticide
Karate, Silencer, others	2.56 - 3.84 oz/ac		7 d hay	Do not apply more than 0.96 pts per acre per
	,		harvest	season. Thirty (30) day minimum retreatment
				interval if crop not harvested between
				treatments.
Karate Z	1.28 - 1.92 oz /ac	24 hrs	1 d grazing	Do not apply more than 0.48 pts per acre per
			7 d hay	season. Thirty (30) day minimum retreatment
			harvest	interval if crop not harvested between
				treatments.
Lambda-cyhalothrin R	6.0-9.0 oz/ac	24 hrs	1 d grazing	IRAC Group 3 and 28 insecticide
+	·		7 d	Do not exceed 31.0 oz/acre/year. Do not apply
Chlorantraniliprole			harvest	more than 10 oz/cutting. Apply a minimum of 10
Besiege				GPA by ground.
Methomyl R		48 hrs	Alfalfa: Last	IRAC Group1A insecticide
			appl. 7 d	Read label carefully!
Lannate LV	<i>Alfalfa:</i> 1.5 – 3.0 pts /		before	
	ac		cutting or	Lannate LV: Alfalfa - See label!
			grazing	Do not apply more than 12 pts per acre per crop,
Lannate SP	<i>Alfalfa:</i> 0.5 – 1 lb / ac	1		or make more than 10 applications
Water soluble	ліјиіји. v.3 - 1 lb / ac	1		Lannate SP: Alfalfa - See label!
powder in water				Do not apply more than 4 lbs per ac per crop or
soluble bags		1		more than 10 applications per crop
Zeta-cypermethrin R		12 hr	3 d grazing	IRAC Group 3 insecticide
J F			3 - 6 - 6 - 6 - 6	RUP: toxicity to fish & aquatic organisms. See label
Mustang Max	2.8 - 4.0 oz / ac	1	3 d hay	for buffer zones, other info. <i>Minimum 7 days</i>
Ç	,	1	harvest	between applications
Mustang Max EC				
Respect		1		Maximum season total/ac for non-grass animal feeds (alfalfa, forage, fodder) is: 12.0 oz
Respect		1		/ac/season. Note label spray volume
				recommendations. See label for maximum use
		1		when applying both zeta-cypermethrin and
	1	i		,
				cypermethrin products to the same crop within

GRASSHOPPERS

General Comments: Nymphs easier to kill than adults. May need to apply to grass and field edges.

Pesticide	Product/acre	REI	PHI	Comments
Beta-cyfluthrin R Baythroid XL	2.0 – 2.8 oz/ac	12 hr	7 d Pre- harvest/ pre-graze	IRAC Group 3 insecticide Maximum 5.6 fl oz/cutting. Maximum application of 22.4 oz/acre for growing season. Minimum five (5) days between applications.
Carbaryl Various Formulations	See Product Label	12 hr	7 d before harvest or grazing for alfalfa, clovers, birdsfoot trefoil 14 d for pasture	IRAC Group 1A insecticide Sevin 4F - *Note labeled use: "Pastures and grass grown for seed." Various formulations of Carbaryl are available. Consult label for proper use requirements.
Lambda-cyhalothrin R Karate, Silencer and others	2.56 - 3.84 oz/ac	24 hrs	1 d grazing 7 d hay harvest	IRAC Group 3 insecticide Do not apply more than 0.96 pts per acre per season. Thirty (30) day minimum retreatment interval if crop not harvested between treatments.
Karate Z	1.28-1.92 oz /ac	24 hrs	1 d grazing 7 d hay harvest	Do not apply more than 0.48 pts per acre per season. Thirty (30) day minimum retreatment interval if crop not harvested between treatments.
Dimethoate		48 hr	10 d for pasture or hay	IRAC Group 1B insecticide Do not apply when crop or weeds are blooming or bees are foraging
Dimethoate 2.67	0.75 – 1.5 pts/ac			Only one application per year
Dimethoate 4EC	0.5 – 1.0 pt/ac			Only one (1) application per cutting. Do not apply within 10 days of grazing or cutting
Zeta-cypermethrin R Mustang Max	2.8 – 4.0 oz /ac	12 hr	3 d grazing	IRAC Group 3 insecticide RUP: toxicity to fish & aquatic organisms. See label for buffer zones, other info.
Mustang Max EC			3 d hay harvest	Minimum 7 days between applications
Respect				Maximum season total/ac for non-grass animal feeds (alfalfa, forage, fodder) is: 12.0 oz /ac/season.
				Note label spray volume recommendations.
				See label for maximum use when applying both zeta-cypermethrin and cypermethrin products to the same crop within the same season.

For true armyworm and fall armyworm make applications late in the day. This reduces breakdown of your chemical by daylong exposure to sunlight and puts the most chemical on plants closest to when these species feed.

Grass Forage, Fodder and Hay Group and Grass Grown for Seed and Pasture and Rangeland (see the labels)

ARMYWORMS [True Armyworms (Pseudaletia unipuncta), Fall Armyworms (Spodoptera frugiperda), Yellowstripped Armyworm (S. ornithogalli), Southern Armyworm (S. eridania), and others

General Comments: For best results apply materials used when larvae are *less* than ½ inch long (first and second instar larvae). Use high spray volume; increase spray *volume* (addition of water only) for large worms and in hot, dry weather. If possible, cut hay before treatment. If possible, apply late in the day. These species show some resistance to many pesticides. *Check for efficacy after application!*

Insect resistance management: Repeated use of certain insecticides can lead to resistance in insect populations. Applicators are encouraged to rotate products with differing modes of action within a crop year. Consult your local Extension Agent for resistance management strategies.

Pesticide	Product/acre	REI	PHI	Comments
Beta-cyfluthrin R Baythroid XL	First two instars true armyworm: 1.6 – 1.9 fl oz/ac First two instars of all other armyworms: 2.6 – 2.8 fl oz/ac	12 hr	0 d grazing and hay harvest	IRAC Group 3 insecticide Maximum application of 11.3 oz/acre for growing season for grazing or hay harvest. Minimum five (5) days between applications.
Carbaryl Sevin (various formulations)	See product label	12 hr	7 d before harvest or grazing for alfalfa, clovers, birdsfoot trefoil 14 d for pasture	IRAC Group 1A insecticide NOTE: Carbaryl has not given acceptable control in some parts of the state. Results on fall armyworm should be carefully noted because of the potential for resistance in this species. See your county agent for local control history. Best to apply 24 – 48 hrs before expected rain because of potential product wash-off. See wash-off resistance information on label (if present.). Numerous formulations of Carbaryl are available. Consult label for use rates.
Chlorantraniliprole Prevathon	14-20 oz/ac	4 hr	0 d	IRAC Group 28 Insecticide Do not make more than 4 applications per year. Only one application per cutting. Do not apply more than 60 oz/A of Prevathon per year.
Chlorantroniliprole (Rynaxypyr) Coragen	3.5 – 5.0 oz/ac	4 hr	0 d	IRAC Group 28 Insecticide Protect surface waters with buffer zone- recommend 100 ft.; recommend not apply less than 48 hrs before expected rainfall. Apply at egg-hatch or when newly hatched larvae are present before damaging populations develop. Maximum application of 15.4 oz/acre per crop. Minimum seven (7) days between treatments. Maximum four (4) applications per acre per season.

ARMYWORMS [True Armyworms (Pseudaletia unipuncta), Fall Armyworms (Spodoptera frugiperda), Yellowstripped Armyworm (S. ornithogalli), Southern Armyworm (S. eridania), and others (cont)

Pesticide	Product/acre	REI	PHI	Comments
Diflubenzuron R Dimilin 2L	2.0 oz/ac	12 hrs	1 d hay harvest. 1 d grazing.	IRAC Group 15 insecticide Do not exceed 6 oz per acre per year. For maximum control apply to < ½ inch larvae. Use high spray volume – see label
Lambda-cyhalothrin R Karate, Silencer and Others	2.56 - 3.84 oz/ac	24 hrs	0 d grazing, 7 d hay harvest	IRAC Group 3 insecticide Do not apply more than 0.72 pts per acre per season. Thirty (30) day minimum retreatment interval if crop not harvested between treatments.
Karate Z	1.28-1.92 oz / ac	24 hrs	0 d grazing, 7 d hay harvest	Do not apply more than 0.36 pts per acre per season. Thirty (30) day minimum retreatment interval if crop not harvested between treatments.
Methomyl <i>R</i> Lannate LV Lannate SP Water soluble powder in water soluble bags	Bermuda pasture: 0.75 – 3.0 pts /ac Bermuda pasture: 0.25 – 1 lb /ac	48 hrs	Bermuda pasture: Last appl. 7 d before feeding forage, grazing; 3 d cutting dry hay	IRAC Group1A insecticide Lannate LV: Bermuda pasture: Do not apply more than 3 pts/ac per crop per year or 4 applications per crop. Lannate SP: Bermuda pasture: Do not apply more than 1lb per crop or make more than 4 applications per year.
Methoxyfenozide Intrepid	4.0-8.0 oz / ac	4 hrs	0 d grazing, 7 d hay harvest.	IRAC Group 18 insecticide No more than one (1) application per cutting. Do not apply more than 32 oz per year.
Spinosad Tracer Naturalyte	1-2 oz / ac	4 hrs	Allow spray to dry before grazing. 3 d hay harvest.	IRAC Group 5 insecticide Do not apply more than 6 oz per acre per season.
Zeta-cypermethrin R Mustang Max Mustang Max EC	2.8 – 4.0 oz / ac	12 hr	Grass forage & hay 0 d Grass straw & screenings 7 d	IRAC Group 3 insecticide RUP: toxicity to fish & aquatic organisms. See label for buffer zones, other info. Apply in sufficient water to ensure thorough coverage of foliage; increase water in hot dry, weather. Minimum 7 days between applications for forage & hay, 17 days for straw, screenings, other. Do not spray livestock. Allow application to dry before letting livestock graze on treated area. Maximum seasonal total/ac for grass forage, folder, and have group and grass group for
				fodder, and hay group and grass grown for seed is: Hay: 17.2 oz / ac / season; Forage, straw & seed screenings: 21.5 oz /ac/season.

GRASSHOPPERS and CHINCH BUGS

General Comments: Nymphs easier to kill than adults. May need to apply to grass and field edges.

Pesticide	Product/acre	REI	PHI	Comments
Beta-cyfluthrin R Baythroid XL	2.6 - 2.8 oz/acre	12 hr	0 d grazing and hay harvest	IRAC Group 3 insecticide Maximum application of 11.3 oz/acre for growing season. <i>Minimum five (5) days between</i> applications.
Carbaryl Various formulations	See Product Label	12 hr	14 d	IRAC Group 1A insecticide Best to apply 24 – 48 hrs before expected rain because of potential product wash-off. See wash- off resistance information on label (if present.) Various formulations of Carbaryl are available. Consult label for proper use requirements.
Diflubenzuron R Dimilin 2L	1.0 – 2.0 oz/acre on early instars	12 hrs	1 d hay harvest. 1 d grazing.	IRAC Group 15 insecticide Grasshoppers only. Do not exceed 6 oz per acre per year. Use one application on early instar (2nd – 4th instar) nymphal stages. Use high rate for pastureland. Use high spray volume – see label. First application at early instar nymphs. Use high rate for pastures. See label for spray volume and
Dimilin 25W Lambda-cyhalothrin R Karate, Silencer and others	1.0 - 2.0 oz/ac 2.56 - 3.84 oz/acre	24 hrs	0 d grazing, 7 d hay harvest	addition of oil for hot/dry weather IRAC Group 3 insecticide Do not apply more than 0.72 pts per acre per season. Thirty (30) day minimum retreatment interval if crop not harvested between treatments.
Karate Z	1.28-1.92 oz per acre			Do not apply more than 0.36 pts per acre per season. Thirty (30) day minimum retreatment interval if crop not harvested between treatments.
Lambda-cyhalothrin <i>R</i> + Chlorantraniliprole Besiege	5.0-9.0 oz/acre	24 hrs	0 d grazing 7 day harvest	IRAC Group 3 and 28 insecticide Do not exceed 27.0 oz/acre/year. Do not apply more than 9 oz/cutting. Apply a minimum of 10 GPA by ground. Wait a minimum of 7 days between applications.
Zeta-cypermethrin <i>R</i> Mustang Max Mustang Max EC	2.8 - 4.0 oz / ac	12 hr	Grass forage & hay 0 d Grass straw & screenings 7 d	IRAC Group 3 insecticide RUP: toxicity to fish & aquatic organisms. See label for buffer zones, other info. Apply in sufficient water to ensure thorough coverage of foliage; increase water in hot dry, weather. Minimum 7 days between applications for forage & hay, 17 days for straw, screenings, other. Do not spray livestock. Allow application to dry before letting livestock graze on treated area. Maximum seasonal total/ac for grass forage,
				fodder, and hay group and grass grown for seed is: Hay: 17.2 oz / ac / season; Forage, straw & seed screenings: 21.5 oz /ac/season.

R = Restricted use; **REI** = re-entry interval; **PHI** = pre-harvest interval

WEED CONTROL IN GRAIN SORGHUM

Mike Marshall, Extension Weed Specialist

Preplant/Burndown Herbicides for Weed Management in Grain Sorghum

Herbicide	Rate/Ac	re Broadcast	Mode of Action	Preharvest	Restricted Entry Interval				
Her biciue	Formulation	Active Ingredient	Mode of Action	Interval					
Clarity/Banvel 4 S (dicamba)	8.0	0.25 lb	4		24 hours				
Comments: Apply CLA	ARITY/BANVEL at	t least 15 days prior to	planting grain sor	ghum.					
Glyphosate acid equivalent (ae)			9	7 days	4 hours				
4.5 lb ae/gal	22-32 oz	0.75-1.13 lb ae							
Comments: Apply in 10-20 gal of water 2 to 4 weeks prior to your anticipated planting date to control existing groundcover. Consult product label to determine if a non-ionic surfactant is needed.									
Paraquat 2S	2.0-4.0 pt	0.5-1.0 lb	22		12 hours				
Paraquat 3 S	1.5-2.0 pt								
•	Comments: PARAQUAT is a RESTRICTED USE PESTICIDE. Better control of chickweed, henbit, deadnettle and cutleaf evening primrose than GLYPHOSATE alone. Add NIS at 1 qt/100 gal of spray mix.								

Weed and Cover Crop Response to Burndown/Preplant Herbicides in Grain Sorghum¹

vecu una cover el op response to barnaown/11 epiant her biclaes in drain sorgham							
	Glyphosate ²	Glyphosate + $2,4-D^2$	Glyphosate + Atrazine ²	Glyphosate + Clarity²	Gramoxone ²	Gramoxone + $2,4-D^2$	Gramoxone + Clarity²
barley, little	Е	Е	Е	Е	G	G	G
bluegrass, annual	F	F	Е	F	G	G	G
buttercups	Е	Е	Е	Е	Е	Е	Е
chickweed, common	F	G	Е	GE	Е	Е	GE
clovers	PF	F	F	FG	G	G	GE
cudweed	Е	Е	Е	Е	FG	FG	FG
dandelion	P	Е	GE	Е	N	Е	GE
dock, curly	PF	G	G	GE	F	FG	GE
eveningprimrose, cutleaf	PF	Е	Е	GE	F	Е	GE
geranium, Carolina	FG	Е	Е	Е	GE	Е	GE
henbit/deadnettle	F	G	Е	GE	G	GE	E
horseweed (marestail)	Е	GE	Е	Е	F	GE	Е
mustard, wild	FG	Е	GE	G	FG	Е	G
pansy, field	F	F	GE	F	G	G	G
peanut, volunteer	F	F	F	G	P	F	GE
pepperweed, Virginia	G	Е	GE	GE	G	GE	G
radish, wild	FG	GE	GE	GE	G	GE	GE
ryegrass, Italian	G	F	GE	F	FG	FG	FG
sorrel, red	Е	Е	Е	Е	Е	Е	Е
spurry, corn	GE	GE	GE	GE	FG	G	G
swinecress	FG	G	G	G	PF	FG	FG
vetch	F	Е	Е	Е	G	GE	GE
wheat/rye cover crop	Е	Е	Е	Е	FG	F	F

²Herbicide rates for burndown are: Atrazine at 1.0 lb/A; ET at 1.0 oz/A; Glyphosate at 0.75 lb ae/A (22 oz/A of 4.5 lb ae/gal or 32 oz/A of 3.0 lb ai/gal); 2,4-D at 1-2 pt/A; Clarity at 8 oz/A; and Gramoxone at 3.0 pt/A.

Important Ground and Surface Water Considerations Regarding the Use of Atrazine and Simazine Containing Herbicide Products.

ATRAZINE and SIMAZINE users are strongly encouraged to follow label guidelines, discussed below, to share in the responsibility of preserving the future use of ATRAZINE and SIMAZINE. These restrictions apply to all formulations of ATRAZINE and SIMAZINE, and all pre-mix package products that contain ATRAZINE and SIMAZINE.

Application Rate Restrictions: For soils that are not defined as highly erodible, the maximum use rate for ATRAZINE is 2.0 lb ai (active ingredient) per acre and for SIMAZINE is 2.0 lb ai per acre per season. For soils classified as highly erodible (as defined by NRCS), If conservation tillage is practiced with at least 30 percent crop residue coverage at planting, the maximum use rate is 2.0 lb ai per acre for ATRAZINE and SIMAZINE. If crop residue coverage is less than 30 percent, then the maximum rate for ATRAZINE and SIMAZINE is 1.6 lb ai per acre. If ATRAZINE **was not** applied prior to grain sorghum emergence, then the total amount applied should not exceed 2.0 lb ai per acre. If ATRAZINE was applied to a field preemergence, then the total amount of ATRAZINE **should not** exceed 2.5 lb ai per acre per calendar year. The total amount of SIMAZINE **should not** exceed 2.0 lb ai per acre per calendar year.

Setbacks: Operations that involve mixing, loading, rinsing, or washing ATRAZINE or SIMAZINE within 50 feet of wells (including abandoned wells, drainage wells, or sink holes), rivers, intermittent streams, lakes, or reservoirs is prohibited. This restriction does not apply to operations within a properly designed impervious pads and diked mixing/loading areas. ATRAZINE or SIMAZINE must not be applied aerially or by ground equipment within 66 feet of points where field surface water enters perennial or intermittent streams and rivers or within 200 feet around natural or impounded lakes and reservoirs. If ATRAZINE or SIMAZINE is applied to highly erodible land, the 66-foot buffer or setback from runoff entry points must be planted to crop, seeded with grass, or other suitable crop.

If ATRAZINE or SIMAZINE is applied to tile-terraced fields containing standpipes, then users are advised to follow one the following restrictions: 1) do not apply ATRAZINE or SIMAZINE within 66 feet of standpipes; 2) After applying ATRAZINE or SIMAZINE to the entire field, immediately incorporate it to a depth of 2-3 inches; or 3) Apply ATRAZINE or SIMAZINE to the entire field under conservation tillage practices where high crop residue levels are present.

Examples of Herbicide Products that Contain Atrazine or Simazine

Trade Name	Active Ingredient(s)	Trade Name	Active Ingredient(s)
Aatrex	atrazine	Harness Xtra	acetochlor + atrazine
Bicep II Magnum	atrazine + s-metolachlor	Guardsman MAX	dimethenamid-p + atrazine
Bicep Lite II Magnum	atrazine + s-metolachlor	Keystone	acetochlor + atrazine
Bullet	alachlor + atrazine	Lariat	alachlor + atrazine
Cinch ATZ	s-metolachlor + atrazine	Lumax	s-metolachlor + atrazine + mestrione
Degree Xtra	acetochlor + atrazine	Marksman	dicamba + atrazine
Expert	glyphosate + s-metolachlor + atrazine	Princep	simazine
Fultime	acetochlor + atrazine	Steadfast ATZ	nicosulfuron + rimsulfuron + atrazine

Preemergence Herbicides for Weed Management in Grain Sorghum

Herbicide	Rate/Acre Broadcast		Mode of Action	Preharvest	Restricted Entry
	Formulation	Active Ingredient	Mode of Action	Interval	Interval
Aatrex 4WDL (atrazine)	1.6-2.0 qt	1.6-2.0 lb	5	60 days	12 hours
Aatrex Nine-O 90WDG	1.8-2.2 lb				

Comments: ATRAZINE is a RESTRICTED USE PESTICIDE. Use to control most broadleaf weeds and a few grasses. Tank mix with a grass herbicide for broader spectrum control.

Alachlor 2.0-2.75 qt 2.0-2.75 lb 15 None 12 hours (Micro-Tech 4ME

or Intrro)

Comments: MICRO-TECH is a RESTRICTED USE PESTICIDE. Controls most annual grasses (except Texas Panicum) and some broadleaf weeds. ALACHLOR may be tank mixed with ATRAZINE. Use only on sorghum seed treated with a seed safener.

40 days Dimethenamid-p 10-16 oz 0.47-0.75 lb 15 12 hours (Outlook 6 EC)

Comments: Controls most annual grasses (except Texas Panicum) and some broadleaf weeds. DIMETHENAMID-P may be tank-mixed with ATRAZINE (GUARDSMAN MAX). Use only on sorghum seed treated with a seed safener.

<i>Metolachlor</i> Dual 8E/II Dual 25G/II G Mag.	1.5-2.0 pt 6.0-8.0 lb	1.5-2.0 lb	15	90 days	24 hours
S-metolachlor Dual Mag.7.62 EC Dual II Mag. 7.64 EC Cinch 7.64 EC	1.0-1.67 pt	0.95-1.59 lb			

Comments: Controls most annual grasses and some broadleaf weeds. Fair to good control of yellow nutsedge. METOLACHLOR and S-METOLACHLOR may be tank mixed with ATRAZINE. Generic formulations of METOLACHLOR are also available. DUAL II and DUAL II MAGNUM contain a safener that helps minimize the possibility of injury from S-METOLACHLOR applications. Use only on sorghum seed treated with a seed safener.

Bicep II Magnum 5.5 SC	1.3-2.1 qt			60 days	24 hours
(s-metolachlor	_	0.78-1.27 lb	15		
+		+			
atrazine)		1.0-1.63 lb	5		

Comments: BICEP II MAGNUM is a RESTRICTED USE PESTICIDE. *Application rate is based on soil type:* Sandy soils = 1.3-1.6 qt/A, Medium textured soils = 1.6-2.1 qt/A. Use only on sorghum seed treated with a seed safener.

Preemergence Herbicides for Weed Management in Grain Sorghum (cont)

Herbicide	Rate/Acre Broadcast		Made of Astion	Preharvest	Restricted Entry
	Formulation	Active Ingredient	Mode of Action	Interval	Interval
Bullet 4 ME Lariat 4 EC	2.5-3.75 qt			70 days	12 hours
(alachlor		1.56-2.34 lb	15		
atrazine		0.94-1.41 lb	5		

Comments: BULLET and LARIAT are RESTRICTED USE PESTICIDES. *Application rate is based on soil type and organic matter:* Sandy soils = 2.5-3.0 qt/A, medium textured soils = 3.0-3.75 qt/A. Use only on sorghum seed treated with a seed safener.

Cinch ATZ 5.5 SC	2.6-3.2 pt			60 days	12 hours
(s-metolachlor		0.78-0.96 lb	15		
+		+			
atrazine)		1.0-1.24 lb	5		

Comments: CINCH ATZ is a RESTRICTED USE PESTICIDE. *Application rate is based on soil type:* Sandy soils = 2.6 pt/A, medium textured soils = 3.2 pt/A. Use only on sorghum seed treated with a seed safener.

FulTime NXT 4.04 SC	2.0-3.7 gt			60 days	12 hours
(acetochlor	•	1.35-2.50 lb	15	Ĭ	
+					
atrazine)		0.67-1.24 lb	5		

Comments: FULTIME NXT is a RESTRICTED USE PESTICIDE. Application rate is based on organic matter content of the soil: For soils with less than 1.5% organic matter, application rate range is 2.0-2.9 qt/A. For soils with 1.5% organic matter or more, the application rate range is 2.3-3.7 qt/A. Use only on sorghum seed treated with a safener. Do not apply FULTIME to the following soils within 50ft of any well where depth to ground water is 30 feet or less: sands with less than 3% organic matter; loamy sands with less than 2% organic matter; or sandy loams with less than 1% organic matter. Do not apply more than 3 lb ai ACETOCHLOR per acre per year.

Postemergence Herbicides for Weed Management in Grain Sorghum

Herbicide	Rate/A	cre Broadcast	- Mode of Action		Restricted Entry
	Formulation	Active Ingredient	Mode of Action	Interval	Interval
Aim 2EC (carfentrazone)	0.5-1.0 fl oz	0.008-0.025 lb	14	3 days	12 hours

Aim 1.9EW

Comments: Apply AIM up through the 6 leaf growth stage to control small pigweed and annual morningglory. Excellent on large velvetleaf. Temporary leaf burn may occur. Add NIS at 1 qt/100 gal of spray mix. May be tank mixed with ATRAZINE, BANVEL, or CLARITY. Do not tank mix with AIM with a COC as crop injury may occur. Do not apply more than a total of 1.0 oz/A per season. **Rainfast interval = 6 hours.**

Herbicide	Rate/Ad	Rate/Acre Broadcast		Preharvest	Restricted Entry
	Formulation	Active Ingredient	Mode of Action	Interval	Interval
Aatrex 4WDL	2.0 qt	2.0 lb	5	None	12 hours

Comments: Apply ATRAZINE before weeds exceed 3 inches in height and before grain sorghum exceed 12 inches in height. Add COC at 1 qt/A or emulsifible oil at 1 gal/A. If ATRAZINE was not applied prior to grain sorghum emergence, apply a maximum of 2.0 lbs ai/A. If a postemergence treatment is required following an earlier preemergence application, total ATRAZINE applied cannot exceed 2.5 lbs ai/acre per calendar year. **Rainfast interval = not indicated on label (suggest 1 hour minimum).**

FulTime NXT 4.04 SC	2.0-3.7 gt			60 days	12 hours
(acetochlor	1	1.35-2.50 lb	15	J	
+					
atrazine)		0.67-1.24 lb	5		

Comments: FULTIME NXT is a RESTRICTED USE PESTICIDE. Apply FULTIME NXT before grain sorghum exceeds 11 inches in height (generally 5-6 lf stage). Application rate is based on organic matter content of the soil: For soils with less than 1.5% organic matter, application rate range is 2.0-2.9 qt/A. For soils with 1.5% organic matter or more, the application rate range is 2.3-3.7 qt/A. Use only on sorghum treated with a seed protectant. Do not apply FULTIME NXT to the following soils within 50ft of any well where depth to ground water is 30 feet or less: sands with less than 3% organic matter; loamy sands with less than 2% organic matter; or sandy loams with less than 1% organic matter. Do not apply more than 3 lb ai ACETOCHLOR per acre per year.

Banvel 4S	0.5-1.0 pt	0.25-0.5 lb	4	24 hours	24 hours
(dicamba)					

Clarity 4S

Comments: Apply BANVEL from emergence to 8 inches tall. Use drop nozzles to apply to row middles and prevent spraying into the crop whorl when sorghum is 8 to 15 inches tall. *Use caution to prevent drift and injury to nearby sensitive crops.* **Rainfast interval = not indicated on label (suggest 1 hour).**

Basagran 4S	1.5-2.0 pt	0.75-1.0 lb	6	12 days	48 hours
(bentazon)					

Comments: Apply BASAGRAN to control most broadleaf weeds less than 4 inches tall. Do not apply more than 2 pt/A of BASAGRAN per season. Do not apply after heading or blooming stage in sorghum. **Rainfast interval = 4 hours.**

	* * * *		0 0		
Buctril 2EC (bromoxynil)	1.5 pt	0.375 lb	6	45 days	24 hours
Buctril 4EC	0.75 pt				

Comments: Apply BUCTRIL from the 3-leaf growth stage up to the preboot growth stage to control small broadleaf weeds. Less drift potential than BANVEL or 2,4-D. Use 10 or more gallons of water per acre. **Rainfast interval = not indicated on label (suggest 1 hour minimum).**

Herbicide	Rate/Ac	cre Broadcast	Mode of Action	Preharvest	Restricted Entry			
	Formulation	Active Ingredient	Mode of Action	Interval	Interval			
Huskie 2.06EC	13-16 fl oz			7 days	24 hours			
(pyrasulfotole		0.031-0.039 lb	27					
+		+						
bromoxynil)		0.18-0.22 lb	6					

Comments: HUSKIE is a RESTRICTED USE PESTICIDE. Apply HUSKIE from 3-leaf growth stage up to 12 inches in height. Treat broadleaves when small and actively growing. Do not apply more than 16 fl oz/A per application. Do not apply more than 2 applications of HUSKIE with a season maximum of 32 fl oz/A. Wait a minimum of 11 days between HUSKIE applications. Do not use air induction or flood jet nozzles to apply HUSKIE. Unacceptable crop response may occur if HUSKIE is applied to acreage previously treated with any product containing mesotrione (i.e., LUMAX, LEXAR, CALLISTO). Do not apply HUSKIE in a tank mixture with LORSBAN. Add ammonium sulfate at 1 lb/A if applied under challenging environmental conditions.

Marksman 3.2S	2.0 pt			60 days	24 hours
(dicamba	•	0.28 lb	4	·	
+		+			
atrazine)		0.53 lb	5		

Comments: MARKSMAN is a RESTRICTED USE PESTICIDE. Apply MARKSMAN overtop grain sorghum from the 2- to 5-leaf stage of growth. For best result, apply at the 2- to 3-leaf stage of growth. All applications must be made before grain sorghum reaches 12" in height. Applications during periods of rapid growth may result in temporary leaning of the plants or rolling of leaves. These effects are usually outgrown within 10 to 14 days. On coarse textured soils, heavy rain immediately after application may cause sorghum injury. Do not use COC or NIS as crop injury may result. **Rainfast interval = 4 hours.**

Peak 57WDG	0.75-1.0 oz	0.027-0.036 lb	2	30 days	12 hours
(prosulfuron)					

Comments: Apply PEAK to grain sorghum from 5- to 30-inches in height and prior to head emergence. For best results, time application to optimum weed size rather than crop height. Use drop nozzles is sorghum is over 20-inches. Add NIS at 1 qt per 100 gal or COC at 1 qt per acre. Do not make a foliar or soil application of any organophosphate insecticide within 15 days before or 10 days after an application of PEAK. **Rainfast interval = 4 hours.**

2,4-D 4S	0.5-1.5 pt	0.25-0.5 lb	4	30 days	48 hours
amine or low volatile					
actor					

Apply 2,4-D broadcast overtop grain sorghum that is 6 to 15 inches tall to control most broadleaf weeds. Use drop nozzles if sorghum is more than 8 inches in height. *Use caution to prevent drift and injury to nearby sensitive crops.* **Rainfast interval = not indicated on label (suggest 1 hour minimum).**

Postemergence Directed Herbicides for Weed Management in Grain Sorghum

Herbicide	Rate/A	cre Broadcast	Mode of	Preharvest	Restricted	
nerbiciue	Formulation	Active Ingredient	Action	Interval	Entry Interval	
2,4-D 4S amine or low volatile ester	0.75-1.5 pt	0.188-0.75 lb	4	30 days	48 hours	

Comments: Apply 2,4-D as a postemergence directed spray from 8 inches tall up to 15 inches tall using drop nozzles to minimize contact with grain sorghum plant. If grain sorghum plants are growing rapidly, reduce 2,4-D rate to 0.5 pt to minimize crop injury potential. *Use caution to prevent drift and injury to nearby sensitive crops.* **Rainfast interval = not indicated on label (suggest 1 hour).**

Aim 2EC 1.0 fl oz 0.008 lb 14 3 days 12 hours (carfentrazone)

Aim 1.9EW

Comments: Apply AIM as a postemergence directed spray from V8 to V14 growth stage. Add NIS at 1 qt per 100 gals of spray mixture. Avoid directing the spray in the whorl of the plant. Tank mix partners include ATRAZINE, 2,4-D AMINE, BANVEL, CLARITY, or PEAK. **Rainfast interval = 6 hours.**

Gramoxone SL 2E 1.0-2.0 pt 0.25-0.5 lb 22 48 days 12 hours (paraquat)

Comments: Apply GRAMOXONE as a postemergence directed spray when grain sorghum is at least 12 inches tall. A hooded or shielded sprayer is recommended to minimize spray contact with grain sorghum foliage. Apply in a minimum of 10 gallons of water per acre. Coverage is important for weed control performance. Weeds 6 inches or taller may not be controlled. Add NIS at a rate of 2 qt per 100 gals of spray mixture. If using drop nozzles, arrange nozzles to spray no higher than lower 3 inches of the stalks. Some foliage will be injured but crop will recover and develop normally. Do not exceed 2 postemergence directed applications or 4.0 pt/A per season of GRAMOXONE. **Rainfast interval = 30 minutes.**

Linex 4L (linuron)	1.0-1.5 pt	0.25-0.75 lb	7	75 days	24 hours
Lorox 50DF	1.0-2.0 lb	0.5-1.0 lb			

Comments: Apply LINEX or LOROX as a postemergence directed spray when grain sorghum is at least 15 inches tall. For best results, apply when there is sufficient height differential between weeds and the crop so that the directed spray thoroughly covers all weed foliage without contact of upper leaves or whorl of the grain sorghum by spray or drift. Add NIS at a rate of 2 qt per 100 gals of spray mixture. Spray to cover weeds no more than 3 to 4 inches tall. Use lower rate when weeds are no taller than 2 inches and higher rate for weeds up to 4 inches tall. Non-pressure nitrogen solution may be substituted for all or part of the water carrier. **Rainfast interval = not indicated on label (suggest 1 hour minimum).**

Harvest Aids for Grain Sorghum

Herbicide	Rate/A	cre Broadcast	Mode of	Preharvest	Restricted
	Formulation	Active Ingredient	Action	Interval	Entry Interval
Aim 2EC (carfentrazone)	1.0 fl oz	0.016 lb	14	3 days	12 hours

Aim 1.9EW

Comments: Apply AIM after crop is physiologically mature and grain has begun to dry down (black layer has formed). Desiccates annual morningglory and other harvest impediments. Add a COC at 1-2 gal/100 gals, NIS at 1 qt/100 gals, or MSO at 1-2 gal/100 gals to the spray mix. Apply AIM in a minimum of 10 gal/A spray volume. **Rainfast interval = 6 hours.**

Glyphosate 9 7 days 12 hours acid equivalent (ae)

4.5 lb ae/gal 22-44 fl oz 0.75-1.5 lb ae

Comments: Apply after sorghum is physiologically mature and has reached 30 percent grain moisture or less. Do not use glyphosate if grain sorghum is infected with characoal rot as lodging may occur. **Rainfast interval = heavy rainfall soon after application may wash product off of the foliage and a repeat application may be needed to ensure adequate weed control (suggest 1 hour).**

Defol 750 7.5SL 2.4-3.2 qt 4.5-6.0 lb NC 7 to 10 days 12 hours (sodium chlorate)

Defol 5 5.0SL 3.6-4.8 qt

Comments: Apply DEFOL 7-10 days before anticipated harvest after physiological maturity to reduce the moisture of the grain while crop is standing. Use lower rate when grain moisture is low and weather is clear and dry. Use higher rate when conditions for dessication are poor. Apply DEFOL with a NIS at 2-4 pt per 100 gal of spray solution. Apply in a minimum of 10-20 GPA for ground (5-10 GPA for air) applications. Higher spray volumes will also provide better weed desiccation results. Do not mix DEFOL with other insecticides or other organic materials because a fire or explosion may result. **Rainfast interval = 24 hours.**

Weed Response to Herbicides for Grain Sorghum Weed Management¹

weed Kesponse to Herbici	PREEMERGENCE						OSTE	<u> </u>				POST-DIRECTED						
	Atrazine	Alachlor ²	Bicep II Magnum ²	Bullet/Lariat²	Dimethenamid-p ²	S-Metolachlor ²	Atrazine	Aim	Banvel/Clarity	Basagran	Buctril	Marksman	2,4-D	Aim	Banvel/Clarity	Linex/Lorox	Gramoxone	2,4-D
anoda, spurred	GE		GE	GE			GE	P	GE	P		GE	G	P	GE		GE	G
barnyardgrass	GE	GE	Е	Е	Е	G	GE	P	P	G	P	P	P	P	P	E	G	P
beggarweed, Florida	Е		Е	Е	P	F	G	F	G	P	G	FG	P	G	G	E	E	P
bermudagrass	Р	P	Р	P	Р	P	Р	P	P	P	Р	Р	P	P	P	P	PF	Р
citronmelon	G	P	G	G	P	P	G	FG	E	P	G	G	Е	P	G	E	F	Е
cocklebur, common	Е	P	G	G	P	P	Е	P	E	P		Е	G	P	E	GE	GE	G
cowpea	Е	P	Е	Е	Р	P	Е	FG	Е	P	FG	Е	Е		Е	G	G	Е
crabgrass	F	Е	Е	Е	Е	Е	G	P	P	P	P	P	P	P	P	GE	GE	P
crotalaria, showy	GE	P	GE	GE	P	P	GE	F	G	P	G	G	G	G	G	Е	G	G
croton, tropic	GE	P	G	G	P	P	G	G	GE	Е	Е	GE	Е	G	Е	Е	GE	Е
crowfootgrass	P	Е	Е	Е	Е	E	G	P	P	P	P	P	P	P	P	GE	GE	P
dayflower, Benghal	F	GE	GE	GE	GE	GE	GE		GE	P			GE		GE	GE	GE	GE
eclipta	GE		GE	GE			GE	FG	G	FG	G	G	G	FG	G	G	FG	G
goosegrass	P	Е	Е	Е	Е	Е	G	P	P	P	P	P	P	P	P	G	GE	P
jimsonweed	Е	PF	Е	Е	P	P	Е	GE	Е	Е	Е	Е	Е	GE	Е	Е	GE	Е
johnsongrass, seedling	P	P	GE	P	P	F	F	P	P	P	P	P	P	P	P	G	GE	P
johnsongrass, rhizome	P	P	P	P	P	P	P	P	P	P	P	P	P	P	P	P	P	P
lambsquarters, common	Е	G	Е	Е	G	G	Е	GE	Е	FG	Е	Е	Е	G	Е	Е	G	Е
morningglory, annual	GE	P	G	G	P	P	G	G	E	P	G	Е	Е	G	E	E	G	E
nutsedge, purple	P	P	P	P	F	FG	P	P	P	P	P	F	P	P	P	P	FG	P
nutsedge, yellow	P	PF	F	PF	G	G	PF	P	P	G	P	F	P	P	P	F	FG	P
panicum, fall	PF	Е	Е	Е	GE	Е	G	P	P	P	P	P	P	P	P	GE	GE	P
panicum, Texas	P	P	P	PF	PF	PF	F	P	P	P	P	P	P	P	P	G	GE	P
pigweed spp.	Е	Е	Е	Е	Е	G	Е	G	Е	P	F	GE	Е	G	Е	Е	GE	Е
poinsettia, wild	GE	P	GE	GE	P	P	GE		GE	P	PF	Е	GE		GE	GE	G	GE
purslane, common	Е	G	Е	Е	G	G	Е	G	Е	P			G	G	E	G	G	G
pusley, Florida	Е	GE	Е	Е	GE	GE	G	FG	G	P	Е	Е	G	FG	E	G	GE	G
ragweed, common	E	PF	Е	E	F	PF	GE	FG	E	G	E	Е	Е	P	E	E	G	Е
sandbur, field	F	G	GE	G	G	G	F	P	Р	P	P	Р	Р	P	P	E	FG	P
senna, coffee	F	P	F	F	P	P	FG	P	E	P	F	GE	GE	P	E	GE	GE	GE
sesbania, hemp	FG	P	FG	FG	P	P	FG	F	E	P	G	GE	G	F	Е	G	PF	G
sicklepod	GE	P	G	G	P	P	G	P	GE	P	P	GE E	G G	P	Е	GE	G	G
sida, prickly	E	G	E	E	P	P	GE	FG	G	G	F			G	E	GE	FG	G
signalgrass, broadleaf smartweed, Pennsylvania	PF GE	GE P	GE E	GE GE	GE P	GE P	F G	P FG	Р	P E	P GE	P E	P F	P	P E	GE GE	GE GE	P F
	GE GE	P 	GE	GE GE	P	P 	GE	FG FG	E G	E F	GE	GE	F G	G F	E E	GE G	GE FG	F G
spurge starbur, Bristly	GE	 P	GE	GE	 P	 P	E	FG 	E	- г Е	GE F	GE	GE	F E	GE	GE	G	GE
velvetleaf	FG	PF	G	GE	P	P P	G	F	GE	GE	GE	GE E	GE	E	G	GE	G P	GE
¹ Key to Response Ratings: E = excellent					_	_		_									-	

^{70%} control; --- = Insufficient Data.

²Use only on sorghum hybrids treated with a safener.

 $^{^3}$ Use only on grain sorghum varieties containing the Inzen Herbicide Tolerance Trait

GRAIN SORGHUM INSECT CONTROL

Francis P. F. Reay-Jones, Extension Entomologist

A new pest of sorghum, the **sugarcane aphid** (*Melanaphis sacchari*) was found for the first time in South Carolina in October 2014. This invasive species was first detected in the continental United States in Florida in 1977 and in Louisiana in 1999 on sugarcane where it remains a minor pest.

The insect switched hosts in 2013 and was found on grain and forage sorghum in Texas. This new strain or biotype was also found in 2013 in Mississippi, Louisiana, and Oklahoma, and it rapidly spread in 2014 to Arkansas, Tennessee, Alabama, Georgia, and South Carolina. While it is unknown if the aphid can successfully overwinter in South Carolina, the insect has since successfully infested sorghum each year in South Carolina, in addition to spreading to many new states. The dark cornicles (tail pipes) and dark tarsi (feet) differentiate this species from the other main pest species of aphids in sorghum.

The sugarcane aphid feeds on plant sap and can seriously injure or even kill plants. While feeding, aphids secrete a sticky substance called honeydew which can cover plants and lead to problems with harvesting. Infestations of sugarcane aphids have been severe enough in some fields in South Carolina to cause complete crop failure, though on average, yield losses are less across the state. Research trials at the Pee Dee and Edisto RECs have focused on assessing the impact of this pest on sorghum in South Carolina and providing management recommendations.

Labeled products for control of aphids on sorghum include chlorpyrifos and dimethoate, but, often, these products only provide fair control, and pre-harvest intervals are lengthy (30 and 28 days, respectively, at the lowest rates). Data from trials in South Carolina indicate that dimethoate provide poor levels of control, and chlorpyrifos provided fair levels of control, though a high rate may be needed with heavy infestations. Pyrethroids will flare populations of aphids by reducing numbers of their natural enemies, so they should not be used when sugarcane aphids are present. The insecticide Sivanto (flupyradifurone) is labeled on sorghum in South Carolina. Under FIFRA section 2(ee), a reduced rate (4-7 oz of product per acre) of Sivanto is available for control of sugarcane aphid on sorghum. This insecticide provided very good levels of control in our trials. Since 2019, Transform (sulfoxaflor) has a full label in grain sorghum in South Carolina, and also provides good control of sugarcane aphids.

Because sugarcane aphids can build up rapidly, sorghum fields should be scouted at least once a week, preferably twice a week. An economic threshold of 50 aphids per leaf is recommended.

Several grain sorghum hybrids have levels of tolerance to sugarcane aphid feeding relative to susceptible standard hybrids. An important consideration is that the value of using tolerant hybrids will only be apparent under moderate to heavy aphid pressure. Yield potential should be a primary factor when choosing hybrids. Even tolerant hybrids will need an application of insecticide under moderate to heavy pressure.

 $R = Restricted \ use \ pesticide; \ REI = re-entry \ interval; \ PHI = pre-harvest \ interval; \ PGI = pre-grazing \ interval.$

PESTICIDE AND FORMULATION	RATE	REI	РНІ	PGI	COMMENTS
Clothianidin PONCHO 600	5.1-6.4 fl oz /100 lb of seed	-	-	-	Seed treatment
Imidacloprid GAUCHO 600	6.4fl oz/100 lb of seed	12	45	45	Seed treatment
Thiomethoxam CRUISER 5FS	5.1-7.6 fl oz / 100 lb of seed	12	-	-	Seed treatment
Dimethoate DIMETHOATE 4E	0.5-1 pt/ac	48	28	28	Use 25-40 gal of water per acre for ground application.
DIMETHOATE 400	0.5-1.5 pt/ac	48	28	28	upplication.
Chlorpyrifos LORSBAN 4E R	0.5-1 pts/acre	24	30	30	
CHLORPYRIFOS 4E AG R	0.5-1 pts/acre	24	30	30	
SIVANTO	4-7 oz/ac	4	7	21	Use at least 10 gallons/ac for ground applications.
Sulfoxaflor TRANSFORM	0.75-1.5 oz/ac	24	14	7	
Beta-cyfluthrin BAYTHROID XL R	1.3-2.8 oz/ac	12	14	14	
Carbaryl SEVIN 80S, 80WSP	1.25-2.5 lb/ac	12	21	14	
4F, XLR Plus	1-2 qts/ac	12	21	14	
	Clothianidin PONCHO 600 Imidacloprid GAUCHO 600 Thiomethoxam CRUISER 5FS Dimethoate DIMETHOATE 4E DIMETHOATE 4B CHLORPYRIFOS 4E AG R Flupyradifurone SIVANTO Sulfoxaflor TRANSFORM Beta-cyfluthrin BAYTHROID XL R Carbaryl SEVIN 80S, 80WSP	Clothianidin PONCHO 600 Clothianidin PONCHO 600 Imidacloprid GAUCHO 600 Thiomethoxam CRUISER 5FS CRUISER 5FS CRUISER 5FS Dimethoate DIMETHOATE 4E DIMETHOATE 4E CHLORPYRIFOS 4E AG R Flupyradifurone SIVANTO Sulfoxaflor TRANSFORM Beta-cyfluthrin BAYTHROID XL R Carbaryl SEVIN 80S, 80WSP Cloth 10 oz /100 lb of seed C.4fl Oz/100 lb of seed D.5-1, 5 pt/ac 0.5-1 pts/acre 0.5-1 pts/acre 0.5-1 pts/acre 0.5-1 pts/acre 1.3-2.8 oz/ac Carbaryl SEVIN 80S, 80WSP 1.25-2.5 lb/ac	Clothianidin PONCHO 600	Clothianidin PONCHO 600 Clothianidin Cay / 100 lb of seed CRUISER 5FS CRU	Clothianidin

INSECT	PESTICIDE AND FORMULATION	RATE	REI	PHI	PGI	COMMENTS
Armyworms (post-emergence insecticides) (cont.)	Chlorantraniliprole PREVATHON	14-20 oz/ac	4	1	1	
	Chlorpyrifos LORSBAN 4E R	1-2 pt/ac	24	30 for 1 pt/ac	30 for 1 pt/ac	For ground application, use at least 15 gal/ac of water.
	CHLORPYRIFOS 4E AG R	1-2 pt/ac	24	60 for 2 pt/ac	60 for 2 pt/ac	
	Deltamethrin DELTA GOLD 1.5EC R	1.3-1.9 oz/ac	12	14	14	For ground application, use at least 5 gal/ac of water.
	Gamma-cyhalothrin PROAXIS R	2.56-3.84 oz/ac	24	30	30	
	PROLEX R	1.02-1.54 oz/ac	24	30	30	
	Lambda-cyhalothrin KARATE Z R	1.28-1.92	24	30	30	Use higher rates for large larvae.
	WARRIOR R	2.56-3.84 oz/ac	24	30	30	
	Methomyl LANNATE LV R	0.75-1.5 pts/ac	48	14	14	Use at least 10 gal. of water per acre for ground
	LANNATE SP R	0.25-0.5 lbs/ac	48	14	14	application.
	Spinosad BLACKHAWK	1.7-3.3 oz/ac	4	7	14	Apply at peak egg hatch of each generation.
	Zeta-cypermethrin MUSTANG MAX R	1.76-4.0 oz/ac	12	14	45	Use at least 10 gal. of water per acre for ground application.
Chinch bug (seed insecticide)	Clothianidin PONCHO 600	5.1-6.4 fl oz /100 lb of seed	-	-	-	Seed treatment
	Imidacloprid GAUCHO 600	6.4fl oz/100 lb of seed	12	45	45	Seed treatment
	Thiomethoxam CRUISER 5FS	5.1-7.6 fl oz / 100 lb of seed	12	-	-	Seed treatment
Chinch bug (at planting)	Chlorpyrifos LORSBAN 15G	8 oz/ 1000 ft of row	24	-	-	Apply in T-band. Suppression only.
D. D. d. i.e.	pesticide; REI = re-entry interva					

INSECT	PESTICIDE AND	RATE	REI	PHI	PGI	COMMENTS
	FORMULATION					
Chinch bug (post-emergence	Beta-cyfluthrin BAYTHROID XL R	2-2.8 oz/ac	12	14	14	
insecticides)	Carbaryl SEVIN 80S, 80WSP	1.25-2.5 lb/ac	12	21	14	
	4F, XLR Plus	1-2 qts/ac	12	21	14	
	Chlorpyrifos LORSBAN 4E R	1-2 pts/acre	24	30 for 1 pt/ac	30 for 1 pt/ac	Apply directed toward based of plant with enough water to cover 8
	CHLORPYRIFOS 4E AG R	1-2 pts/acre	24	60 for 2 pt/ac	60 for 2 pt/ac	to 12 inch band in center of row. For plants less than 6 inches high, apply band centered over row.
	Deltamethrin DELTA GOLD 1.5EC R	1.3-1.9 oz/ac	12	14	14	For ground application, use at least 5 gal/ac of water.
	Esfenvalerate ASANA XL R	5.8-9.6 oz/ac	12	21	21	Spray at base of plant for best results.
	Gamma-cyhalothrin PROAXIS R	3.84 oz/ac	24	30	30	Apply directed toward based of plant when insect
	PROLEX R	1.54 oz/ac	24	30	30	move from small grains or grass weeds to sorghum.
	Lambda-cyhalothrin KARATE Z R	1.92	24	30	30	Apply directed toward based of plant when insect move from small grains or
	WARRIOR R	3.84 oz/ac	24	30	30	grass weeds to sorghum.
Corn earworm (post-emergence insecticides)	Beta-cyfluthrin BAYTHROID XL R	1.3-2.8 oz/ac	12	14	14	
	Carbaryl SEVIN 80S, 80WSP	1.25-2.5 lb/ac	12	21	14	
	4F, XLR Plus	1-2 qts/ac	12	21	14	
-#	Chlorantraniliprole PREVATHON	14-20 oz/ac	4	1	1	
	Chlorpyrifos LORSBAN 4E R	2 pts/acre	24	60	60	For ground application, use at least 15 gal/ac of
D D	CHLORPYRIFOS 4E AG R	2 pts/acre	24	60	60	water.
R = Restricted use pesticide; REI = re-entry interval (hrs); PHI = pre-harvest interval (days); PGI = pre-grazing interval (days).						

INSECT	PESTICIDE AND FORMULATION	RATE	REI	PHI	PGI	COMMENTS
	Deltamethrin DELTA GOLD 1.5EC R	1.0-1.5 oz/ac	12	14	14	For ground application, use at least 5 gal/ac of water.
	Esfenvalerate ASANA XL R	5.8-9.6 oz/ac	12	21	21	
	Gamma-cyhalothrin PROAXIS R	2.56-3.84 oz/ac	24	30	30	
	PROLEX R	1.02-1.54 oz/ac	24	30	30	
	Lambda-cyhalothrin KARATE Z R	1.28-1.92	24	30	30	Use higher rates for large larvae.
	WARRIOR R	2.56-3.84 oz/ac	24	30	30	
	Methomyl LANNATE LV R	0.75-1.5 pts/ac	48	14	14	Use at least 10 gal. of water per acre for ground
	LANNATE SP R	0.25-0.5 lbs/ac	48	14	14	application.
	Spinosad BLACKHAWK	1.7-3.3 oz/ac	4	7	14	Apply at peak egg hatch of each generation.
	Zeta-cypermethrin MUSTANG MAX R	1.76-4.0 oz/ac	12	14	45	Use at least 10 gal. of water per acre for ground application.
Cutworm	Chlorpyrifos LORSBAN 15G	8 oz/ 1000 ft of row	24	-	-	Apply in T-band.
	Beta-cyfluthrin BAYTHROID XL R	1-1.3 oz/ac	12	14	14	
	Carbaryl SEVIN 80S, 80WSP	2.5 lb/ac	12	21	14	
	4F, XLR Plus	2 qts/ac	12	21	14	
	Chlorpyrifos LORSBAN 4E R	1-2 pts/acre	24	30 for 1 pt/ac 60 for	30 for 1 pt/ac 60 for	Apply directed toward based of plant with enough water to cover 8 to 12 inch band in center of row. For plants less
	CHLORPYRIFOS 4E AG R	1-2 pts/acre	24	2 pt/ac	2 pt/ac	than 6 inches high, apply band centered over row.
R = Restricted use pesticide; REI = re-entry interval (hrs); PHI = pre-harvest interval (days); PGI = pre-grazing interval (days).						

INSECT	PESTICIDE AND FORMULATION	RATE	REI	PHI	PGI	COMMENTS
	Deltamethrin DELTA GOLD 1.5EC R	1-1.5 oz/ac	12	14	14	For ground application, use at least 5 gal/ac.
	Esfenvalerate ASANA XL R	5.8-9.6 oz/ac	12	21	21	Spray at base of plant for best results.
	Gamma-cyhalothrin PROAXIS R PROLEX R	1.92- 2.56 oz/ac 0.77- 1.02 oz/ac	24	30	30	Apply directed toward based of plant when insect move from small grains or grass weeds to sorghum.
	Lambda-cyhalothrin KARATE Z R WARRIOR R	0.96- 1.28 1.92- 2.56 oz/ac	24	30	30	Apply directed toward based of plant when insect move from small grains or grass weeds to sorghum.
	Zeta-cypermethrin MUSTANG MAX R	1.28- 4.0 oz/ac	12	14	45	
Sorghum midge (post-emergence	Beta-cyfluthrin BAYTHROID XL R	1.0-1.3 oz/ac	12	14	14	
insecticides)	Chlorpyrifos LORSBAN 4E R	0.5 pts/acre	24	30	30	Apply when 30% to 50% of the seed heads are in bloom.
	CHLORPYRIFOS 4E AG	0.5 pts/acre	24	30	30	
	Deltamethrin DELTA GOLD 1.5EC R	1.3-1.9 oz/ac	12	14	14	For ground application, use at least 5 gal/ac.
	Dimethoate DIMETHOATE 4E	0.25- 0.5 pt/ac	48	28	28	Use 25-40 gal of water per acre for ground application.
	Esfenvalerate ASANA XL R	2.9-5.8 oz/ac	12	21	21	
	Gamma-cyhalothrin PROAXIS R	1.92- 2.56 oz/ac	24	30	30	Apply when 25% of heads have emerged and are in tip bloom.
	PROLEX R	0.77- 1.02 oz/ac	24	30	30	and are in up bloom.
	Lambda-cyhalothrin KARATE Z R WARRIOR R	0.96- 1.28 1.92- 2.56	24 24	30 30	30 30	Apply when 25% of heads have emerged and are in tip bloom.
R = Restricted use pe	 esticide; REI = re-entry interv	oz/ac	= pre-h	arvest inter	val (days); PGI =	pre-grazing interval (days).

INSECT	PESTICIDE AND FORMULATION	RATE	REI	PHI	PGI	COMMENTS
Sorghum midge (post-emergence insecticides) (cont.)	Methomyl LANNATE LV R LANNATE SP R	0.75- 1.5 pts/ac 0.25- 0.5 lbs/ac	48	14	14	Use at least 10 gal. of water per acre for ground application. Apply at 50% bloom.
Sorghum webworm (post-	Beta-cyfluthrin BAYTHROID XL R	1.3-2.8 oz/ac	12	14	14	
emergence insecticides)	Carbaryl SEVIN 80S, 80WSP 4F, XLR Plus	1.25- 2.5 lb/ac 1-2 qts/ac	12 12	21	14	
677	Chlorpyrifos LORSBAN 4E R CHLORPYRIFOS 4E AG R	2 pts/acre 2 pts/acre	24 24	60 60	60	For ground application, use at least 15 gal/ac of water.
	Deltamethrin DELTA GOLD 1.5EC R	1.0-1.5 oz/ac	12	14	14	For ground application, use at least 5 gal/ac.
	Gamma-cyhalothrin PROAXIS R	2.56- 3.84 oz/ac	24	30	30	
	Lambda-cyhalothrin KARATE Z R WARRIOR R	1.28- 1.92 oz/ac 2.56- 3.84 oz/ac	24	30 30	30 30	
	Methomyl LANNATE LV R LANNATE SP R	1.5 pts/ac 0.5 lbs/ac	48 48	14	14	Use at least 10 gal. of water per acre for ground application.
	Spinosad BLACKHAWK	1.7-3.3 oz/ac	4	7	14	Apply at peak egg hatch of each generation.
	Zeta-cypermethrin MUSTANG MAX R sticide; REI = re-entry interv	1.76- 4.0 oz/ac	12	14	45	Use at least 10 gal. of water per acre for ground application.

INSECT	PESTICIDE AND FORMULATION	RATE	REI	РНІ	PGI	COMMENTS
Stink bugs (post- emergence	Beta-cyfluthrin BAYTHROID XL R	1.3-2.8 oz/ac	12	14	14	
insecticides)	Carbaryl SEVIN 80S, 80WSP	1.25- 2.5 lb/ac	12	21	14	
	4F, XLR Plus	1-2 qts/ac	12	21	14	
	Deltamethrin DELTA GOLD 1.5EC R	1.5-1.8 oz/ac	12	14	14	For ground application, use at least 5 gal/ac of water.
	Gamma-cyhalothrin PROAXIS R	2.56- 3.84 oz/ac	24	30	30	
	PROLEX R	1.02- 1.54 oz/ac	24	30	30	
	Lambda-cyhalothrin KARATE Z R	1.28- 1.92	24	30	30	
	WARRIOR R	oz/ac 2.56- 3.84 oz/ac	24	30	30	
	Zeta-cypermethrin MUSTANG MAX R	1.76- 4.0 oz/ac	12	14	45	Use at least 10 gal. of water per acre for ground application.
	-PACKAGED INSECTICID		Ditt	DCI	COMMENTS	
BRAND NAME COBALT	RATE 7-42 oz/ac	REI 24	PHI 32	PGI 1	COMMENTS	
(chlorpyrifos, gamma-cyhalothrin)	7-42 02/ at	24	32	(green) 21 (fodder)		

R = Restricted use pesticide; REI = re-entry interval (hrs); PHI = pre-harvest interval (days); PGI = pre-grazing interval (days).

WEED CONTROL IN PEANUT

Mike Marshall, Extension Weed Specialist

Preplant/Burndown Herbicides for Weed Management in Peanut

	Rate/Act	re Broadcast	Mode of		Restricted	
Herbicide	Formulation	Active Ingredient	Action	Interval	Entry Interval	
Aim 2EC (carfentrazone)	1.0-2.0 oz	0.016-0.032 lb	14	3 days	12 hours	

Aim 1.9EW

Comments: Apply any time before planting. For best results, apply when weeds are less than 4 inches tall (less than 3 inch rosettes). Use higher rate for treating larger weeds. Add a COC (1-2 gal per 100 gals spray solution, NIS (1 qt per 100 gals spray solution), or MSO (1-2 gal per 100 gals of spray solution). Add 2,4-D to improve control of cutleaf eveningprimrose and wild radish. Tank mix partners include GLYPHOSATE or GRAMOXONE. **Rainfast interval = 6-8 hours.**

ET 0.208EC	0.5-2.0 fl oz		7 days	12 hours
(pyraflufen ethyl)	0.0008-0.0032 lb	14		

Comments: Apply ET anytime before planting. Use a COC at 1-2% v/v (1-2 gal/100 gals). Provides control of small Palmer amaranth (less than 3 inches), annual morningglory, sicklepod, and other small broadleaf weeds. Apply in a minimum of 5 gallons spray solution per acre by air or 10 gallons spray solution per acre by ground. Do not apply more than 2.0 fl oz per acre per growing season.

Glyphosate	9	7 days	4 hours
acid equivalent (ae)			

4.5 lb ae/gal 22-32 oz 0.75-1.13 lb ae

Comments: Apply any time prior to planting to control emerged weeds. Refer to specific label for weeds controlled, application rates, adjuvants, and precautions. GLYPHOSATE alone does not adequately control cutleaf evening primrose, wild radish, or Carolina geranium. GLYPHOSATE can also be tank-mixed with VALOR or AIM to improve the spectrum of control, particularly for annual morningglories. Refer to specific comments for VALOR. Applications to wheat and rye should be made before the boot stage or after the wheat is fully headed.

Glyphosate acid equivalent (ae)			9	 48 hours
4.5 lb ae/gal	22-32 oz	0.75-1.13 lb ae		
+ 2,4-D ester (various)	+ 1.0-2.0 pt	+ 0.48-0.96 lb	4	

Comments: Apply 15 to 30 days, depending on the rate of 2,4-D, before planting to control emerged weeds. 2,4-D is the most cost-effective option available for burndown of cutleaf evening primrose. Consult 2,4-D product label for information regarding waiting intervals prior to planting following application of 2,4-D (15 [1.0 pt/A] to 30 [2.0 pt/A] days preplant interval depending on 2,4-D rate).

Preplant/Burndown Herbicides for Weed Management in Peanut (cont)

	Rate/Acr	e Broadcast	Mode of	Preharvest	Restricted
Herbicide	Formulation	Active Ingredient	Action	Interval	Entry Interval
Glyphosate acid equivalent (ae)	22-32 oz	0.75-1.13 lb ae	9		12 hours
4.5 lb ae/gal					
+ 2,4-D ester (various) + Leadoff 33.4SG	1.0-2.0 pt	0.5-1.0 lb	4		
(rimsulfuron	1.5 oz	0.016 lb +	2		
thifensulfuron)		0.016 lb	2		

Comments: Apply LEADOFF after fall harvest through early spring 45 days or more before planting. A three-way tank mixture of GLYPHOSATE + 2,4-D LVE + LEADOFF provides burndown and/or residual control of Carolina geranium, cutleaf eveningprimrose, marestail, vetches, wild radish, wild mustard, ryegrass, and chickweed. If GLYPHOSATE does not contain a built-in surfactant, then add NIS at 1 qt per 100 gal or COC at 1 gal per 100 gal of spray solution plus an ammonium nitrogen liquid fertilizer (such as urea ammonium nitrate at 2 qt/A or ammonium sulfate at 2 lb/A).

Valor SX 51WDG	1.0-3.0 oz			60 days	12 hours
(flumioxazin)		0.032-0.096 lb	14		

Comments: Apply up to 14 days prior to planting. Do not apply more than 3 oz/A of VALOR SX during a single growing season. No-till planters (strip-till) that incorporate the soil will result in reduced weed control in the furrow. Can be tank-mixed with other burndown herbicides to enhance speed of burndown (i.e., GLYPHOSATE or PARAQUAT).

Warrant 3ME	1.25-2.0 qt			90 days	12 hours
(acetochlor)		1.125-1.5 lb	15		

Comments: Apply anytime before planting. WARRANT provides residual control of small seeded broadleaves (including ALS-resistant Palmer amaranth) and grasses. The optimum rate of WARRANT is 3 pt/A. Do not exceed 4.0 qt/A of WARRANT per season. Tank mix with GLYPHOSATE, PARAQUAT, or 2,4-D LVE for imporved control of emerged weeds.

Weed and Cover Crop Response to Burndown/Preplant Herbicides in Peanut¹

weed and cover crop response to burndown, i replant her biclacs in i canat							
Aim/ET ²	Glyphosate ²	Glyphosate + $2,4-D^2$	Glyphosate + 2,4-D + Leadoff ²	Glyphosate + Valor SX²			
F	Е	Е	Е	Е			
G	F	F	Е	Е			
G	Е	Е	Е	Е			
G	F	G	Е	Е			
P	PF	F	G	F			
G	Е	Е	Е	Е			
P	Р	Е	Е	G			
P	PF	G	F	G			
GE	PF	Е	Е	FG			
GE	FG	Е	Е	Е			
G	F	G	Е	Е			
G	Е	GE	GE	GE			
G	FG	Е	G	GE			
G	F	F		F			
G	G	Е	Е	G			
G	FG	GE	G	GE			
F	G	F	Е	G			
F	Е	Е	G	Е			
G	GE	GE	Е	G			
G	FG	G	Е	FG			
GE	F	Е	Е	FG			
P	Е	E	Е	E			
	F G G G G G G G G G G G G G G G G G G G		Aim/ET2 Aim/ET2	GB B A Aim/ET2 GB Aim/ET2 Aim/ET2 GB			

¹Key to Response Ratings: E = excellent control, 90% or better; G = good control, 80 to 90%; F = fair control 70 to 80%; P = poor control, less than 70%; --- = Insufficient Data.

²Herbicide rates: ET at 1.0 oz/A; glyphosate at 0.75 lb ae/A (22 oz/A of 4.5 lb ae/gal or 32 oz/A of 3.0 lb ae/gal); 2,4-D at 1-2 pt/A; Leadoff at 1.5 oz/A; paraquat at 2.0 pt/A; and Valor SX at 3.0 oz/A.

General Herbicide Programs for Peanut (w/o resistant pigweed)

	Convention	al Tillage	Conserv	ation Tillage
Application Timing Valor¹ (non-Cadre) Valor + Cadre		Valor ¹ (non-Cadre)	Valor + Cadre	
Preplant Burndown	XXXXXXXXXXXXXX	xxxxxxxxxxxx	Glyphosate+2,4-D	Glyphosate+2,4-D
PPI	Prowl <i>or</i> Sonalan	Prowl <i>or</i> Sonalan	xxxxxxxxxxxxx	xxxxxxxxxxxxx
PRE	Valor + (Prowl, Dual, or Sonalan)	Valor + (Prowl, Dual, or Sonalan)	Valor + (Dual, Prowl, or Sonalan)	Valor + (Prowl, Dual or Sonalan)
Early POST (1st weed flush)	paraquat + Basagran/Storm + Dual or Warrant	paraquat + Basagran/Storm + Dual or Warrant	paraquat + Basagran/Storm) + Dual or Warrant	paraquat + Basagran/Storm + Dual or Warrant
POST	Paraquat + Basagran/Storm ² + Dual or Warrant	Cadre ³ + Outlook or Warrant + 2,4-DB	Paraquat + Basagran/Storm ² + Warrant	Cadre ³ + Outlook or Warrant + 2,4-DB
Late weed escapes ⁴	2,4-DB Ultra Blazer/Cobra	2,4-DB Ultra Blazer/Cobra	2,4-DB Ultra Blazer/Cobra	2,4-DB Ultra Blazer/Cobra
		Select/Po	oast/Fusilade	

¹CADRE-FREE herbicide programs for growers who prefer not to use CADRE because of rotational cotton injury concerns.

Management of ALS-Resistant Palmer Amaranth in Peanut¹

Palmer amaranth populations exist in South Carolina that are resistant to several herbicide families including acetolactate synthase (ALS) inhibitors (i.e., Cadre, Classic, Strongarm), dinitroaniline (i.e., Prowl and Sonalan), and glyphosate (Roundup). The following table is designed to assist growers in developing an herbicide system to manage and/or prevent ALS-resistant Palmer amaranth populations in peanut.

Tillage	Preplant Burndown	Preemergence	1 st Weed Flush	POST2 (by 28d after Planting)
			paraquat + Storm ³	2,4-DB + Cobra ³
ge		Valor ³	+	or
Tillage	Glyphosate or		Dual, Outlook, or Warrant	Ultra Blazer³
Strip 7	paraquat + 2,4-D	Valor ³	paraquat + Storm ³	2,4-DB + Cobra ³
Stı		+	+	or
		Dual, Outlook, Warrant, Prowl	Outlook, or Warrant	Ultra Blazer³
Tillage	Preplant Incorporated ⁴	Preemergence	1 st Weed Flush	POST (by 28d after Planting)
Tillage	-	Preemergence	1st Weed Flush paraquat + Storm ³	
	-	Preemergence Valor ³		(by 28d after Planting)
	Incorporated ⁴	<u> </u>	paraquat + Storm ³	(by 28d after Planting) 2,4-DB + Cobra ³
	Incorporated ⁴	<u> </u>	paraquat + Storm³ +	(by 28d after Planting) 2,4-DB + Cobra ³ or
nal	Incorporated ⁴	Valor ³	paraquat + Storm³ + Dual, Outlook, or Warrant	(by 28d after Planting) 2,4-DB + Cobra ³ or Ultra Blazer ³

¹ALS-resistant (CADRE resistant) Palmer amaranth biotypes have been documented in South Carolina. A program multiple soil residual and postemergence herbicides with differing modes-of-action will be required for optimum control.

²Apply PARAQUAT + BASAGRAN or PARAQUAT + STORM up to 28 days after peanut emergence.

³Apply CADRE up to 30-35 days after peanut emergence.

⁴Please follow preharvest intervals for these treatments; consult respective herbicide labels for more details.

²CADRE and PURSUIT (ALS-inhibitors) may be tank mixed with COBRA or ULTRA BLAZER if control of other broadleaf weeds is needed. Because CADRE and PURSUIT are ALS-inhibitors, these tank mixtures are preferred over CADRE or PURSUIT alone.

³VALOR, STORM, COBRA, and ULTRA BLAZER have the same mode of action (PPO inhibitor). Do not make more than 2 applications of these herbicides per year.

⁴Use DUAL MAGNUM or OUTLOOK instead of SONALAN or PROWL if DNA-resistant Palmer amaranth biotypes are suspected and/or confirmed in your fields.

Weed Response to Soil Applied Herbicides for Peanut Weed Management¹

weea Response to Soil Applied Herb	PPI ² PRE ³ /PPI PRE ³									
	111-			I KE					I KE	
	Sonalan	Dimethamid-p	Dual Magnum	Prowl	Pursuit	Strongarm	Solicam	Valor SX	Spartan Charge	Warrant
anoda, spurred	P	P	P	P	G	FG	GE	F	G	P
barnyardgrass	Е	Е	Е	Е	F	P	Е	Е	F	E
beggarweed, Florida	G	F	PF	P	P	FG	G	GE	G	PF
bermudagrass	P	P	P	P	P	P	P	P	P	P
citronmelon	P	P	P	P	P	G	G	G	F	P
cocklebur, common	P	P	P	P	GE	GE	PF	P	FG	P
cowpea	P	P	P	P	P	P	G	PF	P	P
crabgrass	Е	Е	Е	E	F	P	GE	P	F	E
crotalaria, showy	P	P	P	P	P			G		P
croton, tropic	P	P	P	P	P	FG	G	G	G	P
crowfootgrass	Е	Е	G	E	P	P	G	P	F	G
dayflower, Benghal	P	GE	GE	P	G	G	PF	F		GE
eclipta	Р	PF	PF	P	P	GE	G	GE	G	PF
goosegrass	Е	Е	Е	E	F	P	G	P	F	E
jimsonweed	P	P	P	P	G	GE	FG	G	G	P
johnsongrass, seedling	Е	F	F	Е	G	P	GE	P	F	F
johnsongrass, rhizome	P	P	P	P	P	P	P	P	P	P
lambsquarters, common	GE	FG	F	GE	F	GE	FG	GE	E	F
morningglory, annual	P	P	P	P	G	FG	F	FG	Е	P
nutsedge, purple	P	P	P	P	G	PF	P	P	G	P
nutsedge, yellow	P	F	FG	P	FG	PF	P	P	G	FG
panicum, fall	Е	G	G	Е	PF	P	G	P	F	G
panicum, Texas	GE	P	P	GE	PF	PF	P	P	F	P
pigweed spp.	GE	GE	GE	G	Е	Е	GE	Е	GE	GE
ALS-resistant	GE	GE GE	GE GE	G P	P E	P E	GE GE	E E	GE GE	GE GE
DNA-resistant	P P		GE P				P GE			
poinsettia, wild purslane, common	GE	P G	G	P GE	E G	GE 	GE	GE	G F	P G
	E	G	G	E	G	GE	GE	GE	F	G
pusley, Florida ragweed, common	P	F	P	P	P	GE	G	GE	r P	P
redweed (chocolateweed)	P P	P	P P	P		GE	G	GE	G	P
ryegrass, annual	G	G	G	G	F	P	GE	GE	F	G
sandbur, field	E	FG	G	E		P	F	P	F	G
senna, coffee	P	P P	P	P	FG	r P	F	PF	G	P
sesbania, hemp	P P	P	P	P P	P	PF	r P	G	G	P
sicklepod	P	P	P	P	P	P	F	P	P	P
sida, prickly	P	P	F	P	GE	FG	GE	GE	G	F
signalgrass, broadleaf	G	FG	FG	G	P	P	G	P	F	FG
smartweed, Pennsylvania	P	P	P P	P	G	G	G	PF	E E	P
	P P	PF	PF	P			GE	GE	G	PF
spurge starbur, bristly	P	P	Pr P	P	 F	 E	PF	F	G	P P
velvetleaf	P P	P P	P P	P	PF	GE	GE	F	GE	P P
veiveriedi	ľ	ľ	ľ	r	ГΓ	UE	UE	r	UE	ľ

^{**}If the second control is a second control is

²PPI, Preplant Incorporated. ³PRE, Preemergence.

Preplant Incorporated Herbicides for Weed Management in Peanut

Herbicide	Rate/Ac	re Broadcast	Mode of	Preharvest	Restricted
Herbiciae	Formulation	Active Ingredient	Action	Interval	Entry Interval
Intrro	3.0-4.0 qt			70 days	12 hours
(alachlor)		3.0-4.0 lb	15		

Comments: INTRRO is a RESTRICTED USE PESTICIDE. Incorporate to a depth of 1-2 inches deep in the soil zone. Excellent control of annual grasses and small seeded broadleaves. Performance on Palmer amaranth is slightly better than PROWL. Use a minimum of 3 qt/A for control of nutsedge on coarse textured soils. Do make more than two applications per year or exceed 4.0 qt/A per season. Do not feed forage or hay from treated crop.

metolachlor (various)	1.0-1.33 pt	1.0-1.33 lb	15	90 days	24 hours
s-metolachlor (various)	1.0-1.33 pt	0.95-1.27 lb			

Comments: Controls small seeded annual grass and broadleaf weeds and may provide limited Florida beggarweed suppression. Controls or suppresses yellow nutsedge but not purple nutsedge. Incorporation with implements other than power tiller requires two passes, preferably at cross angles. Deep incorporation may reduce effectiveness. May be tank-mixed with PROWL or SONALAN for control of Texas Panicum. PPI treatments generally provide better control of nutsedge. Heavy rainfall after planting and/or non-uniform incorporation may result in crop injury expressed as delayed emergence and stunted growth of emerging plants. The generic formulations of metolachlor (PARALLEL PCS, STALWART, ME-TOO-LACHLOR) may not provide the same length of residual control as DUAL MAGNUM or EVERPREX.

Outlook 6EC	12-21 fl oz			 12 hours
(dimethenamid-p)		0.56-0.98 lb	15	

Comments: Controls small seeded annual grass and broadleaf weeds. Suppresses yellow nutsedge but not purple nutsedge. May be tank-mixed with PROWL or SONALAN for control of Texas panicum. PPI treatments generally provide better control of yellow nutsedge.

Prowl H ₂ 0 3.8CS (pendimethalin)	1.8-2.4 pt	0.75-1.0 lb	3	21 days	24 hours
Prowl 3.3EC	2.0 pt	0.95 lb			

Comments: Controls annual grasses and small-seeded broadleaf weeds. Incorporate 1-2 inches deep within 7 days of application. Incorporation with implements other than power tiller requires two passes, preferably at cross angles. Use high rate for Texas panicum or where heavy weed populations are anticipated. May be tank-mixed with OUTLOOK, DUAL, WARRANT, or PURSUIT for control of mixed infestations of annual grasses and nutsedge. Prowl can be applied immediately after planting to a freshly prepared seedbed up to 2 days after planting but before crop emergence. However, adequate incorporation in the form of 0.75" of irrigation or rainfall is needed within 48 hours for optimum activation when applied by this method. In strip-tillage production systems, the rate of PROWL should be increased to 3.0 pts/A (3.3EC) or 2.6 pts/A (3.8CS).

Preplant Incorporated Herbicides for Weed Management in Peanut (cont)

Harbicida	Rate/Ac	re Broadcast	Mode of	Preharvest	Restricted	
Herbicide	Formulation	Active Ingredient	Action	Interval	Entry Interval	
Pursuit 2AS	4.0 oz			85 days	4 hours	
(imazethapyr)		0.063 lb	2			

Comments: Controls purple and yellow nutsedge, wild poinsettia, wild radish, pigweed, burgherkin, and several other annual species. Does not control Florida beggarweed or sicklepod. *Shallow* incorporation is preferred. May be tank-mixed with DUAL, PROWL, or SONALAN for improved grass control including Texas panicum. Incorporated treatments are more persistent than preemergence or postemergence applications and are more likely to result in carryover to the subsequent rotational crop.

Sonalan HFP	2.0 pt			 24 hours
(ethafluralin)	_	0.75 lb	3	

Comments: Controls annual grasses and small-seeded broadleaf weeds. Incorporate 2-3 inches deep within 2 days of application. Incorporation with implements other than power tiller requires two passes, preferably at cross angles. May be tank-mixed with OUTLOOK or DUAL for control of yellow nutsedge. SONALAN may also be applied as a surface application to freshly prepared seedbeds but must be incorporated with a 0.5 inch of rainfall or irrigation event within 2 days after application.

Strongarm 84WDG	0.45 oz			30 days	12 hours
(diclosulam)		0.024 lb	2		

Comments: STRONGARM provides general broadleaf weed control. Incorporate into top 1-3 inches of final seedbed. Good to excellent control of many species including bristly starbur, annual morningglory, wild poinsettia, eclipta, and copperleaf. Should be tank-mixed with OUTLOOK, DUAL, SONALAN, or PROWL for grass control. Poor control of sicklepod. Control of nutsedge has been variable and inconsistent which can be improved with a tank mix of DUAL.

Chemigation for Weed Management in Peanut

Herbicide	Rate/Ac	Rate/Acre Broadcast		Preharvest	Restricted	
nerviciue	Formulation	Active Ingredient	Action	Interval	Entry Interval	
metolachlor (various)			15	90 days	24 hours	
or s-metolachlor (various)			15			
or Prowl H2O 3.8SC (pendimethalin)			3			

Prowl 3.3EC

Comments: Use at normal recommended rates. May be applied by injection through center pivot irrigation systems. Apply after planting but before crop emergence. Requires proper system calibration and safety devices (check valves, cutoff switches, etc.) to provide effective weed control and prevent environmental contamination. Accurate herbicide application through chemigation may provide superior weed control compared to conventional ground applications. Generic formulations of metolachlor (PARALLEL PCS, STALWART, ME-TOO-LACHLOR) may not provide the same length of residual control as DUAL MAGNUM.

Preemergence Herbicides for Weed Management in Peanut

Haubiaida	Rate/Ac	re Broadcast	Mode of	Preharvest	Restricted	
Herbicide	Formulation	Active Ingredient	Action	Interval	Entry Interval	
metolachlor (various)	1.0-1.33 pt	1.0-1.33 lb	15	90 days	24 hours	
s-metolachlor (various)	1.0-1.33 pt	0.95-1.27 lb				

Comments: If DUAL was used as a PPI treatment, any additional applications of DUAL should be delayed until peanuts begin emerging (at cracking). Overlapping applications of preplant incorporated followed by at-cracking treatments generally provide improved control of sicklepod, Florida beggarweed, and yellow nutsedge. Controls small seeded annual grasses and broadleaf weeds and may provide limited Florida beggarweed suppression. Controls or suppresses yellow nutsedge but not purple nutsedge. May be tank-mixed with PROWL/PENDIMAX or SONALAN for control of Texas panicum and yellow nutsedge. PPI treatments generally provide better control of yellow nutsedge. The generic formulations of metolachlor (PARALLEL PCS, STALWART, ME-TOO-LACHLOR) may not provide the same length of residual control as s-metolachlor (DUAL MAGNUM, EVERPREX). Do not apply more than 4 pt/A/year of DUAL 8E or 2.8 pt/A/year of DUAL MAGNUM or EVERPREX.

Outlook 6EC	12-21 fl oz			 12 hours
(dimethenamid-p)		0.56-0.98 lb	15	

Comments: OUTLOOK controls some small seeded annual grasses broadleaf weeds. Provides some suppression of sicklepod and Florida beggarweed. May be tank- mixed with DUAL, PROWL, or SONALAN for improved grass control including Texas panicum. Apply after planting and before crop and weeds emerge. May be used in a split application method. Preemergence treatments generally provide better broadleaf weed control/suppression. Do not exceed 21 oz/A/year of Outlook/Propel 6E.

Pursuit 2AS	4.0 oz			85 days	4 hours
(imazethapyr)		0.063 lb	2		

Comments: PURSUIT controls purple and yellow nutsedge, wild poinsettia, wild radish, pigweed, burgherkin, and several other annual species. Does not control Florida beggarweed or sicklepod. May be tank- mixed with DUAL, PROWL/PENDIMAX, or SONALAN for improved annual grass control including Texas panicum. Rainfall is needed for proper activation of PURSUIT with a surface application.

Sonalan HFP	2.0 pt			 24 hours
(ethafluralin)	2.0 pt	0.75 lb	3	21110415

Comments: SONALAN may be applied as a surface application to freshly prepared seedbeds but must be incorporated by 0.5-1.0" of rainfall or irrigation within 2 days after application. Controls annual grasses and small-seeded broadleaf weeds. May be tank-mixed with OUTLOOK or DUAL for control of yellow nutsedge.

Preemergence Herbicides for Weed Management in Peanut (cont)

Herbicide	Rate/Acre Broadcast Mode o		Mode of	Preharvest	Restricted
Hel biciue	Formulation	Active Ingredient	Action	Interval	Entry Interval
Strongarm 84WDG	0.45 oz			30 days	12 hours
(diclosulam)		0.024 lb	2		

Comments: Apply STRONGARM after planting up to cracking. STRONGARM provides good to excellent control of many species including bristly starbur, wild poinsettia, eclipta, Benghal dayflower, and annual morningglories. STRONGARM is not effective until rainfall or irrigation event of at least 0.25 to 0.5 inches has occurred. Should be tank-mixed with a grass herbicide, such DUAL, PROWL, SONALAN, OUTLOOK. Poor control of sicklepod. Nutsedge control can vary depending on weed density or environmental conditions (especially soil moisture).

Spartan Charge 3.5SL	3.0-5.0 fl oz			None	12 hours
(sulfentrazone		0.074-0.123 lb	14		
+		+			
carfentrazone)		0.008-0.014 lb	14		

Comments: Apply SPARTAN CHARGE prior to planting or up to 3 days after planting. SPARTAN CHARGE will provide postemergence activity on weeds (less than 3 inches in height) present at the time of application. Sprayer calibration and good agitation are essential with application of SPRATAN CHARGE. Avoid excessive overlap of spray swaths. Excellent control of morningglory, Palmer amaranth, lambsquarters, and yellow/purple nutsedge. Do not apply SPARTAN CHARGE after crop emergence, at cracking, or if seedling is close to the soil surface as undesirable crop response may occur. Tank mix with DUAL MAGNUM, PROWL, SONALAN, or OUTLOOK for improved grass control. Do not apply more than 7.0 fl oz/A of SPARTAN CHARGE per 12-month period. Do not apply SPARTAN CHARGE to soils classified as sands with less than 1.0% organic matter. Do not irrigate peanuts after a SPARTAN CHARGE application with water pH higher than 9. Do not irrigate peanuts during cracking. Do not feed treated peanut forage or peanut hay to livestock.

Valor SX 51WDG	3.0 oz			60 days	12 hours
(flumioxazin)		0.096 lb	14		

Comments: Apply VALOR immediately after planting but no later than 2 days after planting. Significant injury can occur if VALOR is incorporated or applied 3 or more days after planting. Plant peanuts at least 1.5" deep. DO NOT irrigate when peanuts are cracking. Rainfall or irrigation at cracking will cause temporary crop injury that should not result in reduced yields if applied according to the label. VALOR will provide good to excellent control of many broadleaf weeds including Florida beggarweed, *ALS-Resistant Palmer amaranth*, and tropic croton. VALOR will not control annual/perennial grasses, sicklepod, nutsedge, and cocklebur. VALOR can be tank-mixed with PROWL, SONALAN, DUAL MAGNUM, or OUTLOOK. Can also be used in strip-tillage peanut production systems in combination with glyphosate or paraquat to improve burndown control plus residual. Be sure to completely clean spray equipment THE SAME DAY OF USE as directed on the herbicide label. Do not let VALOR sit in the tank overnight.

Warrant 3ME	1.25-2.0 qt			90 days	12 hours
(acetochlor)		1.125-1.5 lb	15		

Comments: WARRANT provides residual control of small seeded broadleaves (including ALS-resistant Palmer amaranth) and grasses. Apply after planting but before weeds germinate. The optimum rate of WARRANT is 3 pt/A. Do not exceed 4.0 qt/A of WARRANT per season. Tank mix with GLYPHOSATE or PARAQUAT to control weeds that have germinated since planting. Environmental conditions that follow application of WARRANT including cold, wet soils or saturated conditions from excessive rain may result in crop injury. WARRANT applied preemergence to peanut may be tank mixed with PROWL, SONALAN, STRONGARM, TREFLAN, or VALOR.

Weed Response to Postemeraence Herbicides for Peanut Weed Management¹

Weed Response to Postemerg	ence	<u>Herb</u>	icide.	s for	Pear	nut V	Need	<u>l Mai</u>	nage	<u>ment</u>	1			
	Paraquat	Paraquat + Storm	Paraquat + Basagran	Basagran	Cadre	Classic	Cobra	Fusilade DX	Poast/Poast Plus	Pursuit	Select/MAX	Storm	Ultra Blazer	2,4-DB
anoda, spurred	P	G	FG	G	G	F	F	P	P	F	P	F	P	P
barnyardgrass	G	G	G	P	G	P	G	GE	GE	G	GE	G	G	P
beggarweed, Florida	GE	GE	GE	P	FG	FG	PF	P	P	P	P	P	P	P
bermudagrass	P	P	Р	P	P	P	P	G	FG	P	G	Р	Р	P
citromelon	F	G	F	P	G	P	G	P	P	P	P	F	F	G
cocklebur, common	G	GE	G	Е	Е	Е	GE	P	P	Е	P	GE	G	GE
cowpea	FG	F	F	Р	PF	F	PF	P	P	P	Р	PF	PF	PF
crabgrass	FG	FG	FG	P	G	P	P	G	GE	PF	GE	P	P	P
crotalaria, showy	F	FG	F	P	F		Е	P	P	F	P	GE	Е	F
croton, tropic	Р	G	Р	P	P	Р	G	P	P	P	Р	GE	G	Р
crowfootgrass	G	G	G	P	G	P	P	FG	FG	P	G	P	P	P
dayflower, Benghal	G	G	G	G	FG	F		P	P	FG	P	F	P	P
eclipta	PF	FG	F	G	PF	Р	FG	P	P	P	Р	G	FG	Р
goosegrass	FG	FG	FG	P	F	P	P	G	G	P	G	P	P	P
jimsonweed	P	F	Е	Е	Е	GE	GE	P	P	FG	P	Е	Е	G
johnsongrass, seedling	G	G	G	Р	FG	Р	Р	GE	GE	GE	GE	Р	P	P
johnsongrass, rhizome	P	P	P	P	FG	P	P	GE	FG	G	G	P	P	P
lambsquarters, common	F	FG	F	F	PF	P	P	P	P	P	P	G	G	F
morningglory, annual	P	F	FG	F	G	G	G	P	P	G	P	G	GE	G
nutsedge, purple	PF	F	F	P	GE	PF	P	P	P	G	P	P	P	P
nutsedge, yellow	PF	FG	FG	G	GE	G	P	P	P	FG	P	F	P	P
panicum, fall	G	G	G	P	G	Р	Р	GE	GE	F	Е	Р	F	P
panicum, Texas	GE	GE	GE	P	FG	P	P	G	GE	PF	GE	P	P	P
pigweed spp. ALS-resistant	F F	GE GE	FG FG	P P	E P	F P	E E	P P	P P	E P	P P	GE GE	E E	F F
poinsettia, wild	F	G	GE	P	Е	Р	GE	P	P	PF	Р	G	GE	P
purslane, common	G	G	G	G	PF	P	Е	P	P	PF	P	GE	G	G
pusley, Florida	P	P	P	P	P	F	G	P	P	P	P	Е	Е	P
ragweed, common	PF	G	F	F	F	G	Е	P	Р	Р	Р	GE	Е	F
sandbur, field	F	FG	FG	P	G	P	PF	G	G		G	P	P	P
senna, coffee	F	Е	Е	G	G	P	FG	P	P	F	P	G	Е	F
sesbania, hemp	F	G	FG	P	P	Е	G	P	P	P	P	Е	E	P
sicklepod	GE	GE	G	P	GE	G	P	P	P	P	P	P	P	F
sida, prickly	F	G	G	G	G	P	G	P	P	PF	P	G	P	P
signalgrass, broadleaf	G	G	G	P	G	P	PF	G	GE	G	GE	P	P	P
smartweed, Pennsylvania	GE	G	G	GE	FG	P	GE	P	P	GE	P	GE	GE	P
starbur, bristly	PF	FG	F	G	F	G	GE	P	P	PF	P	G	G	PF
velvetleaf	F	FG	G	G	G	GE	G	P	P	PF	P	FG	PF	P
	1					<u> </u>		<u> </u>			<u> </u>			

¹Key to Response Ratings: E = excellent control, 90% or better; G = good control, 80 to 90%; F = fair control, 70 to 80%; P = poor control, less than 70% control; --- = Insufficient Data.

Early Postemergence Herbicides for Weed Management in Peanut (cont)

Herbicide	Rate/A	cre Broadcast	Mode of	Preharvest	Restricted Entry	
nerbicide	Formulation Act	Active Ingredient	Action	Interval	Interval	
Pursuit 2AS	4.0 fl oz			85 days	4 hours	
(imazethapyr)		0.063 lb	2			

Comments: PURSUIT provides effective control of nutsedge, wild poinsettia, wild radish, bristly starbur, prickly sida, and several other annual species. Weed size is especially critical for effective control of nutsedge, bristly starbur, and prickly sida. If weeds are emerged, NIS or COC should be included. May be tank-mixed with GRAMOXONE or 2,4-DB for broader spectrum control of emerged weeds. Do not graze or feed treated peanut forage, vines, hay, or straw to livestock.

Paraquat 2S	8.0-16.0 fl oz	0.125-0.25 lb	22	None	12 hours
Paraquat 3S	5.4-10.8 fl oz	0.127-0.25 lb			

Comments: PARAQUAT is a RESTRICTED USE PESTICIDE. Provides effective contact control of sicklepod, morningglory, Florida beggarweed, Texas panicum, and many other problem weeds. When used alone, paraquat is not effective on smallflower morningglory, prickly sida, wild radish, or tropic croton. Apply anytime up to 28 days after ground crack. GRAMOXONE may be tank mixed with DUAL MAGNUM, PURSUIT, BASAGRAN, 2,4-DB, or STORM. Include NIS at 1 qt per 100 gal spray solution with all paraquat treatments (except DUAL MAGNUM tank mixes). Do not make more than 2 applications per season. Do not apply a total of more than 10.8 oz/A per year (PARAZONE/FIRESTORM) or 16.0 oz/A per year (GRAMOXONE SL). Peanut foliage injury is usually temporary. Conditions of high humidity, wet foliage, and/or wet soils can result in greater foliage burn. Thrips injury retards crop recovery. The success of early postemergence sprays can be greatly improved by 1) applying in a minimum spray volume of 15 GPA; 2) using spray nozzles that produce small droplets; 3) decreasing ground speed; and 4) using lower spray pressures (30 PSI). Rainfast interval is 30 minutes.

Paraquat 2S	8.0-16.0 fl oz	0.125-0.25 lb		None	12 hours
			22		
Paraquat 3S	5.4-10.8 fl oz	0.127-0.25 lb			
+	+	+			
Basagran 4.0 S	1.0 pt	0.5 lb		50 days	48 hours
(bentazon)	•			·	

Comments: GRAMOXONE is a RESTRICTED USE PESTICIDE. Provides effective, broad-spectrum early season weed control. Provides some suppression of yellow nutsedge. Generally, reduces peanut injury compared to other paraquat treatments. The lower rate of BASAGRAN (0.5 pt/A) is usually sufficient to reduce peanut foliar burn and provide control of smallflower morningglory. The higher rate of BASAGRAN (1.0 pt/A) is necessary for control of weeds such as bristly starbur and prickly sida. Apply anytime up to 28 days after ground crack. Include NIS at 1 qt per 100 gal spray solution with all paraquat treatments. The success of early postemergence sprays can be greatly improved by 1) applying herbicides in a minimum spray volume of 15 GPA; 2) using spray nozzles that produce small droplets; 3) decreasing ground speed; and 4) using lower spray pressures (30 PSI). DUAL MAGNUM (or generic metolachlors) or WARRANT can be used in combination with this treatment to provide residual control of pigweed. A NIS is **not** recommended if DUAL MAGNUM or generic metolachlors are tank mixed with GRAMOXONE + BASAGRAN. **Rainfast interval is 4 hours.**

Early Postemergence Herbicides	for Weed Management in Peanut (d	cont)
2011 19 1 000011101 8011100 1101 81010100	,	,,,,,

Mankisida	Rate/Ac	cre Broadcast	Mode of	Preharvest	Restricted Entry Interval	
Herbicide	Formulation	Active Ingredient	Action	Interval		
Paraquat 2S	8.0-16.0 fl oz	0.125-0.25 lb	22	None	12 hours	
Paraquat 3S + Storm 4EC (bentazon	5.4-10.8 fl oz + 1.0-1.5 pt	0.127-0.25 lb + 0.33-0.5 lb +	6	75 days	48 hours	
+ acifluorfen)		0.17-0.25 lb	14			

Comments: GRAMOXONE is a RESTRICTED USE PESTICIDE. Provides effective, broad-spectrum early season weed control. Provides some suppression of yellow nutsedge. The tank mix of DUAL MAGNUM/EVERPREX/OUTLOOK improves contact activity and provides residual weed suppression/control but could result in increased crop response. Apply anytime up to 28 days after cracking. Include NIS at 1 qt/100 gal spray solution with all *paraquat* tank mixtures (Except for *s-metolachlor* tank mixes). The success of early postemergence sprays can be greatly improved by 1) applying herbicides in a minimum spray volume of 15 GPA; 2) using flat fan nozzles; 3) decreasing ground speed; and 4) using lower spray pressures (30 PSI). DUAL MAGNUM/EVERPREX (or generic *metolachlor*) or WARRANT can be used in combination with this treatment to provide residual control of pigweed. A NIS is not recommended if DUAL MAGNUM/EVERPREX or generic *metolachlors* are used with GRAMOXONE + STORM. **Rainfast interval is 4 hours.**

Paraquat 2S	8.0-16.0 fl oz			None	12 hours
		0.125-0.25 lb	22		
paraquat 3S	5.4-10.8 fl oz				
+	+	+			
Pursuit 2AS				85 days	4 hours
(imazethapyr)	4.0 fl oz	0.063 lb	2		

Comments: GRAMOXONE is a RESTRICTED USE PESTICIDE. Provides effective, broad-spectrum early season weed control. Provides some suppression of yellow nutsedge. Apply anytime up to 28 days after ground crack. Include NIS at 1 qt/100 gal spray solution with all PARAQUAT treatments. The success of "at-crack" sprays can be greatly improved by 1) applying herbicides in a minimum spray volume of 15 GPA; 2) using spray nozzles that produce small droplets; 3) decreasing ground speed; and 4) using lower spray pressures (30 PSI). DUAL MAGNUM (or generic *metolachlor*) or WARRANT can be used in combination with this treatment to provide residual control of pigweed. A NIS is not recommended if *s-metolachlor* is tank mixed with *paraquat* + PURSUIT. **Rainfast interval is 4 hours.**

metolachlor (Stalwart, Parallel PCS, Me-Too Lachlor)	1.0-1.33 pt	1.0-1.33 lb	15	90 days	24 hours
s-metolachlor (Dual Magnum 7.62EC, EverpreX 7.62EC)	1.0-1.33 pt	0.95-1.27 lb			

Comments: At-crack early postemergence applications provide more consistent control of non-emerged broadleaf weeds including Palmer amaranth, crabgrass, and Florida pusley. Apply DUAL MAGNUM/EVERPREX at 1.33 to 2.0 pt/a for improved suppression of Florida beggarweed. May be tank-mixed with PARAQUAT treatments for improved contact activity and for suppression/control of problem broadleaf weeds and nutsedge. May also be tank-mixed with BASAGRAN, BASAGRAN + 2,4-DB, or STORM. DO NOT USE DUAL II MAGNUM OR CINCH FORMULATIONS AFTER PEANUT EMERGENCE. Do apply more than 2.67 pts/A/season of PARALLEL PCS, STALWART, ME-TOO-LACHLOR or 2.67 pts/A/season of DUAL MAGNUM or EVERPREX. The generic formulations of metolachlor (PARALLEL, PARALLEL PCS, STALWART, ME-TOO-LACHLOR) have not provided the same length of residual control of certain weeds as similar rates of s-metolachlor containing herbicides, such as DUAL MAGNUM or EVERPREX. Do not graze or feed peanut forage or fodder to livestock for 30 days following application.

Postemergence Herbicides for Weed Management in Peanut (cont)

Herbicide	Rate/Ac	cre Broadcast	Mode of Preharvest		Restricted
	Formulation	Active Ingredient	Action	Interval	Entry Interval
Basagran 4S (bentazon)	1.5-2.0 pt	0.75-1.0 lb	6	12 days	48 hours

Comments: Apply BASAGRAN from cracking through pegging for postemergence control of yellow nutsedge, cocklebur, bristly starbur, smallflower morningglory, prickly sida, and other small broadleaf weeds. Treat when weeds are small and actively growing. Adjust rate according to weed size as noted on label. Two applications may be required for control of yellow nutsedge. For yellow nutsedge, include crop oil concentrate at 1 qt/A. Infurrow treatments of insecticides and nematicides may predispose peanuts to injury from BASAGRAN. Do not graze treated peanut fields for at least 50 days after last BASAGRAN application. BASAGRAN may be tank mixed with CADRE, HEADLINE SC, OUTLOOK, POAST, PRIAXOR, PURSUIT, 2,4-DB (amine formulation only), COBRA, GRAMOXONE, ULTRA BLAZER. Do not include UAN solution or AMS with the tank mix of BASAGRAN, POAST, and ULTRA BLAZER. Rainfast interval is 4 hours.

Cadre 2AS	4.0 fl oz		2	90 days	12 hours
(imazapic)		0.063 lb			

Impose 2AS

Comments: CADRE provides excellent control of many broadleaf and grass weeds and both purple and yellow nutsedge. Add a NIS (1 qt per 100 gal of spray solution) or COC (1 qt/A) to the spray mixture. Apply as an early postemergence treatment when weeds are less than 2-3 inches in height. Under conditions of heavy weed pressure, applications of Cadre 10-14 days following an at-cracking treatment (*paraquat* combination) has resulted in superior weed control. May be tank mixed with 2,4-DB for enhanced morningglory and sicklepod control. Tank mixing PARAQUAT with CADRE may result in increased peanut injury. Use of BASAGRAN in combination with CADRE may result in reduced weed control. Do not tank-mix CADRE with a postemergence grass herbicides. **Rainfast interval is 3 hours.**

Classic 25DF	0.5 oz			45 days	12 hours
(chlorimuron)		0.008 lb	2		

Comments: Apply CLASSIC 60 days after planting for mid-season Florida beggarweed, sicklepod, and bristly starbur control or suppression. Under favorable conditions--good soil moisture, moderate temperatures, and high relative humidity. Avoid applications during periods of drought/heat stress because of potential for poor weed control and crop injury. Applications of CLASSIC may not provide acceptable control of Florida beggarweed that has escaped control or is regrowing after a previous application of CADRE. Include nonionic surfactant at 1 qt/100 gals spray solution with all CLASSIC applications. Addition of ammonium sulfate (2 lb/A) or feed grade urea (2 gal/A) improves activity on bristly starbur. APPLICATIONS OF CLASSIC APPLIED FROM 60 DAYS AFTER CROP EMERGENCE TO 45 DAYS BEFORE HARVEST MAY CAUSE AN INCREASE IN TSWV SYMPTOMS. Temporary yellowing of peanut foliage and reduction of canopy growth may occur. Can be tank-mixed with BRAVO or 2,4-DB. However, combinations of CLASSIC + 2,4-DB result in significantly more foliar crop injury compared to CLASSIC alone. Do not use CLASSIC on Spanish or Georgia-06G peanut varieties. Do not use CLASSIC with the combination of Classic + 2,4-DB on Southern Runner. Do not tank-mix CLASSIC with elemental sulfur. Do not graze treated field or harvest for forage or hay. Rainfast interval is 1 hour.

Cobra 2EC	12.5 oz			45 days	12 hours
(lactofen)		0.20 lb	14		

Comments: Apply COBRA after peanuts reach the 6th true leaf growth stage. Use a COC at 1% v/v (1 gal/100 gals). Provides good control of small, actively growing pigweeds, morningglories, sicklepod, ragweed, copperleaf, wild poinsettia, and eclipta. COBRA can be tank-mixed with BASAGRAN, CADRE, PURSUIT, CLASSIC, DUAL MAGNUM, INTRRO, OUTLOOK, SELECTMAX, and 2,4-DB. Do not exceed 25 fl oz/A of COBRA per season. Do not make sequential applications of COBRA within 14 days of the first application. Do not make more than two COBRA applications per season. Do use treated peanut foliage and vines for feed or forage. **Rainfast interval is 30 minutes.**

Postemergence Herbicides for Weed Management in Peanut (cont)

Herbicide	Rate/A	cre Broadcast	Mode of	Preharvest	Restricted
	Formulation	Active Ingredient	Action	Interval	Entry Interval
Fusilade DX 2EC	8.0-24.0 fl oz			40 days	12 hours
(fluazifop-p-butyl)		0.125-0.375 lb	1		

Comments: For the control of annual and perennial grass weeds. Do not apply more than 48 oz/A/season. Do not apply more than 24 oz/A/application. Wait a minimum of 14 days between applications. Use a NIS at 1 qt or COC at 1 gal per 100 gal of spray solution. FUSILADE DX also has some activity on bristly starbur. Do not feed treated plants to livestock or harvest for livestock feed. **Rainfast interval is 1 hour.**

Poast 1.5EC	1.0-1.5 pt			40 days	12 hours
(sethoxydim)	•	0.19-0.28 lb	1	·	

Poast Plus 1.0EC 1.5-2.25 pt

Comments: For control of annual and perennial grasses. Apply when annual grasses are small (1-6 inches) and actively growing. Under favorable conditions, large Texas panicum can be controlled. For perennial grass control, two applications are usually required for satisfactory control. Always POAST with 1 qt/A COC. Tank-mixtures with other broadleaf herbicides, such as 2,4-DB, STORM, BLAZER, or BASAGRAN may reduce grass control. Do not apply foliar sulfur 14 days before or after application to minimize risk of peanut foliage burn. Reduced spray volumes (10 GPA) may improve grass control. Do not allow livestock to graze or be fed treated vines. **Rainfast interval is 1 hour.**

Pursuit 2AS	4.0 fl oz	0.063 lb	2	85 days	4 hours
(imazethapyr)					

Comments: Generally, PURSUIT should be used early postemergence when weeds are extremely small. Controls pigweeds, morningglories, bristly starbur, cocklebur, and spurge. Compared to PPI, PRE, and At Crack/Early POST treatments, PURSUIT POST applications are weak on nutsedge, Florida pusley, Texas panicum, and goosegrass. PURSUIT may be tank-mixed or used in sequence with herbicides approved for use in peanut. Postemergence control of escaped wild poinsettia is greatly enhanced in combination with PARAQUAT. Do not graze or feed treated peanut forage, vines, hay, or straw to liverstock. **Rainfast interval is 1 hour.**

Select 2EC	6.0-16.0 fl oz	_		40 days	24 hours
(clethodim)		0.094-0.25 lb	1		
Select MAX 0.97EC	9.0-16.0 fl oz				

Comments: For control of annual and perennial grasses. Apply SELECT/SELECT MAX when grasses are small (<6 inches) and actively growing. Under favorable conditions, large Texas panicum and bermudagrass can be effectively controlled. Heavy bermudagrass pressure or larger Texas panicum will require a 2nd application. When tank-mixing with a broadleaf herbicide or controlling perennial grasses, increase rates (8-16 ozs/A-SELECT; 16-32 oz/A-SELECT MAX). Do not apply more than 32 oz/A/year (SELECT) or 64 oz/A/year (SELECT MAX). Always apply with a COC at 1% v/v (SELECT/ARROW). A NIS (0.25% v/v) can be used with SELECT MAX to reduce crop injury potential but may reduce grass control. Apply SELECT at 16-32 fl oz/A or SELECT MAX at 32-64 fl oz/A for suppression of annual and perennial grasses exceeding recommended heights to enhance harvest efficiency. May be tank-mixed with BASAGRAN, BLAZER, STORM, ORTHENE, DANITOL, or FOLICUR. Do not tank-mix with chlorothalonil products or reduced grass control can occur. Rainfast interval is 1 hour.

Storm 4S	1.5 pt			75 days	48 hours
(bentazon		0.5	6		
+		+			
acifluorfen)		0.25 lb	14		

Comments: STORM controls actively growing (<4 inches) annual morningglories, sicklepod, Palmer amaranth, cocklebur, prickly sida, ragweed, eclipta, tropic croton, and several other broadleaf weeds with less injury than BLAZER alone. Do not make a sequential application of ULTRA BLAZER or STORM within 15 days following the initial application of STORM. Include NIS or COC. STORM may be tank mixed with 2,4-DB and PARAQUAT. Do not graze or feed treated peanut forage, vines, hay, or straw to liverstock. **Rainfast interval is 4 hours.**

Postemergence Herbicides for Weed Management in Peanut (cont)

Herbicide	Rate/Ac	Rate/Acre Broadcast N		Preharvest	Restricted
	Formulation	Active Ingredient	Action	Interval	Entry Interval
Strongarm 84WDG	0.45 oz			30 days	12 hours
(diclosulam)		0.024 lb	2		

Comments: Apply STRONGARM from cracking to the initiation of flowering (bud stage), but no later than 30 days after planting. The optimum growth stage to apply STRONGARM for Benghal dayflower control is at the 1- to 2-leaf growth stage and actively growing. Add a non-ionic surfactant at 1 qt per 100 gal of spray solution for optimum activity. STRONGARM maybe tank mixed with other postemergence herbicides labeled for peanut. Do not apply more 0.45 oz/A of STRONGARM from all use patterns (preemergence, preplant incorporated, and postemergence applications) per season. STRONGARM may cause temporary yellowing or chlorosis of peanut foliage after application and symptoms will vary according to environmental and crop growth factors.

 Ultra Blazer 2S
 0.5-1.5 pt
 75 days
 48 hours

 (acifluorfen)
 0.125-0.38 lb
 14

Comments: ULTRA BLAZER provides control of morningglories, tropic croton, wild radish, and wild poinsettia. Adjust use rate according to weed size and species as noted on the label. Use 1.0 pt/A or less for control of highly sensitive species, such as hemp sesbania and showy crotalaria. Slight to moderate peanut foliage burn may result. Do not apply more than 2 pt/A per season as a postemergence treatment. Apply with NIS at 1 qt/100 gal spray solution (0.25% v/v). Allow a minimum of 15 days between sequential applications. May be tank-mixed with 2,4-DB (1 pt/A). ULTRA BLAZER + 2,4-DB tank mixture is generally more injurious to peanuts than either product alone. May be tank-mixed with BASAGRAN for control of broadleaf weeds such as morningglories, cocklebur, and prickly sida. Do not use treated peanut vines for feed or forage. **Rainfast interval is 4 hours.**

Warrant 3ME 1.25-2.0 qt 90 days 12 hours (acetochlor) 1.125-1.5 lb 15

Comments: WARRANT provides residual control of small seeded broadleaves (including ALS-resistant Palmer amaranth) and grasses. Apply after crop emergence up to right before flowering but before weeds germinate. The optimum rate of WARRANT is 3 pt/A. Do not exceed 4.0 qt/A of WARRANT per season. Allow at least 7 days between sequential applications. WARRANT may be tank mixed with GRAMOXONE, FIRESTORM, PARAZONE, CADRE, COBRA, PARAQUAT, STORM, ULTRA BLAZER, or 2,4-DB to expand spectrum of weed control or for control of emerged weeds at time of application. Environmental conditions that follow application of WARRANT including cold, wet soils or saturated conditions from excessive rain may result in crop injury.

 Zidua 0.85WG
 1.5-2.1 oz
 None
 12 hours

 (pyroxasulfone)
 0.080-0.112 lb
 15

Comments: Apply ZIDUA to peanuts from at-cracking to the 1st trifoliate growth stage through pod formation for residual control of weeds germinating after application. Tank mix partners include, but are not limited to, BASAGRAN, CADRE, OUTLOOK, POAST, PROWL H2O, PURSUIT, and/or PARAQUAT. ZIDUA may be tank mixed or applied sequentially with fungicide and/or insecticide products labeled for peanuts. If an additional application of ZIDUA is needed during the growing season, then the maximum combined rates from all applications can not exceed 5.0 oz/A per season. Sequential applications need to be separated by at least 14 days.

2,4-DB 1.75S 14-28 fl oz 0.19-0.38 lb 4 45-60 days* 48 hours 2,4-DB 2.0S 13-26 fl oz 0.20-0.40 lb

Comments: Apply 2,4-DB as an over-the-top treatment for broadleaf weed control. Use rates and application timing varies by specific product label. For control of annual morningglories, sicklepod, prickly sida, cocklebur, and hemp sesbania, apply 2,4-DB when weeds are less than 4 inches in height. A second application may be necessary, but do not make more than 2 applications per season. Do not apply if peanuts are under drought stress. 2,4-DB may be applied from 2 weeks after planting up to 12 weeks after planting. 2,4-DB may be tank mixed with fungicides labeled for peanuts. Do not tank-mix with postemergence grass herbicides. Do not feed treated peanut vines or peanut hay to livestock. *Refer to product label for specific preharvest interval. **Rainfast interval is 1 hour.**

Non-Selective Applicator for Peanut

Herbicide	Rate/Acre Broadcast		Mode of	Preharvest	Restricted
	Formulation	Active Ingredient	Action	Interval	Entry Interval
Paraquat 2S	40-50% solution		22	15 days	12 hours

Paraquat 3S 33% solution

Comments: PARAQUAT is a RESTRICTED USE PESTICIDE. Mix 1 part PARAQUAT 2S with 1 to 1.5 parts water to prepare a 40-50% solution. Mix 1 part PARAQUAT 3S with 2 parts water to prepare a 33% solution. Add non-ionic surfactant at 0.25% v/v of the finished volume. Set equipment for an application rate of 2 pt/A of the herbicide:water mixture. Apply through a non-selective applicator, such as recirculating rope or carpet roller, for suppression and/or control of ALS-resistant Palmer amaranth and/or to prevent seed production (application must be made before appearance of seed heads). Make application when target weed(s) have a sufficient height differential with the peanut canopy and set equipment to minimize dripping. Low ground speed (5 mph or less) enhances coverage and activity of PARAQUAT. Do not exceed 0.5 lb ai/A (1 qt/A) total for the entire growing season from all PARAQUAT applications. Do not allow livestock to graze in treated areas. Do not feed hay or threshings from treated fields to livestock. **Rainfast interval is 30 minutes**.

Harvest Aids for Peanut

Herbicide	Rate/Ac	cre Broadcast	Mode of	Preharvest	Restricted
	Formulation	Active Ingredient	Action	Interval	Entry Interval
Aim 2EC	1.0-2.0 oz			7 days	12 hours
(carfentrazone)		0.016-0.031 lb	14		

Comments: Apply AIM for late-season desiccation/defoliation of troublesome broadleaf weeds present at harvest. AIM is less effective on smallflower morningglory. Use in combination with either a NIS (0.25% v/v) or COC (1% v/v). Coverage is essential for satisfactory performance. AIM may cause peanut leaf spotting or burning. Use at least 15 GPA for optimum results. Do not graze or feed treated peanut hay to livestock. Only 1 application per season is permitted. Rain-free period is 6 to 8 hours.

Benghal Dayflower Herbicide Programs in Peanut

Program 1

- a) Preemergence **Immediately After Planting (before BENGHAL DAYFLOWER is emerged):** Apply Valor @ 3 oz/A + Dual Magnum or generic metolachlor (Stalwart, Parallel PCS, Me-Too-Lachlor) @ 1 pt/A or Warrant @ 3 pt/A, **followed by:**
- b) **Postemergence application when BENGHAL DAYFLOWER is 1-2" tall:** Apply Cadre/Impose 2L @ 4 oz/A + Dual Magnum or generic metolachlor (Stalwart, Parallel PCS, Me-Too-Lachlor) @ 1pt/A.

Program 2

a) Early Postemergence (before 28 days after peanut cracking): Apply Gramoxone SL@ 12 oz/A or Firestorm/Parazone @ 8 oz/A + Storm at 1 pt/A + Dual Magnum or other generic metolachlor product @ 1 pt/A or Warrant @ 3 pt/A,

followed by:

- b) **POST (2-3 weeks after at-crack spray, but before BENGHAL DAYFLOWER is 1-2" tall)):** Apply Cadre @ 4 oz/A + Dual Magnum or generic metolachlor (Stalwart, Parallel PCS, Me-Too-Lachlor) @ 1 pt/A.
- *When using Dual Magnum or generic metolachlor POST in combination with Cadre/Impose, Gramoxone/Firestorm, or Strongarm, additional spray adjuvants (NIS, COC) are not necessary.

Application Timing and Growth Stages for Grass Herbicides in Peanut

Application Timing and	di owin stages je	or druss herb	iciues ili i eui	lui	
	Fusilade DX	Poast	Poast Plus	Select	Select Max
broadleaf signalgrass	12 oz	1.0 pt	1.5 pt	6-8 oz	9-16 oz
	(2-4")	(up to 8")	(up to 8")	(2-6")	(2-6")
crabgrass	12 oz	1.0 pt	1.5 pt	6-8 oz	9-16 oz
	(1-2")	(up to 6")	(up to 6")	(2-6")	(2-6")
crowfootgrass				6-8 oz	9-16 oz
				(2-6")	(2-6")
sandbur	12 oz	1.25 pt	1.875 pt	6-8 oz	9-16 oz
	(2-4")	(up to 3')	(up to 3")	(2-6")	(2-6")
goosegrass	8 oz	1.0 pt	1.5 pt	6-8 oz	9-16 oz
	(2-4")	(up to 6")	(up to 6")	(2-6")	(2-6")
fall panicum	12 oz	1.0 pt	1.5 pt	6-8 oz	9-16 oz
	(2-6")	(up to 8")	(up to 8")	(2-8")	(2-8")
Texas panicum	12 oz	1.0 pt	1.5 pt	6-8 oz	9-16 oz
	(2-8")	(up to 8")	(up to 8")	(2-6")	(2-6")
Johnsograss (rhizome)	12-24 oz (1st)	1.5 pt (1st)	2.25 pt (1st)	8-16 oz (1st)	12-32 oz
	(8-18")	(up to 25")	(up to 25")	(12-24")	(1st) (12-24")
	8-24 oz (2 nd)	1.0 pt (2 nd)	1.5 pt (2 nd)	6-8 oz (2 nd)	9-24 oz (2 nd)
	(6-12")	(up to 12")	(up to 12")	(6-18")	(6-18")
bermudagrass	12-24 oz (1st)	1.5 pt (1st)	2.25 pt (1st)	8-16 oz (1st)	12-32 oz (1st
	(4-8"	(up to 6"	(up to 6"	(3-6"	app)
	runners)	stolon)	stolon	runners)	(3-6" runners)
	8-24 oz (2 nd)	1.0 pt (2 nd)	1.5 pt (2 nd)	8-16 oz (2 nd)	12-32 oz (2 nd)
	(4-8"	(up to 4"	(up to 4"	(3-6"	(3-6" runners)
	runners)	stolon)	stolon	runners	
= no information provided	on the label.				

PEANUT INSECT MANAGEMENT

Dan Anco, Extension Peanut Specialist

See the following tables for insect control recommendations, active ingredient concentrations and use precautions. In many cases, controlling peanut volunteers in rotation years helps prevent insect population buildup and damage in the following year.

Thrips cause serious crop stunting and yield loss from both direct feeding and virus transmission (tomato spotted wilt). All commercial peanuts planted in S. C. should be treated at planting with a preventative in-furrow insecticide (Thimet 20G). Admire Pro in-furrow (10 fl oz) can also be used for thrips control; however, since Admire Pro often <u>increases</u> virus, it benefits from being paired with highly virus-resistant varieties (e.g., Bailey, Sullivan, TifNV-High O/L). Immediate foliar application of Orthene is recommended if in-furrow treatment fails to prevent thrips stunting.

Potato leafhopper feeding causes peanut leaflets to turn yellow at the tip in a V-shaped pattern (hopperburn). This chlorotic symptom is often confused with nutrient deficiency. Hopperburn typically begins on field borders. If 15 to 20% of the entire field becomes affected and adults are still present, treat by mixing a recommended insecticide in with the next fungicide application. Bailey, Sugg, Sullivan and Wynne are particularly susceptible.

Threecornered alfalfa hoppers are green, wedge-shaped insects that feed by piercing peanut laterals, stems, and leaf petioles. The circular feeding pattern forms a girdle around the stem which blocks the flow of plant sugars. Girdles may cause the affected branch of the plant to wilt and even snap off if bent. Plants often put out above-ground (adventitious) roots at the wound site on lower stems. In SC, girdling activity increases significantly in July. The risk of economic injury is apparently greater on runner types with small plant size. Pyrethroid insecticides are effective against hoppers, but these can flare secondary pest problems like spider mites that can be more damaging.

Soil Insects:

Lesser cornstalk borers attack pods, pegs, lateral stems and the crown at the soil line during extended drought stress. Fields with lighter soils are particularly vulnerable. In addition to losses from direct injury, LCB damage is associated with increased white mold and aflatoxin levels due to the wounds it causes. Rapid canopy closure and reduced soil temperatures lower LCB risk. Irrigation is the best defense against lesser cornstalk borer. Granular Lorsban (13 lb/A) can be applied at pod set (about 50 – 55 DAP) to high risk fields (sandy soils under drought stress). About 1/4" rain/irrigation is needed within 10 days of application for Lorsban to be effective. Lorsban also reduces pod damage from wireworm, burrower bugs, and southern corn rootworm feeding. Unfortunately, Lorsban kills predatory insects and causes outbreaks of corn earworm, granulate cutworm and spider mites under drought stress later in the season. Late fall tillage before planting covers can help reduce but will not eliminate LCB winter survival. LCB damage is typically less severe under reduced-tillage.

Burrower bugs primarily attack reduced-tillage peanut fields under drought stress. These are essentially underground stink bugs which feed directly on kernels by piercing pods with their needle-like mouthparts. In addition to direct yield and grade loss (reduced kernel weight), burrower bug damage can lead to Seg. II loads and increased aflatoxin levels (Seg. III). Irrigation is also the best defense against burrower bug injury. Late fall tillage can help reduce but will not eliminate burrower bug winter survival. Lorsban application can significantly reduce burrower bug damage but must be applied preventatively (July). Lorsban is not routinely recommended for managing burrower bug (see LCB comments above about associated outbreaks).

Wireworms are immature or larval stages of click beetles that commonly feed on peanut pods. Although wireworms are capable of causing significant injury, thus far economic damage to peanut has been minimal under S. C. conditions. The only practical treatment for wireworms is preventative Lorsban application.

Southern corn rootworm is the immature stage of the eleven-spotted cucumber beetle. This worm tunnels into peanut pods under high soil moisture conditions, usually in more organic soils such as found in bottom areas, particularly under irrigation. Rootworm injury has been a relatively minor concern thus far under S. C. conditions.

Foliage Caterpillars:

Corn earworm is the most common foliage feeding insect on peanuts. Corn earworms usually appear in peanut fields during the last week of July or first week of August after the moths emerge from corn fields. Corn earworms initially feed in plant terminals, then blooms, older leaves and pegs as they mature. It is difficult to separate corn earworm from tobacco budworm with the naked eye; several non-pyrethroid products are effective on both.

Fall armyworms are not usually an economic problem on peanut, but they can occur in very high numbers during outbreak years. Infestations typically occur in mid-August, a couple weeks after corn earworms first appear.

Granulate cutworm can defoliate small plants in June and can also be a problem late in August where Lorsban was previously used because Lorsban kills fire ants and other predators. Granulate cutworms have distinctive Chevron or "sergeant stripe" markings along the back. Granulate cutworms initially feed on blooms, then leaves, pegs and pods as they mature. During the day cutworms can be found curled up under shed leaves and other organic matter on the soil surface. The larvae climb up the plant at night to feed. Symmetrical feeding damage (from feeding when the leaves are folded at night) is a clue to look for granulate cutworms on and in the soil.

Velvetbean caterpillars can rapidly defoliate late maturing peanuts during late August to October in southern coastal plain counties of S. C, especially Jasper, Hampton, Allendale and Colleton counties. Velvetbean caterpillars range from light green to almost black. A key characteristic is medium to large worms thrash violently when handled. Moths land with their wings out and have a line that stretches wing tip to wing tip. They are easy to control.

Scouting for Foliage Caterpillars:

Use a 3' shake cloth to look for worms starting the last week of July. Work the dowel handle up under lateral stems to the plant crown and bend the other side of the plants over the cloth. Beat down vigorously 15 times to knock worms onto the cloth. Shake the plants, bend them back out of the way and count the worms on the cloth. Also count worms under the cloth on both sides of the row to calculate worms/row ft. Check at least three areas/field.

Rank-growing, unstressed peanuts with a closed canopy can tolerate 8 foliage feeding worms per row ft. The treatment threshold is 4 worms per row ft on stressed plants which have not lapped the middle or where Lorsban has previously been applied. Runner varieties with slow growing canopies can be more susceptible to direct injury from foliage feeding. Weed control may also be affected by delayed canopy closure on runner varieties. Irrigation, vigorous canopy growth, and avoidance of unnecessary early season insecticide applications are the best defense against foliage-feeding worms.

Spider mites can damage drought stressed peanuts in August and September. Stressed fields should be spot checked for yellow "hits" indicating where mites are feeding. Spider mites can be seen with a hand lens on the underside of leaflets. Webbing may be present with heavy infestation. These twospotted spider mites get their name from the two spots (one on each side) on their body. Mite suppression requires ground application, thorough coverage, and potentially a second application in 5-7 days. Lorsban or pyrethroid application greatly increases the risk of mite outbreaks. Irrigation is the best defense against spider mite injury.

PEANUT INSECT CONTROL

	PEANUT INSECT CONTROL Sucking/Piercing/Rasping Pests					
Insect	Product	Rate/A	Comments			
Thrips In-furrow	Thimet 20G	4.7 lb (38" rows)	Preventative in-furrow thrips control is a must on all peanuts planted in S.C.			
	Admire Pro	10 fl oz	Maximum labeled Thimet rate is 5.5 oz/1,000 row ft, equivalent to 4.7 lb/A on 38", 5.0 lb on 36", and 6.0 lb on 30" rows. Twin rows: use 3.5 oz/1,000 row ft in each row, which equals 6.0 lb/A on 38" centers.			
	Velum Total	18 fl oz	Admire Pro and Velum Total control thrips but			
	AgLogic 15G	7 lb	usually increase tomato spotted wilt virus. Recommended to pair with highly virus-resistant varieties (e.g., Bailey, Sullivan).			
			Twin rows: max labeled rate for Admire Pro is 10.5 fl oz/A/season. Splitting 5 fl oz into each row will usually require follow up with foliar Orthene for adequate thrips suppression.			
Thrips Foliar	Exirel Orthene 75S Orthene 97SP Diamond 0.83EC	13.5-20.5 fl oz 0.5-1.0 lb 0.375-0.75 lb 6-12 fl oz	Apply foliar Orthene immediately if in-furrow treatments do not prevent thrips stunting. Diamond suppresses immature thrips; it will not control adults. Exirel at cracking for thrips suppression.			
Leafhoppers	Besiege 1.25 SC* Orthene 75S Orthene 97SP Pyrethroids Asana XL 0.66EC Baythroid XL 1EC Brigade 2EC Declare 1.25CS	5.0-8.0 fl oz 0.6-1.0 lb 0.5-0.75 lb 3.9 fl oz 1.0-1.8 fl oz 2.1-6.4 fl oz 1-1.5 fl oz	Hopperburn starts on field borders usually in June - July. Treat if hopperburn is spreading across the field and approaching 15-20% symptomatic leaflets. Bailey and Sugg varieties are particularly susceptible to hopperburn. *Besiege is a pyrethroid + diamide mix. For control of			
	Karate Z 2.08CS Mustang Max 0.8EC Proaxis 0.5CS	1.0-1.6 fl oz 1.75-4 fl oz 1.9-3.2 fl oz	both hoppers and worms, use worm rates below.			
Spider mites	Comite II Omite 30WS	2.25 pt 3-5 lb	Use ground application, 20 gal/A at 40-60 psi. Repeat appl. after 5-7 days. Lorsban or pyrethroids can cause mite outbreaks. Avoid unnecessary worm insecticides to reduce mite risk. Irrigation is the best mite defense. Use of pyrethroids labeled for spider mite control (e.g., Danitol) is <u>not</u> recommended.			
Three- cornered alfalfa hopper	Besiege 1.25 SC* Orthene 75S Orthene 97SP Pyrethroids	5.0-8.0 fl oz 0.65 lb 0.5 lb	Treat at 45-60 days after planting to prevent injury.			
	Baythroid XL 1EC Brigade 2EC Declare 1.25CS Karate Z 2.08CS	1.8-2.4 fl oz 2.1-6.4 fl oz 0.8-1.3 fl oz 1.0-1.6 fl oz	*Besiege is a pyrethroid + diamide mix. For control of both hoppers and worms, use worm rates below.			

Foliage Feeding Worms

Insect	Product	Rate/A	Comments
Beet	Besiege 1.25 SC	6-10 fl oz	Unstressed plants with a large, closed canopy can
armyworm,	Blackhawk 36 WDG	1.7-3.3 oz	tolerate 8 total worms/row ft. Treat if populations
ai iiiy woi iii,	Coragen 1.67 SC	3.5-5.0 fl oz	reach 4/row ft on drought stressed, unlapped peanuts
Fall	Exirel 0.83 SE	13.5-20.5 fl oz	or on fields previously treated with Lorsban. Fall
armyworm,	Diamond 0.83EC	6-12 fl oz	armyworm attacks peanut in outbreak years from mid-
ai iiiy woi iii,	Intrepid Edge 3F	4-8 fl oz	August to early September. Loopers seldom
Soybean	Prevathon 0.43 SC	14-20 fl oz	significantly defoliate peanuts by themselves but
looper	Radiant 1 SC	3-8 fl oz	typically occur with other defoliators. If Besiege or
looper	Steward 1.25 SC	9.2-11.3 fl oz	Coragen are used for loopers or beet armyworms, use
	Stewart 1.25 Sc	7.2-11.3 11 02	the maximum labeled rate. Exirel not labeled for beet
			armyworm.
Corn	Besiege 1.25 SC	6-10 fl oz	Same threshold as for beet armyworm. Peanuts can
earworm	Blackhawk 36 WDG	1.7-3.3 oz	often withstand significant defoliation (at least 30%)
	Coragen 1.67 SC	3.5-5.0 fl oz	prior to pegging. We have not measured any yield
	Exirel 0.83 SE	10-20.5 fl oz	response to treating early season earworm
	Intrepid Edge 3F	4-8 fl oz	infestations. However, weed control on small canopy
	Lannate 2.4 LV	12-18 fl oz	runners may be affected by delayed canopy closure.
	Lannate 90 SP	0.25-0.38 lb	
	Prevathon 0.43 SC	14-20 fl oz	Corn earworm is difficult to separate from tobacco
	Radiant 1 SC	3-8 fl oz	budworm with the naked eye; several non-
	Steward 1.25 SC	9.2-11.3 fl oz	pyrethroid products are effective against both.
	Pyrethroids		
	Asana XL 0.66 EC	3.9-5.8 fl oz	
	Baythroid XL 1EC	1.8-2.4 fl oz	
	Brigade 2 EC	2.1-6.4 fl oz	
	Danitol 2.4 EC	10.6-16 fl oz	
	Declare 1.25 CS	1.0-1.5 fl oz	
	Karate Z 2.08CS	1.3-1.9 fl oz	
	Mustang Max 0.8EC	3.2-4 fl oz	
	Proaxis	2.5-3.8 fl oz	
Tobacco	Besiege 1.25 SC	6-10 fl oz	Same threshold as for beet armyworm. Peanuts can
budworm	Blackhawk 36 WDG	1.7-3.3 oz 3.5-	withstand significant defoliation (at least 30%) prior to
	Coragen 1.67 SC	5.0 fl oz	pegging. We have not measured any yield response to
	Exirel 0.83 SE	10-20.5 fl oz	treating early season budworm infestations. However,
	Intrepid Edge 3F	4-8 fl oz	weed control on small canopy runners may be affected
	Prevathon 0.43 SC	14-20 fl oz	by delayed canopy closure.
Valvatle	Steward 1.25 SC	9.2-11.3 fl oz	See corn earworm comment.
Velvetbean	Besiege 1.25 SC Blackhawk 36 WDG	5-8 fl oz	Velvetbean caterpillar is a late season pest (Sep - Oct)
caterpillar		1.7-3.3 oz	that can defoliate peanuts quickly. This pest is usually
	Coragen 1.67 SC Diamond 0.83EC	3.5-5.0 fl oz 6-8 fl oz	easy to control but often misidentified as an
	Dimilin 2L	2.0 fl oz	armyworm, leading to unnecessary treatment cost.
	Intrepid Edge 3F	4-8 fl oz	Adding Dimilin 2L (2 fl oz/A) to the last fungicide
	Prevathon 0.43 SC	14-20 fl oz	treatment will prevent VBC in high risk areas
	Radiant 1 SC	3-8 fl oz	(southern coastal plain counties). Do not use Dimilin
	Pyrethroids	J-O II UZ	to control established populations.
	Asana XL 0.66 EC	3.9-5.8 fl oz	to control established populations.
	Baythroid XL 1EC	1.8-2.4 fl oz	
	Brigade 2 EC	2.1-6.4 fl oz	Note: Steward is one of the few insecticides that will
	Danitol 2.4 EC	10.6-16 fl oz	not control velvetbean caterpillar.
	Dallitul 2.4 EU	10.0-10 H 0Z	I HOL CONTI OI VEIVELDEAN CALEI PINAI.

Insect	Product	Rate/A	Comments
Velvetbean	Pyrethroids		
caterpillar	Declare 1.25 CS	1.0-1.5 fl oz	
(continued)	Karate Z 2.08 CS	1.3-1.9 fl oz	
	Mustang Max 0.8EC	1.3-4 fl oz	
	Proaxis 0.5 CS	2.5-3.8 fl oz	
		Soil In	sects
Burrower bug,	Lorsban 15 G	13.3 lb	Apply Lorsban 15G with a 5" bander directly over the row the first week of July. Some rain (~0.2") is needed
Lesser	Lesser cornstalk		within 10-14 days of application to be effective.
cornstalk	borer and southern		Lorsban often causes spider mite and worm outbreaks.
borer,	corn rootworm:		Burrower bug injury almost always occurs in reduced
	Besiege 1.25 SC	10 fl oz	tillage fields under severe late season (Aug to early
Southern corn	Diamond 0.83EC	6-12 fl oz	Sep) drought stress. Lesser cornstalk borer injury only
rootworm,			occurs under severe drought stress.
	Wireworms only:		
Wireworms	Lorsban 4E	4 pt	Irrigation is the best defense against burrower bug
	(at planting)		or lesser cornstalk borer injury.
	Lesser cornstalk		Besiege, Diamond, Exirel, or Prevathon for lesser
	borer only:		cornstalk borer – apply at first signs of feeding before
	Exirel 0.83 SE	13.5-20.5 fl oz	pests reach damaging levels.
	Prevathon 0.43 SC	14-20 fl oz	
Granulate	Besiege 1.25 SC	8-10 fl oz	Treat if defoliation exceeds 30% on small plants in June
cutworm	Coragen 1.67 SC	4-5.0 fl oz	or about 50-55 DAP. Previous Lorsban treatment
	Exirel 0.83 SE	13.5-20.5 fl oz	triggers cutworm outbreaks in August. Granulate
	Prevathon 0.43 SC	20 fl oz	cutworms are now resistant to pyrethroids.
	Steward 1.25 SC	9.2-11.3 fl oz	

Note: there are many generic insecticide brands, particularly for pyrethroids. For equivalent rates compare active ingredient concentrations to the following table. Also see pre-harvest interval and use precautions. The label is the law. Always read and follow all pesticide label restrictions.

PEANUT INSECTICIDE ACTIVE INGREDIENTS & USE PRECAUTIONS

	Brand name and	IRAC*	PHI	
Active ingredient	formulation	Group	(Days)	Comments
Acephate	Orthene 75S	1B	14	Do not feed or graze.
	Orthene 97SP			
Aldicarb	AgLogic 15G	1A	90	Do not feed or graze.
	8 -8			Do not exceed 17 lb/A/season.
Chlorpyrifos	Lorsban 15G	1B	21	Do not exceed 26.6 lb/A/season.
Diamides				, ,
Chlorantraniliprole	Coragen 1.67 SC	28	1	Do not exceed 4 appl. per season or 0.2 lb a.i. of
•	Prevathon 0.43 SC	28	1	chlorantraniliprole per acre/season.
Chlorantraniliprole +	Besiege 1.25 SC	28	14	Do not exceed 31 oz/A/season.
lambda-cyhalothrin		3A		, ,
Cyantraniliprole	Exirel 0.83 SE	28	14	Do not exceed 0.4 lb a.i. per acre per year.
Diflubenzuron	Dimilin 2L	15	28	Do not exceed 3 appl. per season.
Imidacloprid	Admire Pro 4.6F	4A	14	Increases tomato spotted wilt virus; use only on
•	Velum Total 2.17F			highly resistant varieties. Do not feed or graze.
Indoxycarb	Steward 1.25 SC	22	14	Do not exceed 45 fl oz/A/season.
Methomyl	Lannate 2.4 LV	1A	21	Do not feed or graze.
	Lannate 90 SP			
Methoxyfenozide	Intrepid Edge 3F	18	7	Do not exceed 3 appl./season. Max 1 lb
+ spinetoram		5		methoxyfenozide or 0.188 lb spinetoram/A/season.
				Do not feed or graze.
Novaluron	Diamond 0.83EC	15	28	Do not exceed 36 fl oz/A/season.
				Do not feed or graze.
Phorate	Thimet 20G	1B	90	Do not exceed 5.5 oz/1000 row ft or 7.5 lb/A.
				Do not feed or graze.
Propargite	Comite II 6 EC	12C	14	Do not exceed 2 appl. per season.
	Omite 30WS			Do not feed or graze.
Pyrethroids		1		
Beta-cyfluthrin	Baythroid XL 1 EC	3A	14	Do not exceed 0.066 lb ai/A/season.
Bifenthrin	Brigade 2 EC	=	14	Do not exceed 0.5 lb ai/A/season.
	8.11			Do not feed or graze.
Esfenvalerate	Asana XL 0.66 EC		21	Do not feed or graze.
Fenpropathrin	Danitol 2.4 EC	-	14	Do not feed forage or hay within 14 days of treatment.
				Do not exceed 2.66 pt/A/season.
Gamma-cyhalothrin	Declare 1.25 CS		14	Do not exceed 0.38 pt/A (Declare) or 0.96 pt/season
-	Proaxis 0.5 CS			(Proaxis).
Lambda-cyhalothrin	Karate Z 2.08 CS		14	Do not feed or graze.
Zetamethrin	Mustang Max 0.8EC		7	Do not exceed 0.15 lb ai/A/season.
				Do not feed or graze.
Spinetoram	Radiant 1 SC	5	3	Do not exceed 3 appl. per season.
				Do not feed or graze.
Spinosad	Blackhawk 36 WDG	5	3	Do not exceed 9 fl oz/A/season.
1.77				

^{*}IRAC group number (Insecticide Resistance Action Committee) indicates mode of action. Repeated pest exposure to the same mode of action increases the risk of insecticide resistance.

Note: there are many generic insecticide brands, particularly for pyrethroids. For equivalent generic rates compare active ingredient concentrations to this table. The label is the law. Always read and follow all pesticide label restrictions.

PEANUT DISEASE MANAGEMENT

Dan Anco, Extension Peanut Specialist

Seedling Diseases:

All peanut seed should be treated with a fungicide to reduce the incidence of seed-transmitted and soilborne seedling diseases such as Aspergillus crown rot, Cylindrocladium, Pythium and Rhizoctonia. **Dynasty PD** (mefenoxam + fludioxonil + azoxystrobin), **Rancona V PD** (ipconazole + carboxin + metalaxyl), **Vitavax PC** (Captan + PCNB + carboxin), **Trilex Star** (Captan + trifloxystrobin + metalaxyl + thiophanate-methyl), and **Trilex Optimum** (Captan + trifloxystrobin + metalaxyl) seed treatments are all effective in reducing seedling disease and protecting stand counts. Adequate stand counts reduce the risk of tomato spot wilt virus.

Tomato spotted wilt virus (TSWV):

This virus is transmitted to peanuts by thrips, primarily tobacco thrips. TSWV stunts plants, reduces yield and causes shriveled, misshapen pods. All peanut fields in S. C. are vulnerable to yield loss from TSWV regardless of whether the farm has any history of peanut production.

A 6-step program is recommended to reduce Tomato Spotted Wilt:

Using more of these together will improve chances of minimizing TSWV risk and yield loss.

- 1. **Varietal Resistance** Varieties with partial resistance to TSWV are listed in the variety characteristic chart of the peanut production guide. No variety is immune.
- 2. **Planting Date Window** Early planting (Late April 10 May) has greater risk of virus infection, but with large acreage, we must start planting the first week of May. Late planting (1 June) may also increase virus risk.
- 3. **Plant Population/Seeding Rate** The goal is a uniformly emerged stand of 4 plants per row ft. Plant 6 seeds/row ft (or at least 5/row ft for large seeded Virginia types) into good soil moisture. Uniform emergence and vigorous early growth reduce virus risk.
- 4. **Insecticide Treatment** Apply in-furrow treatments of Thimet 20G (4.7 lb/A on 38" rows) to all fields. See insecticide table for phorate rates by row spacing. Admire Pro (10 fl oz in-furrow) or Velum Total (18 fl oz/A) tank mixed with inoculant is an alternative for preventing thrips stunting under low virus risk (e.g., Bailey, Sullivan). However, imidacloprid (Admire Pro or Velum Total) usually <u>increases severity of virus infections</u>.

If thrips are stunting peanut seedlings, treat immediately with acephate: Orthene 75S (0.5-1.0 lb/A) or Orthene 97SP (6-12 oz/A).

- 5. **Strip-tillage** Surface crop residue reduces the number of thrips landing in peanut fields, in turn reducing virus infection.
- 6. **Twin-row planting** faster ground cover reduces virus risk. Twin-row planting requires a specialized planter.

Tomato Spotted Wilt management is mostly over when the planter leaves the field.

Late Leaf Spot:

Foliar disease control programs for S. C. are targeted primarily at **late leaf spot** (*Nothopassalora personata*) because this disease most consistently causes economic loss. Late leaf spot spores can be carried for many miles in the wind and therefore any field is at some risk regardless of peanut history. However, field history greatly affects late leaf spot risk because leaf spot spores persist on peanut residue in the soil. All fields should be rotated out of peanut for a minimum of two years to reduce late leaf spot pressure. Adjacent fields which had poor late leaf spot control at the end of the previous season can also be a source of significant infection, especially if upwind. Fortunately, other row crops and weeds are not significant hosts for late leaf spot. Late leaf spot is diagnosed by the black spores on the underside of dark brown to black lesions on leaves. Yellow halos may or may not surround late leaf spot lesions.

Other foliar fungal diseases include **early leaf spot, pepper spot, leaf scorch, web blotch and rust.** There are also several physiological leaf spot symptoms which commonly occur, often in response to stress, such as "**irregular leaf spot**". Physiological leaf spots do not respond to fungicides and can be difficult to distinguish from fungal diseases in the field. The best and simplest management approach is that if our fungicide program is good enough to prevent the most common and aggressive disease (late leaf spot), then we will usually be OK on the other foliar diseases.

Risk factors for late leaf spot:

- Short rotations (less than 2 years out of peanuts)
- Highly susceptible variety (e.g., Virginia types, Georgia 13M, Spain, TUFRunner 511)
- Late planting (May 26 and later)
- Poor control of volunteer peanuts in rotational crops or nearby fields
- Poor end of season control of late leaf spot in an adjacent upwind field the previous year
- Starting fungicide programs any later than 45 DAP; better early than late
- Extending spray intervals beyond 15 days
- Repeated, frequent periods of leaf wetness: excessive rain, frequent irrigation
- Rain off immediately after application wait 24 h to irrigate
- Consecutive use of fungicides with the same mode of action (except chlorothalonil)

Early Season Protection: Application of Proline, Propulse, or Velum Total in-furrow at planting can help contribute early-season suppression of leaf spots. We have data indicating that peanuts treated with Thimet in-furrow at planting show protection against late leaf spot.

Importance of Chlorothalonil (Bravo and generics): Chlorothalonil is the foundation of peanut leaf spot control programs because it is the only product proven to have multiple modes of action to reduce the risk of developing leaf spot resistance. Multiple sequential chlorothalonil applications have been used for over 40 years without resistance development. Alternating or tank mixing chlorothalonil with other products can delay development of resistance towards those alternative compounds. Chlorothalonil in the last spray (105 or 120 DAP) can also help prevent resistant leaf spot strains from overwintering and causing infection in the following year.

Slowing a Growing Leaf Spot Epidemic: Effective fungicide programs are designed to prevent disease, not "cure" it after the fact. If something goes wrong and you find late leaf spot lesions in the bottom of the canopy (particularly with > 30 days until harvest) treat immediately with Provost Silver 13 fl oz + Microthiol Disperss 5 lb/A, Priaxor 4 fl oz + Provost Opti 10.7 fl oz/A, or Topsin 4.5FL 10 fl oz + 1.5 pt Bravo. Retreat in 10 days.

White Mold:

White mold (*Sclerotium rolfsii*) is the most consistently damaging soil disease under S. C. conditions. This fungus invades peanut lateral branches in contact with the soil, as well as pods and pegs. White mold infections are driven primarily by high soil temperatures and humidity. Dry weather offers no protection from white mold. Drought can prevent infection from being noticed aboveground, but infection underground on pegs and pods can continue where it may not be noticed until harvest. Our most severe white mold outbreaks often occur under drought with excessive canopy temperatures.

Symptoms include dark brown lesions on stems and pods, rotted pods and pegs, wilting of individual or multiple stems and plant death. Unless severely infected, tap roots generally remain intact and flexible with white mold, whereas CBR infection decays tap roots much quicker.

Signs: Mycelium of *S. rolfsii* is white and produces a fan-like growth as it spreads. The resting stage of white mold (sclerotia) persists in the soil from year to year making rotation out of host crops (peanut, soybean and other legumes including many weeds) highly important. Sclerotia are small (< 5/64" = 2 mm), round structures that are initially white and later become tan to dark brown. With ample moisture, sclerotia can be found on infected peanut tissues or leaf litter. **Note:** A similar looking fungus, false white mold (*Phanerochaete*), also produces white mycelium and can be found in peanut fields. False white mold does not produce sclerotia and does not damage peanuts; if it is found on peanuts and scraped away, tissue beneath it will look healthy.

Risk factors for white mold:

- Peanut or soybean history
- Less than 2 years rotated out of peanut, soybean or other legume
- Any variety other than Bailey, Sullivan, Wynne, Georgia 12Y, FloRun 331, AU-NPL 17, or TifNV-High O/L should be considered highly susceptible. Georgia 07W and TUFRunner 511 also show some tolerance though not as good as the previous group.
- Early planting (first week of May or earlier); delaying planting until mid-May may help suppress white mold due to higher seedling soil temperatures and faster early root growth
- Lack of rain preventing fungicide from being washed into the soil
- Extended, unusually hot temperatures in July and August

Variety resistance (particularly Bailey, Sullivan, FloRun 331, Georgia 12Y and AU-NPL 17) is far more effective than any chemical treatment in suppressing white mold. These varieties typically control white mold with standard fungicide programs.

Early Season Banded Sprays: Banded application of Proline (38" rows: 5.5 fl oz/A in 20 gal/A on 12" band) OR Elatus (38" rows: maximum 8.9 oz/A in \geq 10 gal/A, 7 – 10" band) to peanut seedlings at 21 – 35 DAP can improve white mold control under extreme disease pressure. See table on Early Season Band Treatment Options for row-spacing banded rates. **Note:** In-furrow fungicide treatments <u>have not</u> been effective in suppressing white mold (see details below regarding CBR control). See following tables for fungicide efficacy and comments.

Night/Pre-Dawn Spraying: Peanut plants fold their leaves at night making it easier for soil fungicide treatments to reach the base of the plant and soil surface. Applying white mold treatments at night has been shown to increase control effectiveness, at least under severe white mold pressure. If Bravo (a non-systemic) is being relied on for leaf spot control, control of this foliar disease may be reduced with night spraying because of reduced leaf coverage. For growers interested in trying night applications, we recommend the 60, or 60 and 75 DAP treatments as priorities.

Cylindrocladium Black Rot (CBR):

CBR is caused by a soil fungus (*Cylindrocladium parasiticum*) that occurs in the same field areas from year to year, often in low spots. CBR is transmitted from field to field by contaminated seed and equipment. **Rotation** (\geq 2 years out of peanuts and elimination of soybean from the rotation) and **resistance** are the best defenses against severe CBR. Rotation alone will not eliminate significant injury.

Symptoms and signs: When first infected, peanut plants can turn light green or yellow. As CBR infections progress, peanut stems or entire plants wilt and eventually die. CBR rots roots, including the tap root, causing them to turn black and fall apart (tap roots infected by white mold remain intact and flexible much longer). Under drier conditions, symptoms of CBR infection may be limited to chlorotic yellowing and plant stunting. Following moist conditions, brick-red reproductive structures (perithecia) might appear on crowns, lower stems, pegs and pods. Infected seed can develop cinnamon-colored speckles (microsclerotia) on seed coats before rotting.

Risk factors for CBR:

- Confirmed history of economic CBR loss in the field
- Soybean or peanut history
- Short rotations out of peanut, soybean or other legumes
- Poorly drained, more organic soils such as found in low areas of a field
- Any variety other than Bailey, Perry or Sugg (Emery is particularly susceptible to CBR)
- Lack of control over seed source (seed transmission)
- Early planting (April); delaying planting until mid-May may help suppress CBR due to higher seedling soil temperatures and faster early root growth

CBR Control:

Variety resistance (Bailey) is far more effective than any chemical treatment in suppressing CBR. Bailey often adequately suppresses CBR without fumigation or in-furrow fungicides.

On <u>susceptible varieties</u> in fields with a proven history of CBR loss, use **Propulse** (13.6 fl oz/A) OR **Proline** (5.7 fl oz/A) **in-furrow** (with inoculant), OR **fumigate with Vapam (10 gal/A).** Vapam must be shanked into a bed at \sim 10" depth 14 days prior to planting. Soil temperature at 4" depth should be at least 60° F. Avoid fumigating when there is a high risk of heavy rain (> 1.0") within 2 days. See the following tables for fungicide efficacy and comments.

Rhizoctonia Limb Rot:

Rhizoctonia Limb Rot is caused by naturally-occurring soil fungi, *Rhizoctonia* spp. (*R. solani*), that can cause lesions and rot on limbs/stems, leaves, pegs and pods. Lesions on stems are light to dark brown and often have a target pattern. Dense canopies and prolonged moisture (irrigation) encourages disease development. Tractor traffic damage increases occurrence of limb rot. Management recommendations are similar as for white mold (see Disease Response Chart for fungicide activity).

Web Blotch:

Web blotch, caused by *Phoma arachadichola*, produces lesions on upper leaf surfaces. Symptoms start as small, tan to dark brown blotches with irregular edges or netlike gray-brown lesions that can become large (0.5") and cover entire leaves. Older lesions darken and have rough, dull surfaces. Severe infections cause leaves to become brittle, which can lead to substantial defoliation. Web blotch development favors cool, moist conditions and is more common under irrigation. Many of the fungicides effective against late leaf spot share activity towards web blotch (see Disease Response Chart for fungicide activity).

General Guidelines for Fungicide Programs:

- Begin leaf spot control absolutely no later than 45 DAP. For high risk situations such as highly susceptible varieties (e.g., Bailey, Sullivan, Georgia 13M, TUFRunner 511), or short rotations, particularly under irrigation, increase late leaf spot protection using one or several of the options listed in footnotes of the following tables, including starting fungicide protection earlier at 30 40 DAP and/or use an in-furrow product with leaf spot activity.
- Apply a soil fungicide (see following disease control table) starting absolutely no later than 60 DAP. White mold must be <u>prevented</u>, and hot weather accelerates white mold growth.
- If premium fungicides (e.g., Miravis, Priaxor, Provost Silver, Proline) are substituted for basic tebuconazole + chlorothalonil treatment, prioritize their use starting at 60 DAP rather than later to get the most potential for improved white mold and/or leaf spot control.
- Soil fungicides must be washed into the soil to be effective against white mold, but wait 24 48 h before irrigating to also help control leaf spot.
- Except for treatments containing chlorothalonil (Bravo), do not make consecutive applications of the same mode of action (MOA). Bravo has multiple modes of action which has allowed for many years of use without leaf spot resistance. In each field, do not apply more than a combined total of 2 strobilurin-containing products (Abound, Elatus, Evito, Headline or Priaxor) in any growing season to reduce risk of resistance, and do not apply strobilurin fungicides alone.
- Never apply Topsin or tebuconazole alone, and do not make more than 2 tank-mixed Topsin applications
 per season. Topsin is very susceptible to development of resistance. Late leaf spot is already resistant to
 tebuconazole (resistant to strobilurins in several areas).
- **No fungicide program is fool-proof.** Spot check fields for leaf spot and white mold routinely, particularly from 60 DAP to two weeks before anticipated digging date.
- Under low pressure, a final leaf spot application at 105 DAP may be adequate to provide control through at least a 135 DAP harvest date, but check fields at 115 120 DAP. If leaf spot is present on 5% of lower leaves and harvest will be delayed > 135 DAP, apply an additional chlorothalonil treatment. If no leaf spot is present and harvest will be delayed beyond 145 DAP, apply an insurance treatment. Many fields including Virginias are requiring fungicide protection at 120 DAP to manage late leaf spot depending on weather & year.
- From our studies and work with peanut Extension and research specialists in the VC and southeast, yield loss for mature runner types starts to become significant after approximately 30% of the canopy becomes defoliated from leaf spot. For mature Virginia types, losses start to become significant at 25% or more defoliation. For a crop not yet at optimal maturity, the situation is more complicated, but as a rough guide, Virginia types after 40% defoliation, yield losses generally outpace yield gains from additional pod development. For runners before optimal maturity, they appear to tolerate 50% defoliation before increasing yield loss. Soil, weather and digging conditions are very important and harvest decisions should take all factors into account.

DISEASE CONTROL PROGRAM OPTIONS

If premium fungicides are substituted for basic tebuconazole + chlorothalonil (generic Folicur + Bravo), prioritize their use starting 60 DAP rather than later to maximize potential benefits.

	Treatment options and timing (days after planting)						
30	45*	60*	75	90	105	120	
	Bravo 1.5 pt	tebuconazole 7.2 + Bravo 1.5 pt	tebuconazole 7.2 + Bravo 1.5 pt	tebuconazole 7.2 + Bravo 1.5 pt	tebuconazole 7.2 + Bravo 1.5 pt		
ıdre) sk		tebuconazole 7.2 + Bravo 1.5 pt	tebuconazole 7.2 + Bravo 1.5 pt	tebuconazole 7.2 + Bravo 1.5 pt	Bravo 1.5 pt	eanuts**	
avo (1-1.5 pt) (+ Cadre) for high leaf spot risk	tebuconazole 7.2 fl oz	Substitute, see below Substitute, see below	tebuconazole 7.2 + Bravo 1.5 pt Substitute, see below	tebuconazole 7.2 fl oz + Bravo 1.5 pt	tebuconazole	Bravo for late maturing peanuts**	
Bravo (1-1.5 for high le	+ Bravo 1.5 pt	Substitute, see below	tebuconazole 7.2 + Bravo 1.5 pt	Substitute, see below	7.2 fl oz + Bravo 1.5 pt	ivo for la	
		Substitute, see below	Substitute, see below	Substitute, see below		Bra	
427		Substitute, see below	Substitute, see below	Substitute, see below	Substitute, see below		

^{*}Under high leaf spot risk (e.g., very susceptible variety, irrigated or with frequent rain-off and leaf wetting, or late planting) use a premium fungicide with strong leaf spot activity at 60 DAP; use of additional premium products can improve management. Spray intervals can be reduced to 10 days for improved leaf spot control under frequent rain-off conditions. **Make sure leaf spot prevention begins no later than 45 DAP and soil fungicide is applied no later than 60 DAP.** White mold must be <u>prevented</u>; hot weather and a closed canopy in Jul – Aug accelerates white mold growth. Do not use surfactants or crop oil with fungicides unless necessary for herbicide performance in tank mixes. The goal is to wash white mold fungicides into the soil. Spray **before** irrigation or rain when possible.

Note: Use of chlorothalonil in the last spray (105 or 120 DAP) can help prevent resistant leaf spot strains that may have developed from overwintering and causing infection in the following year.

The treatments in the following tables can be substituted for tebuconazole + Bravo from 60 DAP to 105 DAP. Except for treatments containing Bravo (chlorothalonil), consecutive use of the same mode of action (MOA) group is not recommended in order to delay leaf spot resistance. Bravo has multiple modes of action and there has been no evidence of resistance in 40+ years of use.

MOA = Fungicide Resistance Action Committee (FRAC) Mode of Action Group. Having the same mode(s) of action does not mean treatments are equally effective.

Generic chlorothalonil, Topsin + Bravo, or other alternatives (see Disease Control table) can be substituted for Bravo. Avoid consecutive use of the same MOA if Bravo is not tank mixed.

^{**}An extra late season Bravo application may be needed for late maturing peanuts. If it has been 15 days since the last application and peanuts will be dug within the next 25 days, do not treat unless > 5% of leaflets in the bottom of the canopy have late leaf spot lesions. Never spray fungicide within 2 weeks of harvest – it is off-label and is too late to affect defoliation.

PEANUT DISEASE CONTROL

	FOLIAR DISEASE CONTROL ONLY				
(Ea	arly and late le	af spot, pepp	per spot, web blotch, rust)		
Product	Rate/A	MOA*	Comments		
Bravo Weather Stik 6SC (and chlorothalonil generics)	1.5 pt	M5	Chlorothalonil products are preventative only against leafspot and require excellent coverage. Rust infection is rather rare in SC peanut production, but if rust is detected with more than 3 weeks to harvest, include chlorothalonil every 10 days until 2 weeks before harvest.		
Bravo + Topsin 4.5 FL or Topsin M 70W	1 pt + 8-10 fl oz 0.33-0.5 lb	M5 + 1	Topsin should only be used in Bravo tank mixes. Maximum 2 appl. per season.		
Alto 100 SL + Abound 2.08 F	5.5 fl oz + 18 fl oz	3 + 11	Systemic triazole and strobilurin activity.		
Miravis 1.67 SC	3.4 fl oz	7	Exceptional leaf spot activity, strong residual. Requires soil fungicide mix.		
Elatus 0.45 WG	7.3-9.5 fl oz	7 + 11	Systemic. Traditionally excellent leaf spot activity may be becoming variable.		
Provost Silver 3.5	11-13 fl oz	3	Highly effective against soil and foliar diseases.		
Priaxor 4.17	4-6 fl oz	7 + 11	Systemic activity against leaf spot.		
Revytek 3.33	8-15 fl oz	3 + 7 + 11	Highly effective systemic activity against leaf spot. SC white mold data limited.		
Bravo + Topguard	1 pt + 7-14 fl oz	M5 + 3	Topguard adds systemic leaf spot control to Bravo.		
Absolute 500 SC	3.5 fl oz	3 + 11	Systemic triazole and strobilurin activity.		
Headline 2.08	6-9 fl oz	11	Highly systemic and rain-fast. We are seeing reduced strobilurin effectiveness against leaf spot.		
Custodia 2.67 SC	15.5 fl oz	3 + 11	Add 1 pt/A Bravo for late leaf spot use. Max 2 appl.		
Muscle ADV 3.84	2 pt	3 + M5	Add 0.5 pt/A Bravo for late leaf spot use.		
Lucento 4.17	5.5 fl oz	3 + 7	Systemic activity against leaf spot.		

	FOLIAR A	AND SOIL DI	SEASE CONTROL
		(Other that	n CBR)
Product	Rate/A	MOA*	Comments
Tebuconazole (generic Folicur	7.2 fl oz + 1.5	3 + M5	Tebuconazole alone no longer controls leaf spot or web
3.6) + Bravo	pt		blotch. Must be tank mixed with Bravo.
Convoy 40SC + Bravo	13-16 fl oz	7 + M5	Must be tank mixed with Bravo for adequate leaf spot
	+1.5 pt		control. Effective white mold suppression.
Umbra 3.37 + Bravo	19-38 fl oz +	3 + 7 + M5	Effective white mold suppression. Tank mixing with Bravo
	1 pt		improves leaf spot control.
Provost Silver 3.5	13 fl oz	3	Highly effective against soil and foliar diseases.
Elatus 0.45 WG	7.3-9.5 fl oz	7 + 11	Excellent white mold activity. Traditionally excellent leaf
			spot activity may be becoming variable.
Priaxor 4.17	8 fl oz	7 + 11	Systemic activity against white mold and leaf spot.
Revytek 3.33	15 fl oz	3 + 7 + 11	Highly effective systemic activity against leaf spot. SC white
			mold data limited.
Fontelis 1.67	16 fl oz	7	Systemic activity against white mold and leaf spot.
Lucento 4.17	5.5 fl oz	3 + 7	Systemic activity against white mold and leaf spot.
Alto 100 SL + Abound 2.08 F	5.5 fl oz + 18	3 + 11	Erratic against white mold. Systemic for leaf spot.
	fl oz		
Propulse 3.34	13.6 fl oz	3 + 7	Systemic activity against soil and foliar disease.
Custodia 2.67 SC	15.5 fl oz	3 + 11	Add 1 pt/A Bravo for late leaf spot use. Max 2 appl.
Muscle ADV 3.84	2 pt	3 + M5	Add 0.5 pt/A Bravo for late leaf spot use.
Headline 2.08	12-15 fl oz	11	Highly systemic and rain-fast. We are seeing reduced
			strobilurin effectiveness against leaf spot. Headline erratic
			on white mold due to rapid uptake on leaves.

^{*}Except for treatments containing Bravo (chlorothalonil), consecutive use of the same mode of action (MOA) group is not recommended in order to delay leaf spot resistance.

PEANUT DISEASE CONTROL (cont.)

Early Season	Banded Treatn	nent Opti	ions for Improved White Mold and Leaf Spot Management
Product	Rate/A	MOA	Comments
Elatus 0.45 WG	8.9 oz (38" rows)	7 + 11	Recommended as early season (approximately 21 DAP) banded application for high risk white mold fields. Also provides early season leaf spot control. Apply in a minimum of 10 gal/A. Set band width at $7-10^\circ$ for single rows (twin-rows: widen band to cover both rows).
			Banded rates are 0.5 – 0.65 oz/1,000 row ft, which is equivalent to 8.7 – 9.5 oz/A on 30" rows, 7.3 – 9.4 oz/A on 36" rows, and 6.9 – 8.9 oz/A on 38" rows. Do not exceed 9.5 oz/A.
Proline 480 SC	5.5 fl oz (38" rows) 5.7 fl oz (30", 36" rows)	3	Recommended as early season (21-35 DAP), high volume (20 gal/A) banded application (up to 12" band) for high risk white mold fields. Also provides extended (21 day) early season leaf spot control. Banded rate is 0.4 fl oz/1,000 row ft (maximum 5.7 fl oz/A), which is equivalent to 5.7 fl oz/A on 30" or 36" rows and 5.5 fl oz/A on 38" rows.
			Proline must be used in-furrow for CBR suppression (see below) and over the top for white mold control.

			CBR CONTROL
Product	Rate/A	MOA	Comments
Proline 480 SC (in-furrow, suppression)	5.5 fl oz (38" rows) 5.7 fl oz	3	Resistance : Bailey variety is more effective than any chemical treatment in reducing CBR loss and often provides adequate control without fumigation or in-furrow fungicide treatment.
	(30", 36" rows)		Crop rotation is extremely important in reducing CBR risk. Delaying planting until mid-May can suppress CBR by increasing soil temp.
			Proline is applied in-furrow with inoculant. In-furrow rate is 0.4 fl oz/1,000 row ft (maximum 5.7 fl oz/A), equivalent to 5.7 fl oz/A on 30" or 36" rows and 5.5 fl oz/A on 38" rows.
Propulse 3.34 (in-furrow, suppression)	13.6 fl oz	3 + 7	Resistance : Bailey variety is more effective than any chemical treatment in reducing CBR loss and often provides adequate control without fumigation or in-furrow fungicide treatment.
			Crop rotation is extremely important in reducing CBR risk. Delaying planting until mid-May can suppress CBR by increasing soil temp.
			Propulse is applied in-furrow with inoculant and also provides effective early season leaf spot protection.
Vapam HL (metam sodium 42%)	10 gal	NC	Resistance: Bailey variety is more effective than any chemical treatment in reducing CBR loss and often provides adequate control without fumigation or in-furrow fungicide treatment.
			Vapam must be shanked into the soil (8" depth) and bedded at least 14 days prior to planting. Soil temperature at 4" depth should be 60°F. Do not fumigate when rain (1.0" or more) is expected within 48 hrs.

GUIDE TO PEANUT FUNGICIDES

Product	Chemistry	MOA*	Risk of leaf spot resistance	Feed hay	PHI (days)	Strengths	Limitations
Abound	Strobilurin (azoxystrobin)	11	High	Y	14	Has white mold activity and may be the best Rhizoctonia material. Systemic leaf spot and web blotch activity.	Erratic against established white mold infections 75 – 90 DAP. Mix with Alto or Bravo to improve leaf spot activity.
Absolute	Triazole (tebuconazole) + Strobilurin (trifloxystrobin)	3 + 11	Already resistant + high	N	14	Systematic leaf spot activity.	Less effective against white mold.
Alto	Triazole (cyproconazole)	3	High	Y	30	Systematic leaf spot activity.	Minimal if any soil disease control.
Aproach Prima	Triazole (cyproconazole) + Strobilurin (picoxystrobin)	3 + 11	High + high	Y	30	Systemic leaf spot activity.	Minimal if any soil disease control, leaf spot activity benefits from chlorothalonil or sulfur tank mix.
Bravo (& generics)	Chloronitrile (chlorothalonil)	M5	Low	N	14	Low cost, reliable leaf spot control. Multiple modes of action reduce risk of leaf spot resistance. Can make multiple consecutive appl.	No soil disease activity. Not curative or systemic. Less effective than many systemics on web blotch. Preventative activity only against leaf spot.
Convoy (or Moncut)	Benzamide (flutolanil)	7	Medium to high	N	40	Excellent white mold and Rhizoctonia activity.	No activity against foliar diseases or CBR. Must tank-mix with chlorothalonil.
Custodia	Triazole (tebuconazole) + Strobilurin (azoxystrobin)	3+	Already resistant + high	N	14	Activity against foliar and soil diseases.	Needs Bravo tankmix for adequate leaf spot control. Max 2 appl. recommended.
Domark	Triazole (tetraconazole)	3	Medium risk	N	14	Systemic activity against leaf spots.	Not effective for soil disease. Requires Bravo tank mix for effective late leaf spot activity.
Elast	Guanidine (dodine)	U12	Low to medium	Y	14	Leaf spot alternative to Bravo.	Less effective than Bravo for leaf spot on highly susceptible varieties. No soil efficacy.

GUIDE TO PEANUT FUNGICIDES (cont.)

Product	Chemistry	MOA*	Risk of leaf spot resistance	Feed hay	PHI (days)	Strengths	Limitations
Elatus	Carboxamide (benzovindiflupyr) + Strobilurin (azoxystrobin)	7 + 11	Medium to high	Y	30	Systemic late leaf spot activity. Excellent activity against white mold.	Should be alternated with MOA alternative to strobilurin and carboxamide. Leaf spot activity may be becoming variable.
Endura	Carboxamide (boscalid)	7	Medium to high	N	14	Activity against Sclerotinia blight (not common in SC). Good leaf spot activity.	Inadequate against white mold.
Evito	Strobilurin (fluoxastrobin)	11	High	Y	14	Performance of 5.7 oz similar to 18 oz Abound.	Performance of 5.7 oz similar to 18 oz Abound.
Folicur (generics)	Triazole (tebuconazole)	3	Already resistant	N	14	Very cost-effective control of white mold and limb rot.	Not effective against web blotch. No longer effective against late leaf spot; must tank-mix with Bravo.
Fontelis	Carboxamide (penthiopyrad)	7	Medium to high	Y	14	Excellent white mold activity and effective against leaf spot.	Rotate with alternative chemistry to reduce leaf spot resistance risk.
Headline	Strobilurin (pyraclostrobin)	11	High	N	14	Systemic leaf spot activity at 6-9 oz, some white mold activity at 12-15 oz rates. Rapid uptake for systemic activity in leaves.	White mold activity erratic. Leaf spot activity of Headline (and other strobilurins) may have declined. Do not exceed 2 strobilurin appl. per season.
Lucento	Triazole (flutriafol) + Carboxamide (bixafen)	3 + 7	Medium to high	N	14	Systemic leaf spot activity. Active against soil diseases including white mold.	Should be rotated with other products and MOA for effective disease management programs.
Miravis	Carboxamide (pydiflumetofen)	7	Medium to high risk	Y	14	Exceptional leaf spot activity, strong residual.	Requires tank mix for soil disease control. Rotate with alternative chemistry to reduce leaf spot resistance risk.

GUIDE TO PEANUT FUNGICIDES (cont.)

Product	Chemistry	*WOM	Risk of leaf spot resistance	Feed hay	PHI (days)	Strengths	Limitations
Muscle ADV	Triazole (tebuconazole) + Chloronitrile (chlorothalonil)	3 + M5	Already resistant + low	N	14	Activity against foliar and soil diseases.	Needs Bravo tank- mix for adequate leaf spot control.
Priaxor	Carboxamide (fluxapyroxad) + Strobilurin (pyraclostrobin)	7 + 11	Medium to high	N	14	White mold and leaf spot activity at 8 oz. Has demonstrated excellent late leaf spot control.	Maximum of two appl. per season recommended.
Proline	Triazole (prothioconazole)	3	Medium	N	14	Excellent leaf spot and white mold activity in early season band. CBR suppression in-furrow.	Rotate with alternative chemistry to reduce leaf spot resistance risk.
Propulse	Triazole (prothioconazole) + Carboxamide (fluopyram)	3 + 7	Medium to high	N	14	Excellent leaf spot and white mold activity. CBR suppression infurrow.	Rotate with alternative chemistry to reduce leaf spot resistance risk.
Provost Silver	Triazole (prothioconazole + tebuconazole)	3	High	N	14	High control for major foliar (leaf spot) and soil (WM, Rhizoc.) diseases.	Triazoles vulnerable to leaf spot resistance. Rotate or tank-mix with other chemistry.
Quash	Triazole (metconazole)	3	Medium	N	14	Effective against white mold.	Needs Bravo tank- mix for leaf spot control.
Revytek	Triazole (mefentrifluconazole) + Carboxamide (fluxapyroxad) + Strobilurin (pyraclostrobin)	3 + 7 + 11	Medium to high	Y	14	Systemic and highly effective foliar activity; active against soil diseases. Multiple MOA.	SC white mold data limited.
Topguard	Triazole (flutriafol)	3	Medium	N	7	Systemic leaf spot control, active against white mold.	Triazoles vulnerable to leaf spot resistance. Must be rotated or tank-mixed with other MOA.
Topsin 4.5FL	Benzimidazole (thiophanate-methyl)	1	Very high	Y	14	Topsin adds systemic activity to Bravo. Cost effective, high risk treatment for leaf spot.	Topsin alone very susceptible to resistance. Must be tank-mixed and limited to two applications per year. Little or no soil activity.

GUIDE TO PEANUT FUNGICIDES (cont.)

Product	Chemistry	MOA*	Risk of leaf spot resistance	Feed hay	PHI (days)	Strengths	Limitations
Umbra	Triazole (flutriafol) + Carboxamide (flutolanil)	3 + 7	Medium to high	N	40	Excellent white mold and Rhizoctonia activity, some leaf spot activity.	Leaf spot control requires a tank mix partner (bravo) for effective management.
Velum Total	Carboxamide (fluopyram)	7	Medium to high	N	14	In-furrow control of leaf spot, thrips, and nematodes.	Imidacloprid component often increases TSWV severity.

^{*}MOA = Mode of action group. Treatments without Bravo (chlorothalonil) that share the same MOA group should not be used consecutively to delay leaf spot resistance. There is no single perfect all-around fungicide. The best programs combine several products that complement each other to minimize disease and resistance risk at reasonable cost.

DISEASE RESPONSE CHART FOR PEANUT FUNGICIDES

D. J. J.	D-1-/A	Latellander	YATI YA A A A A A	Rhizoctonia	Cylindrocladium	Web
Product	Rate/A	Late leaf spot	White mold	limb rot	black rot (CBR)	blotch
Absolute	3.5-7 oz	Good	Poor	Good? (7 oz)	None	Good?
Alto	5.5 oz	Good	Fair/Poor Fair/Poor?		Poor	Good
Aproach Prima	6.8 oz	Good	Fair/Poor ?		Poor	Good?
Bravo	1.5 pt	V. Good	None	None	None	Fair
(or generics)						
Convoy¹ +	16-32 oz	Good	V. Good	V. Good	None	Fair
Bravo	+ 1.5 pt					
Domark	5.25-6.9	Good	None	None	None	Good?
	OZ					
Evito	5.7 oz	Good	Good	?	Poor	Good?
Elast ³	15 oz	Fair	None	None	None	None
Elatus	7.3-9.5 oz	Good/V. Good	Ex.	V. Good/Ex.?	Poor	Good
Endura	8-10 oz	Good	Fair	?	Poor	Good
Fontelis	16 oz	Good	Ex.	Good/V. Good?	Poor	?
tebuconazole	7.2 oz +	V. Good	V. Good	V. Good	Poor/Fair	Good?
+ Bravo	1-1.5 pt					
Headline	6-12 oz	Fair/Good	Fair (12-15 oz)	Good/V. Good?	Poor	Ex.
Lucento	5.5 oz	Good	Good	?	?	?
Miravis	3.4 oz	Ex.	None	None	None	V. Good?
Priaxor	4-8 oz	V. Good/Ex.	Good/V. Good	V. Good/Ex.?	Poor	Good?
			(6-8 oz)	(8 oz)		
Proline	5.7 oz	Ex.	Ex.	V. Good	Good (in-furrow)	Good?
Propulse	13.6 oz	Ex.	Ex.	V. Good	V. Good/Ex.	Good?
					(in-furrow)	
Provost Silver	13 oz	V. Good	V. Good	V. Good	Poor/Fair	Good?
Provost Opti +	10.7 oz +	Ex.	V. Good	V. Good	Poor/Fair	Good?
Microthiol	5 lb					
Disperss						
Quash + Bravo	3-4 oz +	V. Good	V. Good	?	Poor?	Good?
	1 pt					
Revytek	8-15 oz	V. Good/Ex.	V. Good?	?	?	?
Topguard	7-14 oz	Fair/Good	Good	?	None	Good?
Topsin 4.5FL ⁴	8-10 oz +	V. Good ⁴	None	Fair?	None	Fair?
+ Bravo	1.5 pt					
Umbra +	19-38 oz	V. Good	V. Good/Ex.	V. Good	None	Fair
Bravo	+ 1 pt					

*Ratings are based on the relative performance of the listed application rates. Effective disease control and resistance prevention requires multiple application programs with a combination of materials. None = no control; **Poor** = low level of control; **Fair** = erratic control or suppression only; **Good** = controls typical disease pressure; **V. Good** = very good: better than average disease control; **Ex.** = excellent: consistent superior control.

¹Convoy can be applied up to 32 oz/A for maximum white mold control, but both must be tank-mixed with Bravo or alternative for leaf spot control.

²Check with your buying point: peanuts treated with **propiconazole** may not be accepted for international export (European Union).

³**Elast** is not recommended for highly susceptible Virginia-type varieties.

⁴Topsin is highly effective against leaf spot as a tank-mix with Bravo. Never use Topsin alone, and never exceed 2 total Topsin applications per season.

PEANUT NEMATODE CONTROL

Dan Anco, Extension Peanut Specialist John D. Mueller, Extension Plant Pathologist

Nematodes have been a relatively minor problem on peanuts in South Carolina. Peanut root-knot (race 1) nematode is capable of causing severe losses, but economic injury has been very rare. Lesion nematode frequently causes hull injury on green peanuts and can cause yield reduction under extremely high populations. Sting nematode is rarely found in peanut fields in South Carolina, but when observed damage can be severe even at relatively low populations. Hull injury from nematode infection can also lead to increased fungal colonization and disease of pods.

Nematode management is not recommended for peanuts in South Carolina unless injury or damage to peanuts has been documented. Crop rotation and resistance are the most economical and desired management strategies for minimizing nematode problems. A nematode resistant variety (Georgia 14N, Tifguard, TifNV-High O/L) is recommended for fields with a documented history of peanut root-knot nematode injury on peanut. A fumigant like Telone II (field-wide: 6 - 9 gal/A, in-row: 4.5 - 6 gal/A) or Vapam HL (6.61 fl oz/100 linear row ft) applied 2 weeks at a depth of 12" prior to planting can be used to suppress nematodes. Alternatively, Velum Total (18 fl oz/A) can be applied in-furrow or through root-zone chemigation to manage nematodes near the taproot. Propulse (13.6 fl oz/A) can be applied at pegging (\sim 45 DAP) to manage nematodes in the fruiting zone but must be watering in to be effective (0.10 - 0.25 in/A water). AgLogic 15G (aldicarb) (7 lb/A at-planting, with an optional pegging application at 10 lb/A) is labeled for use in nematode management, though current supply may be limited.

Peanuts are an excellent rotation crop to suppress Reniform, Southern Root-knot and Columbia lance nematodes in cotton.

Field Crop Hosts for Common Nematodes

	ricia crop flosts for common vematoues												
	Root-knot												
		Peanut	Peanut				Soybean						
Crop	Southern	race 1	race 2	Northern	Lesion	Lance	cyst	Sting	Ring	Reniform			
Peanut	-	+	-	+	+	-	-	±	+	-			
Cotton	+	1	-	-	+	+	-	+	+	+			
Corn	+	+	+	+	+	+	-	+	±	-			
Soybean	+	+	+	+	+	+	+	+	±	+			
Tobacco	+	+	+	+	+	-	-	-	+	+			
Small grain	+	+	+	+ - (wheat)	+	+	-	+	+	-			
Grain sorghum	+	+	+	?	+	?	-	+	-	-			
Tomato	+	+	+	+	+	-	-	+	+	?			

⁺ indicates host; - indicates non-host; ± indicates host reaction can vary based on population. Adapted by J. D. Mueller from: Powell, W. M. 1990. Plant susceptibility to major nematodes in Georgia. Univ. of Georgia Extension Bulletin 904; and Dickerson, O. J., J. H. Blake, and S. A. Lewis. 2000. Nematode guidelines for South Carolina. Clemson Univ. Extension Circular 703.

WEED CONTROL IN SMALL GRAINS

Mike Marshall, Extension Weed Specialist

Preplant/Burndown Herbicides for Weed Management in Small Grains

Herbicide	Rate/Ac	re Broadcast	Mode of Action	Preharvest	Restricted
Herbicide	Formulation	Active Ingredient	Mode of Action	Interval	Entry Interval
Paraquat 2S	2.0-4.0 pt	0.5-1.0 lb	22	60 days	24 hours
Paraguat 3S	1.7-2.7 pt	0.64-1.01 lb			

Comments: Labeled for use in barley and wheat only. GRAMOXONE is a RESTRICTED USE PESTICIDE. Add non-ionic surfactant at 1 pt per 100 gal of spray solution or crop oil concentrate at 1 gal per 100 gal of spray solution. If weed density is high, use a higher spray volume to ensure complete coverage of the weeds. Use the higher rates for larger weeds.

Glyphosate				7 days	4 hours
acid equivalent (ae)					
5.5 SL (4.5 lb ae)	11-32 fl oz	0.38-1.13 lb ae	9		

Comments: Labeled for for use in oats, wheat, barley, and rye. Apply 2 to 4 weeks before planting date to control existing summer annual grass and broadleaf weeds and reduce competition with small grain seedlings.

Glyphosate (various)	11-32 fl oz	0.38-1.13 lb ae	9	45 days	4 hours
+					
T	0.4				
Harmony Extra SG	0.45-0.9 oz				
(thifensulfuron		0.0094-0.0188	2		
+		+			
		•	2		
tribenuron)		0.0047-0.0094	2		

Comments: Harmony Extra SG labeled for burndown use in wheat, triticale, and barley only. GLYPHOSATE + HARMONY EXTRA SG may be used as a burndown treatment prior to, or shortly after planting (but before crop emergence). Consult glyphosate product to determine if an adjuvant is needed. If an adjuvant is needed, then add NIS (80% active or greater) at 1 qt/100 gallons of spray solution plus urea ammonium nitrate (28-32% N) or ammonium sulfate (AMS) at 2 lb/A.

Sharpen 2.85 SC	1.0-2.0 fl oz			30 days	12 hours
(saflufenacil)		0.022-0.045 lb	14		

Comments: *SHARPEN is labeled for use in wheat, oats, barley, rye, and triticale.* Apply SHARPEN for early burndown and/or limited residual control of broadleaf weeds. For optimum burndown activity, add methylated seed oil (MSO) at 1 gal per 100 gal plus ammonium sulfate (AMS) at 8.5 to 17 lbs per 100 gals or urea ammonium nitrate (UAN) at 1.25 to 2.5 gals per 100 gals of spray volume. Do not apply more than 4.0 fl oz/A of SHARPEN per cropping season.

Valor SX 51WDG (flumixoazin)	2.0 oz	0.064 lb	14	 12 hours
Valor EZ 4SC	2.0 fl oz			

Comments: *VALOR SX is labeled for use in wheat only*. For preplant weed control use only in no-till or minimum tillage fields where previous year's crop residue has not been incorporated into the soil. Plant wheat no sooner than 7 days after VALOR SX application. Do not irrigate between emergence and spike growth stage. Wheat must be planted a minimum of 1 inch deep. Do not graze until wheat has reached 5 inches in height. Do not apply more than 2.0 oz/A of VALOR SX during a single growing season.

Weed Response to Herbicides for Small Grain Weed Management¹

	PRE POSTEMERGENCE																					
	IKL									10	JIL	MILL	GLIV	CL								1
	Sharpen	Anthem FLEX	Axial XL	Axiom	Banvel/Clarity	Beyond ²	Express	Fierce	Finesse	Harmony Extra	Huskie	MCPA	Osprey	Peak	PowerFlex HL	Quelex	Sentrallas	Starane Ultra	Valor SX	WideMatch	Zidua	2,4-D
barley, little	P	G	P	G	P	G	P			P	P	P		P		P	P	P		P		P
bluegrass, annual	P	G	P	G	P	G	P		P	P	P	P	GE	P	P	P	P	P		P		P
buttercup			P		F	P			G	GE	G			G		G				G		G
cheat	Р	F	P	Е	P	G	Р			Р	Р	Р	P	Р	FG	Р	Р	Р		P		Р
chickweed, common	F	GE	P	G	G	F	G	GE	G	FG	GE	P	F	G	FG	Е	GE	GE	GE	GE	GE	P
cornflower			P		FG				F	P			P	G	P	G	G			G		G
cudweed			Р	G	GE	G				Е	GE	GE				Е				GE		GE
dock, curly			P	P	F	P	Е	FG		Е	G	P	P		P		G		F	F		P
eveningprimrose, cutleaf		G	P	GE	G		F	FG		F	GE	Е	P	G	P		F		FG	G	G	Е
garlic, wild			P	P	F	P	P	P	P	E	P	P	P	GE	P		P	P		P		F
geranium, Carolina			P	F	G	G	G		GE	G		G				G	G			G		F
henbit	F	GE	P	GE	F	G	F	GE	G	G	GE	P	G	GE	FG	Е	F	F	GE	G	GE	P
horseweed	G	GE	P		GE		F	GE		F	GE	F	P		P	Е	F	F	GE	GE	GE	G
knawel			P		G					G						G	GE					P
mustard, wild	G	GE	P	G	F	F	G	GE	G	Е	GE	GE	GE	GE	GE	GE	G	F	G	F	GE	GE
pepperweed, Virginia		G	P		F			GE		G	GE					GE			G		G	Е
pennycress, field			P		F		F		G	G	GE		GE	G		G		F		F		G
radish, wild		GE	P	G	F	F	F	GE	G	Е	GE	GE	G	GE	GE	P	F		G	F	GE	GE
ryegrass, Italian ACCase-resistant ALS-resistant	P P P	E E E	E P E	G G G	P P P	G G G	P P P	E E E	F F P	P P P	P P P	P P P	E E P	P P P	E E P	P P P	P P P	P P P	E E E	P P P	E E E	P P P
shepherdspurse		GE	P		FG		G	GE	G	Е	GE	GE		GE		Е	G		G	P	GE	GE
spurry, corn				P	GE		GE	GE		GE						F						G
swinecress			P	G						Е	GE	G	Е			Е	G					G
thistles			Р	G	GE	G			GE	FG	Е	G		GE		Е		F		GE		G
vetch			P	G	Е	P	F		GE	P	Е		PF		P	Е				GE		G

^{**}Ikey to Response Ratings: E = excellent control, 90% or better; G = good control, 80 to 90%; F = fair control, 70 to 80%; P = less than 70% control; --- = Insufficient Data.

Preemergence Herbicides for Weed Management in Small Grains

Herbicide	Rate/Ac	re Broadcast	Mode of Action	Preharvest	Restricted
nerbicide	Formulation	Active Ingredient	Mode of Action	Interval	Entry Interval
Sharpen 2.85 SC	1.0-2.0 fl oz			30 days	12 hours
(saflufenacil)		0.022-0.045 lb	14		

Comments: SHARPEN is labeled for use in wheat, oats, barley, rye, and triticale. Apply SHARPEN right after planting small grains for controlling emerged broadleaf weeds and/or limited residual control of broadleaf weeds. For optimum activity of emerged weeds, add methylated seed oil (MSO) at 1 gal per 100 gal plus ammonium sulfate (AMS) at 8.5 to 17 lbs per 100 gals or urea ammonium nitrate (UAN) at 1.25 to 2.5 gals per 100 gals of spray volume. Do not apply more than 4.0 fl oz/A of SHARPEN per cropping season. Do not apply after small grain emergence or crop injury will occur.

²Use only on Clearfield wheat varieties.

Delayed Preemergence/Early Postemergence Herbicides for Weed Management in Small Grains

Herbicide	Rate/Ac	re Broadcast	Mode of Action	Preharvest	Restricted
nerbicide	Formulation	Active Ingredient	Mode of Action	Interval	Entry Interval
Anthem FLEX 4SE	2.0-2.7 fl oz			7 days	12 hours
(pyroxasulfone		0.058-0.082 lb	15		
+		+			
carfentrazone)		0.004-0.006 lb	14		

Comments: Labeled for wheat only. Apply ANTHEM FLEX from spiking up to 4^{th} tiller growth stage. Wheat must be planted at least 1 inch deep. Under high moisture conditions, crop may experience temporary injury response, but will rapidly outgrow these effects and develop normally with no reduction in yield. Controls little barley, annual bluegrass, rattail fescue, and annual ryegrass. Do not apply to durum wheat. Do not apply preplant incorporated in wheat. Do not apply more than 4.55 fl oz/A of ANTHEM FLEX per cropping season. Do not seed wheat deeper than 1.5 in after a preplant application or before a preemergence or delayed preemergence application. Do not apply preplant, preemergence, or early postemergence to broadcast seeded wheat. Do not harvest, feed, or graze treated wheat withing 7 days of application of ANTHEM FLEX. Do not irrigate fields after a preemergence or delayed preemergence application until the spike growth stage. **Rainfast interval = 1 hour**.

Axiom 68 WDG	4.0-8.0 oz			30 days	12 hours
(flufenacet		0.14-0.27 lb	15	·	
+		+			
metribuzin)		0.03-0.07 lb	5		

Comments: *Labeled for wheat only.* AXIOM contains metribuzin, which may injure certain wheat varieties, consult label for details. Apply AXIOM from spike to 2-leaf growth stage. Wheat must be planted at a depth of 1.0-2.0 in deep or injury may occur. Controls henbit, wild radish, chickweed, and annual bluegrass. Activity on annual ryegrass is good (up to the 1 leaf growth stage), depending on timely rainfall after application. For sequential applications, do not apply more than 10 oz/A of AXIOM per growing season. Do not graze winter wheat within 30 days of an Axiom application.

Fierce 76 DF	1.5 oz			 12 hours
(flumioxazin		0.040 lb	14	
+		+		
pyroxysulfone)		0.031 lb	15	

Comments: Labeled for wheat only. Apply FIERCE when 95% of wheat is in the spike to 2-leaf growth stage. Controls emerged ryegrass up to 0.5 in in height. Wheat must be planted a minimum of 1.0 in deep or crop injury may occur. Do not apply to fields where wheat seed has been broadcast and shallow incorporated. Do not tank mix FIERCE with any adjuvant, fertilizer, or other pesticide or severe wheat injury will occur. Apply FIERCE in 10 to 15 gallons per acre of water to ensure adequate coverage of emerged ryegrass. Do not apply more than 1.5 oz/A of FIERCE per growing season.

Zidua 85 WG (pyroxysulfone)	1.0-2.5 oz	0.053-0.133 lb	15	7 days	12 hours
Zidua SC 4.17SC	1.75-4.0 fl oz	0.057-0.130 lb			

Comments: *Labeled for wheat only.* Apply ZIDUA when wheat is in the early spike (at least 0.5 in shoot) to 4th tiller growth stage. Do not apply ZIDUA early preemergence (0.5 in shoot to full spike stage) to broadcast seeded wheat fields. Do not irrigate after a ZIDUA application during the early spike growth stage until wheat is at the full spike stage. Do not plant wheat deeper than 1.5 inches before an early preemergence application of ZIDUA. Do not apply ZIDUA to flood prone fields or fully saturated soils. Do not apply more than 2.5 oz/A of ZIDUA per growing season. Wheat forage or hay maybe grazed or fed 7 or more days after application.

Postemergence Herbicides for Weed Management in Small Grains

Herbicide	Rate/Ac	re Broadcast	Mode of Action	Preharvest	Restricted
nerbicide	Formulation	Active Ingredient	Mode of Action	Interval	Entry Interval
Axial XL 0.42 SL (pinoxaden)	16.4 fl oz	0.054 lb	1	60 days (grain)	48 hours

Comments: Labeled for wheat and barley only. Apply from 2-leaf to the pre-boot stage. No other surfactants are required. See label for tank mix partners. Do not graze livestock or harvest forage for hay from treated wheat and barley for a minimum of 30 days following application. Wheat and barley straw may be fed to livestock 60 days after application. AXIAL may be mixed in a spray solution containing up to 50% liquid nitrogen fertilizer. **Rainfast interval = 30 minutes.**

Resistance Management: ACCase-resistant (MOA=1) Italian ryegrass populations are well documented in South Carolina. Tank mix additional modes-of-action, such as AXIOM, FIERCE, ZIDUA, or PROWL H2O, to your herbicide program for resistance management.

Banvel 4SL	2.0-4.0 fl oz	0.0625-0.125 lb	4	7 days	24 hours
(dicamba)				(grain/hay/forage)	

Clarity 4SL

Comments: Labeled for wheat, barley, and oats. Apply BANVEL or CLARITY after tillering but before crop reaches the jointing growth stage. Do not tank mix 2,4-D with BANVEL or CLARITY in oat. Best results are obtained if applied when daytime temperatures are above 50 F. Applications of BANVEL or CLARITY to small grains during periods of rapid growth may result in crop leaning. This condition is temporary and will not impact yields. Liquid nitrogen may be used as the carrier. **Rainfast interval = 4 hours.**

Beyond 1 AS	4.0-6.0 fl oz	0.031-0.047 lb	2	0 days	4 hours
(imazamox)					

Comments: FOR USE ONLY on CLEARFIELD and CLEARFIELD PLUS WHEAT VARIETIES! Apply BEYOND early postemergence when weeds are actively growing from the two to four leaf stage to control wild radish and henbit. BEYOND will provide limited suppression of emerged Italian ryegrass but does not provide residual control of Italian ryegrass. Apply with NIS at 1 qt per 100 gal of spray solution and a nitrogen fertilizer solution such as UAN at 1-2 qt/A or AMS at 1.5-3 lbs/A. Do not apply BEYOND to CLEARFIELD or CLEARFIELD PLUS wheat when cold temperatures (<40 F maximum daily temperatures) are expected within 1 week of application. Do not apply more than 8 oz/A per season. Do not make sequential applications of BEYOND less than 14 days apart because of increased potential for crop response. **Rainfast interval = 1 hour.**

Express 75 WDG	0.25-0.5 oz	0.012-0.023 lb	2	45 days	12 hours
(tribenuron)				(grain/straw)	

Comments: Labeled for wheat and barley only. Apply EXPRESS from the 2-leaf stage up to flag leaf emergence. Add 0.5 to 4 pt of NIS per 100 gal of spray solution plus 2 qt/A of UAN or 2 lb/A of AMS. EXPRESS alone provides partial control of wild garlic, henbit, and wild radish. Tank mix with 0.25 to 0.375 lb a.i. of MCPA for improved control of wild radish (less than 6" diameter rosette) Do not apply EXPRESS within 60 days of an in-furrow organophosphate insecticide application. **Rainfast interval = 2-3 hours.**

Finesse 75 WDG	0.2-0.4 oz		None	4 hours
(chlorsulfuron	0.0078-0.0156 lb	2		
+	+			
metsulfuron)	0.0016-0.0031 lb	2		

Comments: Labeled for wheat and barley only. Apply FINESSE from the 1-leaf stage up to just before the boot stage. Add NIS at 0.125 to 0.5% v/v (0.5 to 2 qt per 100 gal of spray solution). Do not apply FINESSE within 60 days of an infurrow organophosphate insecticide application. Plant only STS-soybeans following wheat/barley harvest. Do not apply more than one application of FINESSE per growing season. Do not use low rates of liquid nitrogen fertilizer solution as a substitute for surfactant (NIS). **Rainfast interval = 6 hours.**

Postemergence Herbicides for Weed Management in Small Grains (cont)

Howhields	Rate/Acre Broadcast		Mada e Astian	Preharvest	Restricted
Herbicide	Formulation	Active Ingredient	Mode of Action	Interval	Entry Interval
Harmony Extra 50SG (thifensulfuron	0.45-0.9 oz			45 days (grain)	12 hours
+		0.0094-0.0188 lb			
tribenuron)		+ 0.0047-0.0094 lb	2		
Nimble 75 WDG	0.3-0.6 oz		2		

Comments: Labeled for wheat, barley, and oats. The maximum is rate for HARMONY EXTRA SG in oats is 0.6 oz/A (0.4 oz/A NIMBLE/HARMONY EXTRA XP). For control of small (2-4 inches), actively growing broadleaf weeds including wild radish and henbit. Apply when wild garlic is less than 12 inches tall. Apply to crop after the 2-leaf stage but before flag leaf is visible. Add NIS at 1 qt/100 gallons of spray solution. For wild radish control in barley and wheat, use 0.6-0.9 oz/A rate of HARMONY EXTRA 50 SG with TotalSol (0.5-0.6 oz of HARMONY EXTRA XP 75 DF or NIMBLE 75 WDG). Do not tank mix with MALATHION insecticide or severe crop injury will occur. If liquid nitrogen is the carrier, reduce surfactant rate to 0.5-1.0 pt per 100 gal of solution (to reduce potential foliar burn). For improved control of wild radish, tank mix HARMONY EXTRA with 2,4-D or MCPA. Do not use surfactant if applying with 2,4-D or MCPA in a nitrogen fertilizer carrier. Do not harvest treated crop for forage within 7 days or hay within 30 days of HARMONY EXTRA application. **Rainfast interval = several hours of dry weather.**

Huskie 2.06EC	11-15 fl oz			60 days	24 hours
(pyrasulfotole		0.027-0.036 lb	27	(grain/straw)	
+		+			
bromoxynil)		0.15-0.20 lb	6		

Comments: Labeled for wheat, barley, rye, and triticale. HUSKIE is a RESTRICTED USE PESTICIDE. Apply HUSKIE in a minimum of 10 gallons of water per acre from the fully expanded first true leaf up to flag leaf emergence. See HUSKIE label for instructions on aerial applications. Add NIS at 1 qt per 100 gal of spray solution plus AMS at 1 lb/A. Do not use air induction or flood jet nozzles for ground applications of HUSKIE. Treat broadleaf weeds when they are small and actively growing. Do not apply more than 15 fl oz/A of HUSKIE per application. Do not make more than one application of HUSKIE per season. Do not apply HUSKIE in a tank mixture with a TEBUCONAZOLE fungicide. Tank mixing HUSKIE with fungicides may cause temporary yellowing, leaf burn, and/or height reduction of the crop. Do not graze or harvest forage within 25 days after application. **Rainfast interval = 1 hour.**

MCPA amine 4L	0.5-1.0 pt	0.25-0.5 lb	4	7 days	48 hours
MCPA ester 4L	0.5-1.0 pt	0.25-0.5 lb			

Comments: Labeled for wheat, barley, oats, and rye. For control of winter weeds, such as wild mustard, wild, and shepherdspurse apply after crop has reached to 3- to 4-leaf stage up to the boot stage. Do not graze or harvest forage on treated areas within 7 days of slaughter. **Rainfast interval = N/A (suggest 1 hour).**

Osprey 4.5SC	4.75 oz	0.013 lb	2	60 days	4 hours
(mesosulfuron)				(grain/straw/hay)	

Comments: Labeled for wheat only. For control ACC-ase annual ryegrass and other broadleaf weeds. Applications may be made from time of emergence up to the jointing stage of development. Apply with NIS at 2 qt/100 gal and UAN at 1-2 qt/A or AMS at 1.5-3 lb/A. MSO at a rate of 1.5 pt/A in a minimum of 10 gallons carrier per acre may be substituted for the NIS and nitrogen additives. OSPREY may be applied in a fertilizer solution; however, nitrogen must not exceed 15% of the total volume (1.5 gallons of Nitrogen in 10 gallons of spray solution). A NIS at 1 qt/100 gal is required for fertilizer carrier applications. The use of a fertilizer/water carrier will increase potential for crop response. Tank mix partners include MCPA, BUCTRIL, EXPRESS, FINESSE, HARMONY EXTRA, STRATEGO, TILT, TOPSIN M, WARRIOR, SEVIN XLR, Z-CYPE. Do not apply more than 4.75 oz/A per season. Do not apply OSPREY within 30 days of harvest wheat for forage. Do not tank mix and apply OSPREY with MALATHION, MANCOZEB, DI-SYSTON, or METHYL PARATHION insecticides. **Rainfast interval = 4 hours.**

Resistance Management: ALS-resistant (MOA=2) Italian ryegrass populations are well documented in South Carolina. Tank mix additional mode-of-actions such as AXIOM, FIERCE, ZIDUA, or PROWL H2O to your herbicide program for resistance management.

Postemergence Herbicides for Weed Management in Small Grains (cont)

Uarbiaida	Rate/Ac	re Broadcast	Made of Astion	Preharvest	Restricted Entry Interval
Herbicide	Formulation	Active Ingredient	Mode of Action	Interval	
Peak 57DG (prosulfuron)	0.5 oz	0.0178 lb	2	60 days (grain)	12 hours

Comments: Labeled for wheat, barley, triticale, rye, and oats. Apply to crop after spike stage but before the 2^{nd} node (Feekes scale 7) is detectable during elongation. For control of small (2-6 inches), actively growing winter weeds including wild radish, wild mustard, shepherdspurse, and wild garlic. Apply when wild garlic is less than 8 inches tall. Add NIS at 1 qt/100 gallons of spray solution. Do not make foliar or soil application of any organophosphate insecticide within 15 days before or 10 days after PEAK application. Do not irrigate with 4 hours of PEAK application. Do not apply PEAK to crops that under severe stress due to drought, cold weather, hail, wind damage, sand blasting, flooding, or nutrient defienciency. Do not graze or feed forage from treated areas to livestock until 30 days after application. Tank mix partners include BANVEL, BUCTRIL, MCPA, and 2,4-D. **Rainfast interval = 4 hours.**

PowerFlex 7.5DF	3.5 oz	0.016 lb	2	60 days	12 hours
(pyroxsulam)				(grain)	

PowerFlex HL 13DF 2.0 oz

Comments: *Labeled for wheat only.* For control of ACCase-resistant annual ryegrass and other annual grass and broadleaf weeds. Apply from 3-leaf to jointing stage. Apply with NIS at 1 to 2 qt/100 gal of spray solution or COC at 1.0-1.25 gal/ 100 gal of spray solution. Application of ammonium nitrogen fertilizer (topdress) 7 days before or after an application of POWERFLEX/HL can result in stunting and foliar crop burn; therefore, do not apply topdress during this time period. If applied in fluid fertilizer, reduce NIS rate to 1 qt/100 gal of spray solution. Do not apply an organophosphate insecticide within 5 days before or 5 days after an application of POWERFLEX/HL. Do not apply more 0.016 lb ai of PYROXSULAM per acre per growing season. Do not cut treated crop for hay within 28 days following application. Do not graze treated crop within 7 days of application. **Rainfast interval = 4 hours.**

Resistance Management: ALS-resistant (MOA=2) Italian ryegrass populations are well documented in South Carolina. Tank mix additional mode-of-actions such as AXIOM, FIERCE, ZIDUA, or PROWL H2O to your herbicide program for resistance management.

Prowl H20 3.8 CS	1.5-3.0 pt	0.71-1.43 lb	3	60 days	24 hours
(pendimethalin)	-				

Comments: *Labeled for wheat only.* Apply PROWL H2O prior to weed emergence from the 1-leaf growth stage up to before the flag leaf is visible. Emerged weeds will not be controlled by PROWL H2O. Plant wheat seed at least 1/2-inch to 1-inch deep to avoid crop injury. Do not apply more than 3.0 pt of PROWL H2O per acre per season.

Quelex 20DF	0.75 oz			60 days	12 hours
(halauxifen-methyl		0.00047 lb	2	(grain)	
+		+			
florasulam)		0.00047 lb	4		

Comments: Labeled for wheat, barley, and triticale. Apply QUELEX from the 2-leaf growth stage up to flag leaf emergence. Target the QUELEX application when broadleaf weeds are actively growing and in the 2 to 4 leaf growth stage (less than 4 inches tall or diameter). Applications during warm, wet conditions will enhance QUELEX activity on broadleaf weeds; however, cold and/or dry conditions may result in erratic control and subsequent weed regrowth. QUELEX may be applied in a fluid fertilizer spray solution (nitrogen). Use a non-ionic surfactant at a maximum rate of 0.25 %v/v when applying QUELEX in a liquid nitrogen carrier solution. Do not apply more than 0.75 oz of QUELEX per acre per growing season. Do not apply QUELEX within 21 days of cutting small grains for hay. Do not allow livestock to graze on treated crops for 7 days following application of QUELEX. Do not use compost plant material from the treated area. **Rainfast interval = 4 hours**.

Postemergence Herbicides for Weed Management in Small Grains (cont)

Rate/Acre Broadcast		Mada of Astion	Preharvest	Restricted	
Herbicide	Formulation	Active Ingredient	Mode of Action	Interval	Entry Interval
Sentrallas 1.550D (thifensulfuron	7-14 fl oz	0.014-0.027 lb +	2	45 days (grain)	24 hours
fluroxypyr)		0.07-0.14 lb	4		

Comments: Labeled for wheat, barley, and oats. The maximum use rate for oats is 9 fl oz/A. Apply SENTRALLAS from the 2-leaf growth stage up to just before flag leaf emergence. Add non-ionic surfactant at 0.5 to 2.0 pt per 100 gallon of spray solution plus an ammonium containing fertilizer, such as AMS at 2 qt/A or UAN at 2 lb/A. Target application when broadleaf weeds are actively growing and less than 4 inches tall or diameter. Warm and moist conditions will promote weed growth and enhance SENTRALLAS activity on broadleaf weeds; however, cold or drought stress may result in poor control and subsequent weed regrowth. Do not apply SENTRALLAS to wheat, oat, or barley that is stressed by drought, low fertility, water saturated soil, disease or insect damage, as crop injury may occur, particularly during the 2- to 5-leaf growth stage. Do not make more than one application of SENTRALLAS per year in oats. Tank mix partners include 2,4-D, MCPA, DICAMBA, EXPRESS, ALLY, WIDEMATCH, or STINGER. Do not use SENTRALLAS plus MALATHION insecticide because crop injury may occur. Do not graze or harvest treated forage within 7 days of application. Do not harvest treated hay within 30 days of application. **Rainfast interval = 1 hour.**

Starane Ultra 2.8EC	0.3-0.4 pt			40 days	24 hours
(fluroxypyr)		0.105-0.14 lb	4	(grain/straw)	

Comments: Labeled for wheat, barley, oats, and triticale. Apply STARANE ULTRA from the 2-leaf growth stage up to and including flag leaf emergence for control of broadleaf weeds, such as chickweed and bedstraw. STARANE ULTRA provides suppression of mustard and marestail. Tank mix with 2,4-D or MCPA for improved control of mustards and marestail. Apply to susceptible weeds before they reach 8 inches tall or vining Do not allow livestock to graze treated areas or harvest treated forage within 7 days of application. Do not apply STARANE ULTRA within 14 days of cutting for hay. Do not apply more than 0.7 pint per acre of STARANE ULTRA per season. Do not apply under conditions which favor drift onto nearby, sensitive crops. **Rainfast interval = 1 hour.**

WideMatch 1.5EC	1.0-1.33 pt			40 days	12 hours
(clopyralid	•	0.09375-0.125 lb	4	(grain/straw)	
+		+			
fluroxypyr)		0.09375-0.125 lb	4		

Comments: *Labeled for wheat, barley, and oats.* Apply from the 3-leaf growth stage up to flag leaf emergence. For control of weeds (less than 4 inches tall), such as chickweed, red sorrel, and thistles. Do not apply more than 1.33 pt of WIDEMATCH per acre per growing season. Apply to susceptible weeds before they reach 4 inches tall or vining. Do not allow livestock to graze treated areas or harvest treated forage within 7 days of application. WIDEMATCH may be tank mixed with other products labeled for postemergence applications in wheat, barley, and oats. Do not apply under conditions which favor drift onto nearby, sensitive crops. **Rainfast interval = 6 hours.**

2,4-D 4L amine/ester	0.5-1.0 pt	0.25-0.5 lb	4	14 days	12 hours
----------------------	------------	-------------	---	---------	----------

Comments: *Labeled for wheat, barley, oats, and rye.* Oats are less tolerant of 2,4-D than barley, wheat, or rye. For fall seeded oats, use the lower rate to avoid injury. For control of weeds such as vetch, wild mustard and radish, apply after crop is fully tillered but before jointing. Do not apply under conditions which favor drift onto nearby, sensitive crops. **Rainfast interval = N/A (suggest 1 hour).**

Harvest Aids for Small Grains

Herbicide	Rate/Ac	re Broadcast	Mode of Action	Preharvest	Restricted	
nei bicide	Formulation	Active Ingredient	Mode of Action	Interval	Entry Interval	
Glyphosate acid equivalent (ae)			9	7 days	12 hours	

5.5 SL (4.5 lb ae) 22 fl oz 0.75 lb ae

Comments: *Labeled for wheat and barley.* Apply GLYPHOSATE after hard dough stage of grain (30% or less grain moisture) at least 7 days before harvest. Do not apply to wheat or barley grown for seed. Do not apply more than 0.75 lb ae/A for a preharvest application. **Rainfast interval = N/A (suggest 1 hour).**

Valor SX 51WDG	1.5-2.0 oz	0.048-0.064 lb	14	10 days	12 hours
(flumixoazin)					

Valor EZ 4SC 1.5-2.0 fl oz

Comments: Labeled for wheat only. Apply VALOR SX after wheat reaches the hard dough stage and grain moisture is less than 30%. GLYPHOSATE is the recommended tank mix partner to control existing weeds and aid in harvest. Apply in a minimum of 10 gallons spray solution per acre by ground application and a minimum of 5 gallons per acre by aerial application. For proper desiccation, add a methylated seed oil which contains at least 15% emulsifiers and 80% oil at 1 qt/A plus a spray grade nitrogen source (either ammonium sulfate at 2-2.5 lb/A or 28-32% nitrogen solution at 1-2 qt/A). **Rainfast interval = N/A (suggest 1 hour).**

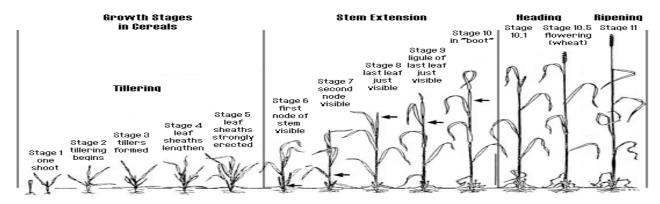
Sharpen 2.85 SC	1.0-2.0 fl oz			3 days	12 hours
(saflufenacil)		0.022-0.045 lb	14		

Comments: Labeled for use in wheat, barley, and triticale. Apply SHARPEN after crop has reached physiological maturity (hard dough stage and grain moisture is less than 30%). Thorough spray coverage is essential for optimum dessication and weed control. Apply in a minimum spray volume of 10 gallons per acre by ground and 5 gallons per acre by air. Add methylated seed oil (MSO) at 1 gal per 100 gal plus ammonium sulfate (AMS) at 8.5 to 17 lbs per 100 gals or urea ammonium nitrate (UAN) at 1.25 to 2.5 gals per 100 gals of spray volume. Do not apply more than 2.0 fl oz/A of SHARPEN per cropping season for dessication uses. SHARPEN may be tank mixed with GLYPHOSATE for additional preharvest weed dessication (increases PHI to 7 days). Do not apply SHARPEN to barley, wheat, or triticale grown for seed production. SHARPEN treated barley, wheat, and triticale straw may be grazed or fed to livestock.

2,4-D 4L amine/ester 1.0 pt 0.5 lb 4 14 days 12 hours

Comments: Labeled for wheat, barley, oats, and rye. Apply 2,4-D when grain is in the hard dough stage or later to control weeds that may interfere with harvest or to suppress perennial weeds at least 14 days before harvest. Do not apply from early boot to milk stage of growth development. Do not apply more than 1.0 pt/A per application or under conditions which favor drift onto nearby, sensitive crops. **Rainfast interval = N/A (suggest 1 hour).**

Feekes Growth Stages of Cereals:



SMALL GRAIN INSECT CONTROL

David Gunter, Extension Feed Grain Specialist

Pest	Product	Rate /acre	Comments
Aphids	Seed Treatments		Preventative aphid treatment for barley yellow dwarf
	Enhance AW	4.0 oz / 100	virus suppression is recommended for high yield wheat
	Gaucho 600,	lb	and oat production under SC conditions. Either seed
	Axcess,	0.8 fl oz /	treatment or foliar pyrethroid application are both
	Attendant 600	100 lb	effective.
	Gaucho XT		
	Cruiser 5FS	3.4 fl oz /	Seed treatments provide early season control of aphids
	NipsIt Inside	100 lb 1.0 fl oz / 100 lb	and barley yellow dwarf. Seed treatments also suppress Hessian fly but will not control heavy HF infestations. For Hessian fly suppression, Enhance AW 4 oz / 100 lb, 1.6 fl
	<u>Foliar</u>	0.75-1.79 fl	oz / 100lb Gaucho 600, or 1.33 fl oz / 100lb Cruiser is
	Karate Z, others	oz/ 100 lb	recommended.
	rarace 2) others	02/ 100 10	recommended
	Warrior, Silencer, others, 1EC	1.3 – 1.9 oz (1 gal / 100- 66 ac)	A foliar pyrethroid application in topdress N by mid- February (early Feb. for best results) is also highly effective in suppressing aphid virus transmission.
	Baythroid XL 1EC	2.6 - 3.8 oz (1gal /50-33 ac)	Aphid treatments are most likely to be profitable on early-planted high-yield-potential wheat (60+ bu/ac). The key pest is the oat-bird cherry aphid which is the major vector or carrier of barley yellow dwarf virus. This aphid
	Declare, Prolex	acj	typically has a dark green body with reddish area on the "rear end".
	Proaxis 0.5	2.4 fl oz (1 gal / 53 ac)	If preventative treatment was not previously applied, aphid treatment is recommended if you find 8 oat-bird cherry aphids per row foot prior to jointing.
	Sivanto	1.0 – 1.5 fl oz (1 gal / 128- 85 ac)	Oats are more susceptible to barley yellow dwarf than wheat. Enhance AW hopper box seed treatment is recommended to control aphids and smut on oats. If a foliar pyrethroid is used to control aphids on oats,
	Transform	2.6 – 3.8 fl oz	treatment should be earlier (Dec Jan.) than on wheat.
		(1 gal / 49- 33 ac)	Karate, Warrior, Silencer have been particularly effective in suppressing barley yellow dwarf virus on oats and wheat and giving season-long protection against later head infestation by English grain aphids on wheat.
		7 – 10.5 fl oz	English grain aphids (light green bodies with long black
		0.75 fl oz	"exhaust pipes" protruding upward from rear end) increase during jointing and move to heads as they emerge in April.
			The treatment guideline for English grain aphid is 2-3/stem during jointing; 5/stem at head emergence to blooming; 10/stem at milk; dough stage is too late to spray. Wheat treated earlier for virus prevention should not have significant aphid infestation of the heads.

Pest	Product	Rate /acre	Comments
Pest Cereal Leaf Beetle	Baythroid XL Karate Z, others Warrior, Silencer, others, 1EC Mustang MAX Respect 0.8 EC Declare, Prolex	1.0 - 1.8 fl oz 1.3 - 1.9 oz 2.6 - 3.8 oz 2.6 - 3.2 oz	Cereal leaf beetles first hatch out in March and peak feeding occurs in April. Treat if you have 1 larva on every other stem (average of 0.5 larvae / stem). Karate, Warrior, Silencer also provide season-long aphid control.
	Proaxis 0.5 Tombstone 2.0 Blackhawk	1.0 - 1.5 fl oz 2.6 - 3.8 fl oz 2.4 oz 1.1 - 3.3 oz	Do not make more than 2 applications of Blackhawk per season. If additional treatments are required, rotate to another effective class of insecticides.
True Armyworm	Baythroid XL 1 EC Karate Z, others Warrior, Silencer, others, 1EC Lannate LV Lannate 90 SP	1.8 – 2.4 fl oz 1.9 oz 3.8 oz	Treat when armyworm populations reach 2 per drill ft. True armyworm infestations usually occur after flag leaf emergence. Karate or Warrior treatment also provides season-long applied control.
	Mustang MAX Respect 0.8 EC Declare, Prolex Proaxis 0.5 Radiant 1 SC Tombstone 2.0 Blackhawk	0.5 lb 3.2 oz 1.5 fl oz 3.8 fl 3 - 6 oz 2.4 oz 1.1 - 3.3 oz	Do not make more than 2 applications of Blackhawk per season. If additional treatments are required, rotate to another effective class of insecticides.

Pest	Product	Rate /acre	Comments
Fall Armyworm	Sevin 80S Sevin XLR Sevin 4F	1.75 lb 1.5 qt 1.5 qt	Treat if the stand is threatened before frost. Fall armyworm infestations may occur on early planted seedling stage small grain.
	Karate Z, others Warrior, Silencer, others, 1EC	1.9 oz 3.8 oz	
	Lannate LV Lannate 90 SP	1.5 pt 0.5 lb	
	Mustang MAX Respect 0.8 EC	3.2 oz	
	Declare, Prolex Proaxis 0.5	1.5 fl oz 3.8 fl oz	
	Radiant 1 SC	3 – 6 oz	Do not make more than 2 annihisations of Blookhovek non
	Tombstone 2.0	2.4 oz	Do not make more than 2 applications of Blackhawk per season. If additional treatments are required, rotate to another effective class of insecticides.
	Blackhawk	1.7 - 3.3 oz	
Grasshoppers	Baythroid XL	2.4 fl oz	Grasshoppers typically attack wheat after flag leaf
	Karate Z, others Warrior, Silencer, others, 1EC	1.9 oz 3.8 oz	emergence. There are no well-established thresholds for grasshopper treatment. Prevent flag leaf defoliation.
	Malathion 8 EC Malathion 57 EC	1.25 pt 2.0 pt	
	Methyl Parathion 4	1 pt	
	Penncap-M	2-3 pt	
	Mustang MAX, Respect 0.8 EC	3.2 – 4.0 oz	
	Declare, Prolex Proaxis 0.5	1.5 fl oz 3.8 fl oz	
	Tombstone 2.0	2.4 oz	
Spider Mites / Winter Grain	Methyl Parathion 4 EC	1 – 1.5 pt	Treat when mites are present and causing leaf discoloration. Late season (dough stage) populations are
Mite	Penncap-M	2 -3 pt	unlikely to cause economic injury.

Pest	Product	Rate /acre	Comments				
Hessian Fly	Varietal resistance is the most economical way to manage Hessian fly. HF resistance declines over time and varies by location depending on the predominant races of Hessian fly present. Treat susceptible varieties on farms with a history of economic damage. Proximity to wheat stubble from previous crop increases HF risk. When possible, try to rotate wheat blocks at least 1/3 – 1/2 mile away from previous year's stubble. Wheat planted in the coastal plain before 15 Nov is most susceptible to HF. Wheat, barley, and triticale are susceptible to HF. Rye has low susceptibility to Hessian fly and oats are immune to any injury.						
	Seed Treatment Enhance AW	4 oz / 100 lb	Barley is tolerant. Damage only occurs under severe infestations. Rye is highly resistant, and oats are immune to Hessian fly.				
	Gaucho 600, Axcess Attendant 600 Cruiser 5FS	2.4 fl oz/100 lb	Seed treatments will suppress but not control Hessian fly. Seed treatments also provide early season control of aphids and barley yellow dwarf. Enhance AW and Gaucho XT also control smut and certain seedling diseases.				
	Gaucho XT + Gaucho 600	3.4 fl oz + 1.0 fl oz / 100 lb	Gaucho XT only has one-half the insecticide active ingredient of the 1.6 oz rate of Gaucho 600. Adding 0.8 oz Gaucho 600 to Gaucho XT gives the same level of a.i. as 1.6 oz Gaucho 600.				
	Cruiser 5FS	1.33 fl oz / 100 lb	Edinatura tura ta a alemanta arranga (2.41 la fatara)				
	Foliar Karate Z, others Warrior, Silencer, others, 1EC	1.9 oz 3.8 oz	Foliar treatment at early post emergence (2-4 leaf stage) may reduce fall infestation on susceptible varieties. March treatment (jointing) timed to spring HF egg laying is recommended if 10% of stems are infested by February.				
	Declare, Proaxis	1.54 oz 3.84 oz					

Insecticide seed treatment note: The amount of insecticide active ingredient actually applied to 100 lb of seed for labeled rates of imidicloprid formulations is as follows: Enhance AW 4 oz (0.05 lb ai); Gaucho XT 3.4 fl oz (0.03 lb ai) + Gaucho 600 1.6 fl oz (0.06 lb ai) = 0.094 ai; Gaucho 600 2.4 fl oz (0.094 ai).

Small Grain Insecticide Use Precautions

Active Ingedient	Brand Name	Pre-Harvest	Pre-Grazing (Days)	Small Grains Labeled
9		(Days)	g(1,1)	
beta-cyfluthrin	Baythroid XL 1 EC	30	7	wheat
carbaryl	Sevin	21	7	wheat, triticale
cyfluthrin	Tombstone 2.0	30	7	wheat, triticale
flupyradifurone	Sivanto 200 SL	21	no grazing restriction	wheat, oats, barley, rye, triticale
imidacloprid	Enhance AW, Gaucho	45	45	wheat, oats, barley
lambda- cyhalothrin	Karate Z 2.08 Warrior	30	7	wheat, oats, barley, rye, triticale
gamma cyhalothrin	Declare, Proaxis 0.5	30	7	wheat, triticale
malathion	Malathion	7	7	wheat, oats, barley, rye, triticale
methomyl	Lannate	7	10	wheat, oats, barley, rye, triticale
methyl parathion	Methyl 4EC Penncap-M	15	15	wheat, oats, barley, rye, triticale
spinetoram	Radiant 1 SC	21	3	wheat, oats, barley, rye, triticale
spinosad	Tracer	21	14	wheat, oats, barley, rye,
•	Blackhawk	21	once material dries	triticale
sulfoxaflor	Transform 50WG	14	7	wheat, barley, triticale
thiamethoxam	Cruiser 5FS	seed treat.	no grazing restriction	wheat, barley, triticale
zeta- cypermethrin	Mustang MAX Respect 0.8 EC	14	14	wheat, triticale

SMALL GRAIN DISEASE CONTROL

David Gunter, Extension Feed Grain Specialist

			Comments
Diseases	Product	Rate fl oz/Ac	Note: Fungicide seed treatments provide relatively cheap stand insurance and smut protection.
Discuses	Charter 0.21 FS	3.1 fl oz	Farm or commercial seed treaters. See label for details
Smuts and Seedling Blights	CruiserMaxx Vibrance Cereals	5 oz	Multiple seed and seedling diseases. Also labeled for oats and triticale.
Diigits	Dividend Extreme	2-4 fl oz	Also labeled for triticale.
	Gaucho	3.4 fl oz	See label.
	Maxim 4 FS	0.08016 fl oz	See label.
	Rancona V RTU FS	4.6 fl oz	Do not graze or feed livestock on treated areas for 6 weeks.
	Raxil MD 11.6 S	5-6.5 fl oz	On-farm or commercial seed treaters. Do not graze for 38
	Vibrance Extreme	2.8- 5.6 fl oz	days.
			Also labeled for oats and triticale. See label.
Powdery Mildew,	Single MOA		The most effective preventative fungicide timing for wheat yield response is usually just after the flag leaf
Leaf Rust,	Aftershock 480 SC	3-5.5 fl oz	has fully emerged (boot stage). This flag leaf application
Leaf /Glume	Alto 100	3-5.5 fl oz	usually controls the two greatest yield threats – leaf rust and
Blotch, Tan Spot, Stripe Rust	Bumper, Proprimax (generic Tilt)	4 fl oz	glume blotch. If head scab is a concern, a slightly later timing (see comments below) still provides some rust and glume blotch protection. Wheat with 60 bu/ac yield
		10-14 fl oz	potential is most likely to respond to fungicide treatment.
	Caramba Tebuconazole (generic Folicur)	4 fl oz	Treat powdery mildew if 20 % of leaf area is infected on leaf below flag leaf, and cool (high < 75 F), wet weather predicted.
	Headline 2.09 SC	4-8 fl oz	predicted.
	Quadris 2.08 F	6 fl oz	NOTE: Early treatments for powdery mildew during tillering do not provide adequate residual control of rust
	Mutliple MOA		infections.
	Absolute 500 SC	5 fl oz	Leaf Rust susceptible varieties should be treated
	Aproach Prima	3.4-6.8 fl oz	preventatively at fully emerged flag leaf, or at the first sign
	Fortix	4 - 6 fl oz	of rust if earlier.
	Priaxor 4.17 SC	4 – 8 fl oz	Treat for leaf/glume blotch or tan spot if 25 % of stems
	Prosaro	6.5 fl oz	have a lesion on leaf below flag leaf.
	QuiltXcel	7 - 14 fl oz	Thus far, economic injury from stripe rust has been rare in
	Stratego YLD	4 fl oz	SC. Stripe rust is a very aggressive disease which responds best to preventative treatment of the emerged flag leaf.
	Trivapro 1.75 EC	9.4-13.7 fl oz	Standard preventative treatment at flag leaf emergence
	Twinline 3.72 SC	9 fl oz	should prevent damage under S. C. conditions. If a rescue treatment is needed for stripe rust (not common leaf rust) use Tilt.

			Comments
			Note: Fungicide seed treatments provide relatively cheap
Diseases	Product	Rate fl oz/Ac	stand insurance and smut protection.
Head Scab	Caramba	14 - 17 oz	Applications for head scab should be made when 50% of the
	Tebuconazole	4 oz	heads are fully emerged. Scab suppression requires excellent coverage of the heads. See label for nozzle and
	Proline	5.0 – 5.7 oz	spray volume recommendations. Harvest Restriction is 30
	Prosaro	6.5 – 8.5 oz	days.

Disease Response to Small Grain Fungicides

	Disease Response to sman drain rungicides									
	Rate (fl oz)	Powdery Mildew	Leaf and Glume Blotch	Tan Spot	Stripe Rust	Leaf Rust	Head Scab			
Aproach Prima	3.4 - 6.8	G - E	G	G	Е	G - E	P			
Caramba	10 - 17	G	G	F	G - E	Е	G			
Tebuconazole (generic Folicur)	4	F	G	G	G - E	Е	F			
Headline	6 - 9	F	G-E	Е	G - E	Е	P			
Proline	4.3 - 5.7	G	G	G	G - E	Е	G			
Prosaro	6.5 - 8.5	G	G	G	G - E	E	G			
Priaxor	4 - 8	G	G	G	G - E	Е	F			
Quadris	6.2 - 10.8	F	G	Е	G - E	Е	P			
Fortix	4 - 6			G -E	Е	G - E	P			
QuiltXcel	7 - 14	G-E	G	Е	Е	Е	P			
Stratego YLD	4	Е	G	Е	G	G	P			
Tilt	4	Е	G	G	G	G	P			
Trivapro	9.4 - 13.7	G - E	G - E	G -E	Е	Е	P			
Twinline	7 - 9	G - E	G	Е	Е	Е	F			

E=excellent, G=good, F=fair, P=poor, --=insufficient data

Small Grain Fungicide Use Precautions

Active Ingedient	Brand Name	Application	Small Grains
		Restriction	Labeled
Foliar Fungicides			1
azoxystrobin	Quadris	up to flowering	wheat, barley
metconazole	Caramba	30 day preharvest	wheat, barley, oats, rye triticale
metconazole + pyraclostrobin	Twinline, Multiva	30 day preharvest	wheat, barley, oats, rye triticale
picoxystrobin	Aproach	up to flowering	wheat, barley, oats, rye triticale
picoxystrobin + cyproconazole	Aproach Prima	45 day preharvest	wheat, triticale
propiconazole	Tilt, PropiMax, Bumper	up to flowering	wheat, barley, rye, oats
propiconazole + azoxystrobin	Quilt, QuiltXcel	up to flowering	wheat, barley, triticale
prothioconazole +	Stratego, Stratego YLD	up to fully	Wheat, barley
trifloxystrobin		emerged flag leaf	
prothioconazole	Proline	30 day preharvest	wheat, barley, oats, rye, triticale
prothioconazole + tebuconazole	Prosaro	30 day preharvest	wheat, barley,oats
pyraclostrobin	Headline	up to flowering	wheat, rye, barley
tebuconazole	Orius, Monsoon, Tebuzol, etc.	30 day preharvest	wheat, barley
Seed Treatments			
carboxin + captan	Enhance AW	seed treatment	wheat, barley, oats
carboxin-thiram	Vitavax 200, RTU Vitavax-Thiram	seed treatment	wheat, oats, barley, rye
difenoconazole + metalaxyl	Dividend XL, Dividend Extreme	seed treatment	wheat, barley
fludioxonil	Maxim 4FS	seed treatment	wheat, oats, barley, rye, triticale
mefenoxan	Apron XL, Apron XL-LS	seed treatment	wheat, oats, barley, rye, triticale
sedaxane + difenoconazole + mefenoxam	Vibrance Extreme	seed treatment	wheat, oats, barley, rye, triticale
tebuconazole	Raxil	seed treatment	wheat oats, barley
imidacloprid	Gaucho	seed treatment	wheat, oats, barley,

SOYBEAN WEED CONTROL

Mike Marshall, Extension Weed Specialist

Preplant/Burndown Herbicides for Weed Management in Soybean

Herbicide	Rate/Ac	cre Broadcast	Mode of Action	Preharvest	Restricted Entry Interval
nerbicide	Formulation	Active Ingredient	Mode of Action	Interval	
Aim 2EC/1.9EW (carfentrazone)	1.0-2.0 oz	0.016-0.032 lb	14	3 days	12 hours

Comments: Apply any time before planting. For best results, apply when weeds are less than 4 inches tall (less than 3 inch rosettes). Use higher rate for treating larger weeds. Add a COC (1-2 gal per 100 gals spray solution, NIS (1 qt per 100 gals spray solution), or MSO (1-2 gal per 100 gals of spray solution). Add 2,4-D to improve control of cutleaf eveningprimrose and wild radish. Tank mix partners include GLYPHOSATE, LIBERTY, GRAMOXONE, 2,4-D LVE, or CLARITY. **Rainfast interval = 6-8 hours.**

Clarity 4S	4.0-16 oz	0.13-0.5 lb	4	 24 hours
(dicamba)				

Banvel 4S

Comments: Apply CLARITY or BANVEL to control emerged broadleaf weed before soybean planting. Following an application of CLARITY or BANVEL and a minimum accumulation of 1" rainfall or overhead irrigation, a waiting interval of 14 days is required for 8 oz/A or less and 28 days for 16 oz/A. These intervals must be observed before planting soybeans or crop injury may occur. **Rainfast interval = 4 hours.**

Envive 41.3DF	2.5-4.0 oz			 12 hours
(chlorimuron		0.014-0.023 lb	2	
+		+		
flumioxazin		0.046-0.073 lb	14	
+		+		
thifensulfuron)		0.005-0.007 lb	2	

Comments: Apply ENVIVE 7 to 14 days before soybean planting. To ensure proper coverage of target weeds (1-3" tall), use 10 to 30 gallons of spray solution per acre. ENVIVE may be tank mixed with 2,4-D LVE, GLYPHOSATE, CLARITY, or GRAMOXONE. If tank mixing with 2,4-D, observe the more restrictive waiting interval for (14-30 days, depending on rate). **Rainfast interval = 1 hour.**

ET 0.208EC	0.5-2.0 oz	0.0008-0.003 lb	14	 12 hours
(pyraflufen ethyl)				

Comments: Soybean may be planted any time after ET application. For best result, apply ET to broadleaf weeds less than 4 inches tall or rosettes less than 3 inches in diameter. Do not apply more than 2.0 oz/A for burndown. Add a suitable adjuvant like NIS at $1.0\% \, v/v$ (1 gal per 100 gal of spray solution) to optimize weed control. Ground application requires minimum of 10 gallons/A. Do not allow livestock to graze in treated areas. **Rainfast interval = 1 hour.**

Hawkiaida	Rate/A	Rate/Acre Broadcast		Preharvest	Restricted
Herbicide	Formulation	Active Ingredient	Mode of Action	Interval	Entry Interval
Fierce 76DF	3.0-3.75 oz			None	12 hours
(flumioxazin		0.063-0.079 lb	14		
pyroxasulfone)		0.080-0.100 lb	15		
Fierce EZ 2.04SC	6.0-9.0 fl oz				

Comments: Apply FIERCE/EZ anytime before soybean planting. Do not apply more than 3.75 oz/A of FIERCE/EZ during a single growing season. Add a COC at 1 pt/A or NIS at 0.5% v/v (2 qt per 100 gal of spray solution) plus AMS at 17 lbs per 100 gal of water. Apply in a minimum of 15 gallons of water per acre. Tank mix partners include 2,4-D LVE, COMMAND, EXTREME, METRIBUZIN, FIRSTRATE, GLYPHOSATE, LIBERTY, LOROX, PARAQUAT, PURSUIT PLUS, PENDIMETHALIN, PYTHON, SCEPTER, SELECT MAX, VALOR, and VALOR XLT. Spray equipment, including mixing vessels and nurse tanks, must be cleaned each day following FIERCE/EZ application. Soybean injury may occur if FIERCE/EZ herbicide is applied preplant in the same field as a planned preemergence application of flufenacet (AXIOM, DOMAIN), alachlor (Micro-Tech), metolachlor (DUAL, BOUNDARY), or dimethenamid (OUTLOOK).

FirstRate 84WDG 0.3-0.8 oz 0.016-0.042 lb 2 65 days 12 hours (chloransulam-methyl)

Comments: Apply FIRSTRATE up to 14 days before planting soybean. Provides control of marestail up to 6 inches in height. For improved control of emerged weeds at the time of application, tank mix FIRSTRATE with 2,4-D LVE, GRAMOXONE, or GLYPHOSATE. **Rainfast interval = 2 hours.**

FirstShot 50SG	0.5-0.8 oz			 12 hours
(thifensulfuron +	0.125	5-0.20 lb	2	
tribenuron)	0.125	5-0.20 lb	2	

Comments: Apply FIRSTSHOT 7 days before soybean planting. If applying to coarse soils, such as sands, loamy sands, and sandy loams, wait an additional 7 days to plant. Add COC at 1 gal/100 gal or NIS at 2 pt per 100 gal of spray solution plus nitrogen fertilizer (UAN at 2 qt/A or AMS at 2 lb/A). FIRSTSHOT may be tank mixed with 2,4-D LVE (improved control of cutleaf eveningprimrose, henbit, and Carolina geranium), GLYPHOSATE, CLARITY, LIBERTY, or GRAMOXONE. If tank mixing with 2,4-D, observe the more restrictive waiting interval for (14-30 days, depending on rate, see 2,4-D comments).

Flexstar GT 3.29SL	3.0-4.5 pt			45 days	24 hours
(fomesafen		0.25-0.37 lb	14		
glyphosate)		1.0-1.6 lb	9		

Comments: Apply FLEXSTAR GT 7 to 14 days before soybean planting. FLEXSTAR GT is formulated with built-in adjuvant system which minimizes the need for additional spray adjuvants. Add AMS at 8.5-17 lb per 100 gallons of water. Under conditions where target weeds are under stress including moisture or temperature, add COC or MSO at 2-4 qt per 100 gallons of water or NIS at 1-2 qt per 100 gallons of water. Use of drift control agents is not recommended. Do not exceed 4.5 pt of FLEXSTAR GT per acre per season. **Rainfast interval = 2 hours.**

Hawkieida	Rate/A	Rate/Acre Broadcast		Preharvest	Restricted
Herbicide	Formulation	Active Ingredient	Mode of Action	Interval	Entry Interval
Gangster V 51WDG	2.5-3.0 oz	0.080-0.096 lb			12 hours
(flumioxazin)			14		
+	+	+			
Gangster FR 84DF	0.5-0.6 oz	0.026-0.032 lb			
(chloransulam)			2		

Comments: GANGSTER is a co-pack of GANGSTER V and GANGSTER FR. Apply a minimum of 14 days before planting soybeans. If weeds are present, tank mix with GLYPHOSATE, GRAMOXONE, or 2,4-D. Do not tank mix VALOR in soybean fields with products containing flufenacent (AXIOM), alachlor (INTRRO), metolachlor (DUAL), or dimethenamid-p (OUTLOOK) as severe crop injury may occur if prolonged, cool wet conditions follow application. For additional residual grass and broadleaf control, tank mix with PROWL, COMMAND, SCEPTER, METRIBUZIN, PYTHON, LOROX, and/or SQUADRON. Be sure to follow the clean-out instructions for removing GANGSTER from the sprayer after each day's use; do not let GANGSTER sit overnight in the tank.

Glyphosate acid equivalent (ae)			9	7 days	4 hours
4.5 lb ae/gal	22-32 oz	0.75-1.13 lb ae			

Comments: Apply in 10-20 gal of water 2 to 4 weeks prior to your anticipated planting date to control existing groundcover. In most fields, a follow-up application of GRAMOXONE will be needed at planting. Consult product label to determine if a NIS is needed. **Rainfast interval = 2 hours.**

Goal 2XL	1.0-2.0 pt	0.25-0.5 lb	14	7 days	24 hours
(oxyfluorfen)					

Comments: Apply GOAL 2XL a minimum of 7 days before planting soybeans. Tank mix with GLYPHOSATE or PARAQUAT for control of larger winter annual broadleaf weeds or annual grasses in fallow beds (fall or late winter/early spring burndown). Provides postemergence and soil residual control of horseweed, pigweeds, and henbit.

Leadoff 33.4WG	1.5 oz			 4 hours
(rimsufluron		0.0157 lb	2	
+		+		
thifensufluron)		0.0157 lb	2	

Comments: Apply LEADOFF a minimum of 30 days before planting soybeans. For best performance, ground application should be a minimum of 15 gallons of water/acre. For control of emerged weeds, add COC at 1 gal per 100 gal or MSO at 0.5 gal per 100 gal or NIS at 1 qt per 100 gal of spray solution plus nitrogen fertilizer such as UAN (28%-32% N) at 2 qt/A or AMS at 2 lb/A. LEADOFF may be tank mixed with GLYPHOSATE, PARAQUAT, 2,4-D LVE, FIRSTSHOT, CINCH, and DICAMBA.

Herbicide	Rate/Acre Broadcast		Mode of Action	Preharvest	Restricted
nerbicide	Formulation	Active Ingredient	Mode of Action	Interval	Entry Interval
Liberty 280 2.34SL (glufosinate)	29-36 fl oz	0.53-0.66 lb	10	70 days	12 hours

Interline 2.34SL

Comments: Thorough spray coverage is essential for optimum performance. Ground application requires a minimum of 15 gallons of water per acre. Dense weed canopies require 20 to 40 gallons per acre. Best results obtained when daytime temps exceed 75 F. Consult label for more details. **Rainfast interval = 4 hours.**

Paraquat 2S	2.0-4.0 pt	0.5-1.0 lb	22	7 days	12 hours
Paraquat 3S	1.5-2.0 pt	0.5-0.75 lb			

Comments: GRAMOXONE is a RESTRICTED USE PESTICIDE. Apply in a minimum of 10 GPA at planting or as a follow-up to an earlier application of GLYPHOSATE. Controls chickweed, henbit, and cutleaf eveningprimrose better than GLYPHOSATE. Add NIS at 1 qt/100 gal of spray mix. **Rainfast interval = 30 minutes.**

Prefix 5.29EC	2.0 pt			90 days	24 hours
(s-metolachlor		1.09 lb	15		
+		+			
fomesafen)		0.23 lb	14		

Comments: Apply PREFIX up to 15 days prior to planting soybeans. If weeds are present at the time of application, tank mix with GLYPHOSATE, GRAMOXONE, or 2,4-D. Dry weather following application may reduce the effectiveness of residual control.

Python 80WDG	0.8-1.0 oz	0.04-0.05 lb	2	85 days	12 hours
(flumetsulam)					

Comments: Apply PYTHON up to 30 days before planting soybeans. If weeds are present at time of application, tank mix with 2,4-D, GLYPHOSATE, GRAMOXONE, or LIBERTY. Use the lower rate of PYTHON on soils that have a sand or loamy sand texture throughout the profile. Do not use in areas where the soil pH is greater than 7.8 as this may result in unacceptable crop injury.

Sharpen 2.85SC	1.0 fl oz	0.022 lb	14	80 days	12 hours
(saflufenacil)					

Comments: Apply SHARPEN a minimum of 30 days before planting soybeans for coarse soils with less than 2.0% organic matter. Preplant interval for soils with greater than 2% organic matte is 14 days (1.5 oz/A SHARPEN rate) and 30 days (2.0 oz/A SHARPEN use rate). Add MSO at 1 gal per 100 gal of spray solution plus nitrogen fertilizer (UAN at 1.25-2.5 gals per 100 gal or AMS at 8.5-17 lbs/100 gals). SHARPEN may be tank mixed with GLYPHOSATE, CLARITY, PROWL, PURSUIT, or SCEPTER. SHARPEN may be tank mixed with other MOA=14 products (i.e., VALOR or AUTHORITY) if a minimum of 14 days passes between application and planting. Group 14 herbicides labeled for postemergence application in soybean may be used 14 days after emergence. Do not apply more than 0.089 lb ai/A saflufenacil from all product sources per cropping season. Do not apply SHARPEN within 30 days of planting where an at-planting application of an organophoshate or carbamate insecticide is planned or has occurred or severe crop injury may occur. Soybean forage may be fed or grazed 65 days or more after application. Rainfast interval = 1 hour.

Herbicide	Rate/Ac	re Broadcast	Mode of Action	Preharvest	Restricted Entry
nerbiciue	Formulation	Active Ingredient	Mode of Action	Interval	Interval
Synchrony XP 28.4DG	0.375-0.75 oz/A			60 days	12 hours
(chlorimuron-ethyl		0.005-0.010 lb	2		
+		+			
thifensulfuron)		0.002-0.003 lb	2		

Comments: Apply SYNCHRONY XP up to 30 days before planting soybeans. Add crop oil concentrate at 1 gal per 100 gal of spray solution plus ammonium sulfate at 2 lb/A or urea ammonium nitrate at 2 qt/A. If weeds greater than 3 inches in height are present, tank mix with one ore more of the following depending on weed spectrum, GLYPHOSATE, 2,4-D LVE, DICAMBA, PARAQUAT, GLUFOSINATE, SHARPEN, or VALOR. Provides limited residual control of sicklepod, common cocklebur, annual morningglory, and marestail. Do not apply more that 0.051 lb ai of chloriumron ethyl per acre per year. Do not apply more 0.047 lb ai of thifensulfuron per acre per year. **Rainfast interval = 1 hour.**

Valor SX 51WDG	2.0-3.0 oz	0.064-0.096 lb	14	60 days	12 hours
(flumioxazin)					

Valor EZ 4SC 2.0-3.0 fl oz

Comments: Apply VALOR a minimum of 15 gallons of water at least 14 days before planting soybeans. Add MSO or COC at 1-2 pt per 100 gal of spray mixture or NIS at 0.25% v/v (1 qt per 100 gal of spray mixture). If weeds are present, tank mix with GLYPHOSATE, 2,4-D LVE, or GRAMOXONE. For additional residual grass and broadleaf control, tank mix with PROWL, COMMAND, SCEPTER, METRIBUZIN, PYTHON, LOROX, and/or SQUADRON. Areas (i.e., in the crop rows) that are excessively disturbed during the planting operation may see diminished weed control. *Be sure to follow the clean-out instructions for removing VALOR from the sprayer after each day's use; do not let VALOR sit overnight in the tank.* **Rainfast interval = 1 hour.**

Valor XLT 40.3WDG	3.0-5.0 oz			 12 hours
(flumioxazin		0.057-0.094 lb	14	
+		+		
chlorimuron)		0.019-0.032 lb	2	

Comments: Apply VALOR XLT a minimum of 14 days prior to planting soybeans. For enhanced residual control of weeds in reduced tillage fields, tank mix with BOUNDARY, DOMAIN, ALACHLOR, S-METOLACHLOR, DIMETHENAMID, or FLUFENACET. Areas (i.e., in the crop rows) that are excessively disturbed by the planting operation may see diminished weed control. Do not apply VALOR XLT within 14 days before or after an application of an organophosphate insecticide on any soybean variety that is not STS or STS/RR. *Be sure to follow the clean-out instructions for removing VALOR XLT from the sprayer after each day's use; do not let VALOR XLT sit overnight in the tank*.

Verdict 5.57EC	5.0 fl oz			80 days	12 hours
(saflufenacil		0.022 lb	14		
+ dimethenamid-p)		0.195 lb	15		

Comments: Apply VERDICT a minimum of 30 days before planting soybeans for coarse (sand, loamy sand, and sandy loam) soils with less than 2.0% organic matter. No preplant interval is required for coarse soils with greater than 2.0% organic matter and all medium/fine soils. Add MSO at 1 gal per 100 gal of spray solution plus nitrogen fertilizer (UAN at 1.25-2.5 gals per 100 gal or AMS at 8.5-17 lbs/100 gals). VERDICT may be tank mixed with GLYPHOSATE or CLARITY. If tank mixing with glyphosate, AMS is recommended. Do not apply VERDICT with other Group 14 products (i.e., AIM, VALOR, VALOR XLT, ET, PREFIX, or AUTHORITY) due to crop injury potential. Group 14 herbicides labeled for postemergence application in soybean may be used 14 days after emergence. Do not apply more than 0.089 lb ai of saflufenacil per acre from all product sources per cropping season. Do not graze or feed treated soybean forage, hay, or straw to livestock. **Rainfast interval = 1 hour.**

	Rate/Ac	re Broadcast		Preharvest	Restricted
Herbicide	Formulation	Active Ingredient	Mode of Action	Interval	Entry Interval
Zidua 85WG (pyroxasulfone)	1.5-3.0 oz	0.080-0.159 lb	15	None	12 hours

Zidua SC 4.17SC 2.5-5.0 fl oz 0.081-0.163 lb

Comments: Apply ZIDUA/ZIDUA SC 15 to 45 days prior to planting soybeans. For enhanced burndown and/or residual control of weeds in reduced tillage fields, tank mix with OPTILL, OUTLOOK, PROWL H2O, PURSUIT, RAPTOR, SCEPTER, VERDICT, and GLYPHOSATE. Do not apply more than 2.1 oz/A of ZIDUA or 3.5 fl oz/A of ZIDUA SC per cropping season on coarse textured soils. Do not make more than one application of ZIDUA SC to soybean in the spring. Soybean must be planted a minimum of 1 inch deep.

Zidua PRO 4.09SC	4.5-6.0 fl oz			85 days	12 hours
(saflufenacil		0.017-0.022 lb	14	•	
+		+			
imazethapyr		0.047-0.062 lb	2		
+		+			
pyroxasulfone)		0.08-0.107 lb	15		

Comments: Apply ZIDUA PRO a minimum of 30 days before planting soybeans for coarse (sand, loamy sand, and sandy loam) soils with less than 2.0% organic matter. No preplant interval is required for coarse soils with greater than 2.0% organic matter and all medium/fine soils. Add MSO at 1 gal per 100 gal of spray solution plus nitrogen fertilizer (UAN at 1.25-2.5 gals per 100 gal or AMS at 8.5-17 lbs/100 gals). OPTILL may be tank mixed with CLARITY, PROWL, OUTLOOK, SHARPEN, ZIDUA, and GLYPHOSATE. Do not apply ZIDUA PRO with other Group 14 products, such as flumioxazin or sulfentrazone, as a tank mix or sequential application within 30 days of planting because crop injury may result. Group 14 herbicides labeled for postemergence application in soybean may be used 14 days after emergence. Do not apply more than 6.0 oz/A of ZIDUA PRO in a single application or cumulatively per cropping season. Do not apply more than 0.089 lb ai/A of saflufenacil per cropping season in soybean from all product sources. Do not apply more than 0.112 lb ai/A of pyroxasulfone on coarse soils per cropping season in soybean from all product sources. Do not graze or feed treated soybean forage, hay, or straw to livestock. **Rainfast interval = 1 hour.**

2,4-D Amine 3.8S	1.0-2.0 pt	0.475-0.95 lb	4	 48 hours
(various)				

2,4-D LVE 3.8S

Comments: Apply 15 (1.0 pt/A) to 30 days (2.0 pt/A) prior to planting soybeans. Use the higher rate on larger weeds. Do not use on a light, sandy soil, or where soil moisture is limiting weed growth. Very effective on cutleaf eveningprimrose, wild mustard, and Palmer amaranth (small). Can be tank-mixed with other burndown herbicides (see label). Do not exceed 2.0 pt/A (1.0 lb ae/A) per season. Do not use an ester formulation if sensitive crops, particularly cotton, tobacco, or vegetables, are within a mile of the application site.

Weed and Cover Crop Response to Burndown/Preplant Herbicides in Soybean¹

Weed and cover crop response to			,	op.u.				00,0				
	Aim/ET ²	Glyphosate ²	Glyphosate + 2,4-D²	Glyphosate + Clarity ²	Glyphosate + Leadoff ²	Glyphosate + Sharpen²	Glyphosate + Valor SX ²	$Gramoxone^2$	Gramoxone + 2,4-D ²	Gramoxone + Clarity ²	Gramoxone + Valor SX ²	Liberty ²
barley, little	F	Е	Е	Е	Е	Е	Е	G	G	G	G	G
bluegrass, annual	G	F	F	F	Е	Е	Е	G	G	G	G	P
buttercups	G	Е	Е	Е	Е	Е	Е	Е	Е	Е	Е	Е
chickweed, common	G	F	G	GE	Е	Е	Е	Е	Е	GE	Е	Е
clovers	P	PF	F	FG	G	Е	F	G	G	GE	GE	F
cudweed	G	Е	Е	Е	Е	Е	Е	FG	FG	FG	FG	G
dandelion	Р	Р	Е	Е	Е	G	G	N	Е	GE	Р	FG
dock, curly	P	PF	G	GE	F	F	G	F	FG	GE	P	G
eveningprimrose, cutleaf	GE	PF	Е	GE	Е	E	FG	F	Е	GE	E	G
geranium, Carolina	GE	FG	Е	Е	Е	Е	Е	GE	Е	GE	Е	GE
henbit/deadnettle	G	F	G	GE	Е	E	Е	G	GE	Е	E	G
horseweed (marestail)	G	Е	GE	Е	GE	Е	GE	F	GE	Е	GE	GE
mustard, wild	G	FG	Е	G	G	Е	GE	FG	Е	G	GE	GE
pansy, field	G	F	F	F		Е	F	G	G	G	G	G
peanut, volunteer	F	F	F	G	P	GE	FG	P	F	GE	F	GE
pepperweed, Virginia	G	G	Е	GE	Е	Е	G	G	GE	G	G	G
radish, wild	G	FG	GE	GE	G	Е	GE	G	GE	GE	GE	GE
ryegrass, Italian	F	G	F	F	Е	Е	G	FG	FG	FG	FG	P
sorrel, red	F	Е	Е	Е	G	G	Е	Е	Е	Е	Е	PF
spurry, corn	G	GE	GE	GE	Е	Е	G	FG	G	G	G	
swinecress	G	FG	G	G	Е	Е	FG	PF	FG	FG	PF	GE
vetch	GE	F	E	Е	Е	E	FG	G	GE	GE	GE	GE
wheat/rye cover crop	P	Е	E	Е	E	Е	E	FG	F	F	G	F

^{**}IKey to Response Ratings*: E = excellent control, 90% or better; G = good control, 80 to 90%; F = fair control 70 to 80%; P = poor control, less than 70%; --- = Insufficient Data.

 $^{^2}$ Herbicide rates for burndown are: ET/Aim at 1.0 oz/A; Glyphosate at 0.75 lb ae/A (22 oz/A of 4.5 lb ae/gal or 32 oz/A of 3.0 lb ae/gal); 2,4-D at 1-2 pt/A; Clarity at 8 oz/A; Leadoff at 1.5 oz/A; Sharpen at 1.0 oz/A; Gramoxone at 3.0 pt/A; Valor SX at 3.0 oz/A; and Liberty at 29 oz/A.

Glyphosate-Resistant Palmer Amaranth Programs in Soybean¹

Palmer amaranth populations exist in South Carolina that are resistant to acetolactate synthase (ALS) inhibiting herbicides (i.e., Harmony, Classic, and Python) and dinitroaniline (yellow) herbicides (i.e., Prowl, Treflan, and Sonalan), and glyphosate (i.e., Roundup). The recent introduction of Xtend (dicamba tolerant) soybean has allowed growers to use an additional mode-of-action to control glyphosate and ALS-resistant Palmer amaranth. Please read the labels and follow the recommended stewardship practices to maintain their future availability in soybean. Use of overlapping residual herbicides and rotation of postemergence herbicides will still be an important part of these new varieties.

Seed Program	PRE	1st POST2	2nd POST		
	Valor SX ⁴ or Reflex ⁴	glyphosate + Reflex ⁴ or			
Roundup Ready	Valor XLT ⁴ or Prefix ⁴ or Envive ⁴	glyphosate + Flexstar ⁴ or glyphosate + Ultra Blazer ⁴ or	Glyphosate + residual		
	Dual Magnum, Intrro, Outlook, Prowl ⁵ , Boundary, Fierce, Axiom, Zidua	glyphosate + Cobra ⁴ or Sequence	70010101		
	Valor SX ⁴ or Reflex ⁴	Liberty + Reflex ⁴ or			
LibertyLink	Valor XLT ⁴ or Prefix ⁴ or Envive ⁴	Liberty + Flexstar ⁴ or Liberty + Ultra Blazer ⁴ or	Liberty + residual		
	Dual Magnum, Boundary, Axiom, Intrro, Outlook, Fierce, Zidua, Prowl ⁵	Liberty + Cobra ⁴ Liberty + Dual Magnum			
	Prowl ⁵ , Valor SX ⁴ , Valor XLT ⁴ , or Reflex ⁴	Reflex ⁴ or Ultra Blazer ⁴ or Cobra ⁴			
Conventional	Canopy ⁶ , Boundary, Axiom, Intrro, Dual Magnum, Outlook, Boundary, Fierce, Zidua, or Prowl ⁵	Reflex ⁴ or Ultra Blazer ⁴ or Cobra ⁴	If needed ³		
	Prefix ⁴	Reflex ⁴ /Ultra Blazer ⁴ /Cobra ⁴			
	Valor SX ⁴ or Reflex ⁴	Dicamba ⁷	Dicamba ⁷		
Xtend	Valor XLT ⁴ or Prefix ⁴ or Envive ⁴	+ Glyphosate	Glyphosate +		
	Dual Magnum, Intrro, Outlook, Prowl ⁵ , Boundary, Fierce, Axiom, Zidua	+ Warrant/Warrant Ultra/Reflex	Warrant/Warrant Ultra		

¹Glyphosate- and ALS-resistant Palmer amaranth biotypes are prevalent in South Carolina soybeans. An aggressive program of overlapping residuals and rotation of postemergence herbicide is necessary to slow the spread of resistance.

²When applied in combination with glyphosate (Roundup Ready) or Liberty (LibertyLink), use 16 oz/A of Reflex or Flexstar, 1.0 pt/A of Ultra Blazer, 12.5 oz/A of Cobra. Applications should be made before Palmer amaranth exceeds 2 inches in height.

³A second postemergence application may not be needed. If Reflex or was applied earlier, use Ultra Blazer or Cobra for a second application (If Roundup Ready, include glyphosate if needed for additional weeds). Do not make a second application of Reflex. Reflex may be preferred because of residual control of Palmer amaranth.

⁴Valor, Valor XLT (Valor + Classic), Envive (Valor + Harmony + Classic), Cobra, Prefix (Reflex + Dual Magnum), Reflex, Flexstar, and Ultra Blazer have the same mode of action (PPO inhibitor). Therefore, do not make more than 1 application of these herbicides in a single season.

⁵If Palmer amaranth is not controlled by Prowl, Treflan, or Sonalan (DNA-resistance); use Dual Magnum, Outlook, or Intrro instead. ⁶When using Canopy, follow label for soil pH restrictions and soybean variety tolerance.

⁷USE ONLY XTENDIMAX, FEXAPAN, OR ENGENIA DICAMBA HERBICIDES ON XTEND (DICAMBA TOLERANT) SOYBEAN VARIETIES. Do not use any other dicamba product on XTEND soybeans. Consult the website XTENDIMAX/FEXAPAN/ENGENIA tank mix websites for approved residual herbicide tank mix partners for DICAMBA.

Weed Response to Soil Applied Herbicides for Soybean Weed Management¹

Weed Response to son Applied He	PPI ²						or PRE					
	Treflan/Sonalan	Authority MAXX	Authority MTZ	Axiom	Boundary	Canopy	Command	Dual Magnum	Intrro	Outlook	Prefix	Prowl
anoda, spurred	P	G	G	G	G		Е	P	P	P		P
barnyardgrass	Е	F	G	GE	GE	F	GE	GE	GE	GE	GE	Е
beggarweed, Florida	P	G	G	G	G	G		P	F	P	P	P
bermudagrass	Р	Р	Р	Р	Р	Р	PF	Р	Р	P	Р	Р
citronmelon	P			F	F	F	G	P	P	P		P
cocklebur, common	P	F	G	F	F	GE	F	P	P	P	G	P
cowpea	P	Р	Р	Р	F	F	Р	Р	P	P	Р	P
crabgrass	Е	F	F	Е	Е	G	Е	Е	Е	Е	Е	Е
crotalaria, showy			G	G	G	G		P	P	P	P	P
croton, tropic	P			GE	GE	G	G	Р	Р	P	FG	Р
crowfootgrass	Е		P	GE	GE	G	G	G	Е	Е	G	Е
dayflower, Benghal	P	P	F	GE	GE	G	F	G	GE	G	Е	P
eclipta	G		G	GE	GE	G	G	GE	GE	GE	G	G
goosegrass	Е	F	FG	Е	Е	G	G	Е	Е	Е	Е	Е
jimsonweed	P	G	G	GE	GE	G	FG	P	P	P		P
johnsongrass, seedling	Е	F	F	GE	GE	Р	F	F	F	F	PF	Е
johnsongrass, rhizome	P	P	P	P	P	P	P	P	P	P	P	P
lambsquarters, common	GE	G	GE	GE	GE	GE	GE	F	F	FG	Е	GE
morningglory spp.	Р	Е	Е	G	G	G	P	Р	Р	P	PF	FP
nutsedge, purple	P	G	G	P	P	P	P	P	P	P		P
nutsedge, yellow	P	G	G	P	P	F	P	FG	F	F	GE	P
panicum, fall	Е	F	Р	GE	GE		G	G	G	G	Е	Е
panicum, Texas	GE	F	P	P	P	G	FG	P	P	P	F	GE
pigweed spp.	GE	GE	GE	G	GE	GE	PF	G	G	G	Е	F
ALS-resistant	GE	GE	GE	G	GE	GE	PF	G	G	G	E	F
DNA-resistant	P	GE	GE	G	GE	GE	PF	G	G	G	E	P
poinsettia, wild	P		F	GE	GE	G	P	P	P	P	E	P
purslane, common	Е			GE	GE	GE	G	G			G	Е
pusley, Florida	E			E	Е	Е	FG	G	G	G	E	E
ragweed, common	P	F	GE	GE	GE	G	FG	P	PF	F	G	P
redweed	P										G	P
sandbur, field	E	F		GE	GE	P	F	G	G	FG	GE	E
senna, coffee	P	G		GE	GE	G	F	P	PF	P	P	P
sesbania, hemp	P	FG	P	GE	GE	GE	P	P	P	P	P	P
sicklepod	P	G	G	GE	GE	G	P	P	PF	P	P	P
sida, prickly	P		G	GE	GE	GE	G	F	G	P	P	P
signalgrass, broadleaf	G	F	F	GE	GE	FG	Е	FG	FG	FG	G	G
smartweed, Pennsylvania	P		Е	GE	G	G	Е	P	P	P	F	P
spurge	P		GE		FG		GE	FG	FG	FG	F	P
starbur, bristly	P			GE	GE	G		P	F	P	Е	P
velvetleaf	P	G	GE	GE	GE	G	Е	P	P	P	F	P

²PPI = Preplant Incorporated

³PRE = Preemergence

Weed Response to Soil Applied Herbicides for Soybean Weed Management (cont.)1

Weed Response to Son Applica			RE ³ or						<u> </u>	PR					
	Pursuit	Python	Reflex	Scepter	Spartan	Envive	Fierce	Gangster	Linuron	Spartan Charge	Surveil	Valor SX	Valor XLT	Zidua/Anthem	Warrant
anoda, spurred	Е	Е		P	G	Е	Е	G	P	G	GE	F	Е		
barnyardgrass	P	P	P	P	F	P	E	P	GE	P	P	P	P	E	E
beggarweed, Florida	P	FG	P	P	Е	GE	GE	GE	G	G		GE	GE	GE	F
bermudagrass	P	P	P	P	P	P	P	P	P	P	P	P	P	P	P
citronmelon	PF			P		G	G	G		G	P	G	G	G	
cocklebur, common	G	GE	G	Е	GE	FG	FG	F	P	GE	P	P	FG	P	P
crabgrass	P	P	FG	F	FG	P	P	P	G	FG	P	P	P	GE	Е
crowfootgrass	P	P		P	F	P	P	P	G	F	P	P	P	GE	Е
cowpea	P	P	P	P	P	P	P	P	P	P	P	P	P	P	P
crotalaria, showy						G	G	G	G			G	G	G	P
croton, tropic			FG	P		Е	E	GE	PF			G	Е	G	P
dayflower, Benghal	FG		P			FG	FG	FG			F	PF	F	FG	G
eclipta	G	G	GE		GE	GE	GE	GE	G			GE	GE	G	G
goosegrass	P	P		PF	FG	P	P	P	G	FG	P	P	P	GE	Е
jimsonweed	GE	P		FG	Е	Е	Е	GE	F	Е		G	GE	G	F
johnsongrass, seedling	P	P		P	F	P	P	P	P	F	P	P	P	GE	P
johnsongrass, rhizome	P	P		P	P	P	P	P	P	N	P	P	P	P	P
lambsquarters, common	F	Е	Е	G	Е	Е	Е	GE	GE	Е	Е	GE	GE	G	FG
morningglory spp.	GE	FG	F	FG	E	G	G	GE	G	Е	Е	FG	G	F	P
nutsedge, purple	G	P	P	PF	E	P	P	P	P	Е	P	P	F	P	P
nutsedge, yellow	FG	P	GE	FG	Е	P	P	P	P	Е	P	P	FG	P	F
panicum, fall	P	P		PF	FG	P	P	P	F	FG	P	P	P	GE	G
panicum, Texas	P	P	F	F	F	P	P	P	PF	F	P	P	P	F	F
pigweed spp.	E	GE	GE	E	E	E	E	E	G	E	E	E	E	E	GE
ALS-resistant DNA-resistant	E E	GE GE	GE GE	E E	E E	E E	E E	E E	G G	E E	E E	E E	E E	E E	GE GE
poinsettia, wild	E	G	GE	<u>-</u>		GE	GE	GE				FG	G	FG	G
purslane, common			G	E		GE	GE		G		GE	GE	GE		G
pusley, Florida	GE	G	P	GE	FG	GE	GE	Е	G	FG	P	GE	GE	G	GE
ragweed, common	P	FG	G	G	Р	G	G	GE	G	P	GE	GE	G	G	P
redweed		G				GE	GE	GE			GE	GE	GE		
sandbur, field	Р	P			PF	P	P	P	G	PF	P	P	P	GE	FG
senna, coffee	FG	F	P	FG		FG	FG	G			P	PF	FG	P	P
sesbania, hemp	P	P	P	P	GE	G	G	GE	F	GE	P	G	E	G	P
sicklepod	P	G	P	F	P	F	F	P	P	P	P	P	F	P	P
sida, prickly	E	E	GE	GE	P	E	E	GE	F	P	FG	GE	E	GE	G
signalgrass, broadleaf	PF	P	FG	PF	F	P	P	P	P	F	P	P	P	FG	FG
smartweed, Pennsylvania	G	G		G		F	F	P	F		GE	F	F	G	P
spurge				<u>-</u>							GE				
starbur, bristly	F	Е	G	F		G	G	G	F			F	FG	F	P
velvetleaf	GE	GE		PF	GE	G	G	G	P	PF	GE	F	G	G	G
· · · · · · · · · · · · · · · · · · ·			l .				_								_

¹Key to Response Ratings: E = excellent control, 90% or better; G = good control, 80 to 90%; F = fair control, 70 to 80%; P = poor control, 70% or less; --- = Insufficient Data.

²PPI = Preplant Incorporated

³PRE = Preemergence

Preplant Incorporated Herbicides for Weed Management in Soybean

	Rate/Acre	e Broadcast		Preharvest	Doctricted
Herbicide	Formulation	Active Ingredient	Mode of Action	Interval	Restricted Entry Interval
Anthem 2.15EC	5.0-10.0 fl oz				12 hours
(pyroxasulfone		0.082-0.163 lb	15		
+		+			
fluthiacet-methyl)		0.003-0.006 lb	14		

Comments: Incorporate ANTHEM into the upper (1-2 inches) soil surface up to 14 days before planting. Deeper incorporation may increase the potential for crop injury and may result in reduced weed control. Use appropriate equipment that provides uniform shallow incorporation, such as a field cultivator, harrow, rolling cultivator, or finishing disc.

Authority MAXX 66DF	5.0-7.5 oz			 12 hours
(sulfentrazone		0.194-0.290 lb	14	
+		+		
chlorimuron ethyl)		0.016-0.019 lb	2	

Comments: Uniformly incorporate AUTHORITY MAXX no deeper than the top 2 inches of the soil profile prior to planting soybeans. Improper incorporation can lead to erractic weed control and/or crop injury. Use rate is dependent on soil texture, consult label for more details. Do not apply AUTHORITY MAXX to coarse sand soils with less than 1.0% organic matter. Do not follow AUTHORITY MAXX with a postemergence application of another chlorimuron-ethyl containing herbicide in the same cropping season. Do not tank mix AUTHORITY MAXX with organophosphate insecticides.

Authority MTZ 45DF	12-16 oz			120 days	12 hours
(sulfentrazone		0.14-0.18 lb	14		
+		+			
metribuzin)		0.20-0.27 lb	5		

Comments: Incorporate uniformly within the top 2 inches of the soil profile. Do not incorporate deeper than 2 inches. Use rate is dependent on soil texture, consult label for more details. Do not apply AUTHORITY MTZ to coarse soils with less than 1.0% organic matter. A lower rate (8 to 10 oz/A) of AUTHORITY MTZ is recommended in glyphosate-tolerant soybean production systems. Do not apply more than 33 oz of AUTHORITY MTZ per acre per season (12 months from the first application). AUTHORITY MTZ contains metribuzin which has the potential to injure some varieties of soybeans, consult label for more details.

•					
Axiom 68DF	7.0-13.0 oz			120 days	12 hours
(flufenacet		0.24-0.44 lb	15		
+		+			
metribuzin)		0.06-0.11 lb	5		

Comments: Incorporate uniformly within the top 1-2 inches of the soil zone up to 14 days before planting. Controls crabgrass, goosegrass, fall panicum, spurge, and purslane. Recommended tank mix partners for AXIOM include AUTHORITY BROADLEAF, CANOPY, COMMAND, FIRSTRATE, LINEX, PROWL, PYTHON, PURSUIT, SCEPTOR, SENCOR, SONALAN, or TREFLAN. AXIOM contains metribuzin which has the potential to injure some varieties of soybeans, consult label for more details. Do not apply more than 13 oz AXIOM per acre per season.

Preplant Incorporated Herbicides for Weed Management in Soybean (cont)

Herbicide	Rate/A	Rate/Acre Broadcast		Preharvest	Restricted Entry
nerbicide	Formulation	Active Ingredient	Mode of Action	Preharvest Interval	Interval
Broadaxe XC 7EC	19-32 fl oz				
(sulfentrazone		0.104-0.175 lb			
+		+			
s-metolachlor)		0.94-1.58 lb			

Comments: Incorporate uniformly within the top 2 inches of the soil profile up to 14 days before planting. Control pigweed, morningglories, fall panicum, broadleaf signalgrass, and lambsquarters. Do not incorporate deeper than 2 inches. Use rate is dependent on soil texture and organic matter content, consult label for more details. Do not apply BROADAXE XC to soils classified as sand which have less than 1.0% organic matter. Do not apply more than 38.7 fl. oz per acre of BROADAXE XC per crop year. Do not graze or feed treated soybean forage, hay or straw to livestock for 30 days after treatment. Do not apply after crop seed germination.

Boundary 6.5EC	1.2-2.1 pt			160 days	12 hours
(s-metolachlor		0.79-1.38 lb	15		
+ metribuzin)		+ 0.19-0.33 lb	5		

Comments: Incorporate uniformly within the top 2 inches of the soil zone. Use rate is dependent on soil type, check label for details. Not recommended for use on sands with less than 1.0% organic matter. Can be tank mixed with PYTHON, SCEPTER, CANOPY, COMMAND, or PROWL. BOUNDARY contains metribuzin which has the potential to injure sensitive soybean varieties, consult seed dealer regarding injury potential. Do not use BOUNDARY in conjunction with soil-applied organophosphate insecticides.

Canopy 75DF	6.0-8.0 oz			 12 hours
(metribuzin		0.24-0.32 lb	5	
+ chlorimuron)		0.04-0.05 lb	2	

Comments: Incorporate to a depth of 1 to 2 inches in the soil zone. Tank mix with TREFLAN, PROWL, or SONALAN for improved grass control. Use lower rate on sandy soils. CANOPY contains metribuzin which has the potential to injure sensitive soybean varieties, consult seed dealer regarding injury potential. Do not tank mix CANOPY with soil-applied organophosphate insecticides. Do not apply CANOPY within 14 days before or after an application of an organophosphate insecticide as severe crop injury may occur.

Dual Magnum 7.62EC	1.0-1.33 pt			100 days	24 hours
(s-metolachlor)		0.95-1.27 lb	15		

EverpreX 7.62EC

Comments: Incorporate to a depth of 1 to 2 inches in the soil zone. Excellent control of annual grasses and small seeded broadleaves. Tank mix partners include LOROX, CANOPY, SCEPTER, PURSUIT, SONOLAN, or SENCOR.

FirstRate 84WDG	0.3-0.6 oz			65 days	12 hours
(chloransulam-methyl)		0.016-0.032 lb	2		

Comments: Incorporate to depth of 1 to 3 inches of the final seedbed using equipment that provides thorough soil mixing. Do not apply FIRSTRATE earlier than 4 weeks before planting (best results occur when done 2 weeks before planting).

Preplant Incorporated Herbicides for Weed Management in Soybean (cont)

Herbicide	Rate/Acre Broadcast		Mode of Action	Preharvest	Restricted Entry
nei biciue	Formulation	Active Ingredient	Mode of Action	Interval	Interval
Intrro 4EC	2.0-2.75 qt			70 days	12 hours
(alachlor)		2.0-2.75 lb	15		

Micro-Tech 4ME

Comments: MICRO-TECH and INTRRO are RESTRICTED USE PESTICIDES. Incorporate to a depth of 1-2 inches deep in the soil zone. Excellent control of annual grasses and small seeded broadleaves. Performance on Palmer amaranth is slightly better than PROWL. Use a minimum of 3 qt/A for control of nutsedge on coarse textured soils. Consult label for tank mix partners. Do make more than one application per year or exceed 3 qt/A per season.

metribuzin 0.25-0.375 lb 6

(Metribuzin 75DF 0.33-0.5 lb Tricor DF Tricor 4F) 0.25-0.33 pt

Comments: Controls bristly starbur, crabgrass, crowfootgrass, Florida pusley, pigweeds, hemp sesbania, and sicklepod. Rates are dependent on soil type. Consult label for more details. Incorporate to a depth of 1-2 inches deep in the soil zone. Do not use on coarse soils with less than 0.5% organic matter. Plant soybean at least 1.5 inches deep to avoid potential crop injury.

Prowl 3.3EC 1.8-2.1 pt 21 days 24 hours (pendimethalin) 0.74-0.87 lb 3

Prowl H_2O 3.8EC 1.5-2.1 pt 0.71-1.0 lb

Comments: Use to control annual grasses, seedling johnsongrass and Florida pusley. Incorporate in the 2 to 3 inches of the seedbed within in 7 days of application; immediate incorporation suggested. Mechanical incorporation is not required if rain event of 0.5 inch or greater occurs within 7 days of application. Do not exceed 2.1 pt/A per application.

 Pursuit 2AS
 4.0 oz
 85 days
 4 hours

 (imazethapyr)
 0.063 lb
 2

Comments: Incorporate to a depth of 2 to 3 inches in the soil zone. Controls annual broadleaf weeds and suppresses nutsedge. Tank mix with PROWL or TREFLAN for improved annual grasses control. PURSUIT should only be applied once per season to soybeans. Do not apply CLASSIC, CANOPY, or SCEPTER to field previously treated with PURSUIT. Do not tank mix with COMMAND.

Python 80WDG 0.8-1.14 oz 85 days 12 hours (flumetsulam) 0.04-0.057 lb 2

Comments: Incorporate to a depth of 2 to 3 inches deep in the soil zone. Controls several annual broadleaf weeds including lambsquarters, pigweeds, and prickly sida; generally, provides control of light to moderate infestations of Florida beggarweed, common ragweed, and sicklepod. Marginal control of annual morningglory. Tank mix with PROWL or TREFLAN for improved annual grass control.

 Scepter 70DF
 2.8 oz
 90 days
 12 hours

 (imazaquin)
 0.12 lb
 2

Comments: Apply and incorporate 1 to 2 inches deep in the soil zone. Controls Florida beggarweed, annual morningglory, *glyphosate-resistant Palmer amaranth*, and Florida pusley. Tank mix with PROWL or TREFLAN for grass control. Do not apply CLASSIC, CANOPY, SQUADRON, SYNCHRONY, PURSUIT PLUS, or PURSUIT to field previously treated with SCEPTER. Do not plant cotton within 18 months of application.

Preplant Incorporated Herbicides for Weed Management in Soybean (cont)

Howhieide	Rate/A	Rate/Acre Broadcast		Preharvest	Restricted Entry
Herbicide	Formulation	Active Ingredient	Mode of Action	Preharvest Interval 	Interval
Sonalan HFP (ethalfuralin)	1.5-2.5 pt	0.56-0.94 lb	3		24 hours
Sonalan 10G	5.5-9.5 lb				

Comments: Apply SONALAN 2.0 to 3.0 pt/A for rhizome johnsongrass control. For better pigweed control, use 1.5 pt/A on coarse-textured soils and 2.0 pt/A on medium-textured soils. Incorporate to a depth of 2 to 3 inches immediately after application. Cross disk for best results. Do not use SCEPTER as a tank mix or as a follow-up postemergence application to SONALAN. Soybean should be planted no more than 2 inches deep after adverse weather conditions have occurred since application or crop injury may occur.

 Spartan 4F
 4.5-8.0 fl oz
 None
 12 hours

 (sulfentrazone)
 0.14-0.25 lb
 14

Comments: Apply SPARTAN 4F to the soil surface and incorporate to a depth of 2 inches. Do not incorporate deeper than 2 inches. Improper soil incorporation may result in erratic weed control and/or crop injury. Excellent control of morningglory, pigweed, lambsquarters, and yellow nutsedge. Tank mix with PROWL, TREFLAN, or DUAL MAGNUM for improved annual grass control. Do not apply more than 12 fl oz/A of SPARTAN per 12 month period. Do not apply SPARTAN to soils classified as sands with less than 1.0% organic matter.

Treflan 4EC	1.0-1.5 pt			60 days	12 hours
(trifluralin)		0.5-0.75 lb	3		

Treflan TR-10G 5.0-7.5 lb

Comments: Controls annual grasses and some small-seeded broadleaf weeds, seedling johnsongrass. Use 2.0 to 3.0 pt/A for rhizome johnsongrass control. For enhanced Palmer amaranth control, use the 1.5 pt/A rate. Incorporate TREFLAN to a depth of 2 to 3 inches within 24 hours after application. Cross disk for best results. Soybean should not be planted after adverse weather conditions have occurred since application or crop injury may occur.

Zidua 85WG (pyroxasulfone)	1.5-3.0 oz	0.080-0.159 lb	15	None	12 hours
Zidua SC 4.17SC	2.5-5.0 fl oz.	0.081-0.162 lb			

Comments: Apply ZIDUA to the soil surface and incorporate up to 14 days prior to planting soybeans. For enhanced residual control of weeds in reduced tillage fields, tank mix with PROWL H2O, PURSUIT, and SCEPTER. Do not apply more than 2.1 oz/A of ZIDUA per cropping season on coarse textured soils. Do not make more than one application of ZIDUA to soybean in the spring. Plant soybean seed a minimum of 1 inch deep.

Preemergence Herbicides for Weed Management in Soybean

Herbicide	Rate/Acre Broadcast		Mode of Action	Preharvest	Restricted Entry
	Formulation	Active Ingredient	Mode of Action	Interval	Interval
Anthem 2.15EC	5.0-9.5 fl oz				12 hours
(pyroxasulfone		0.082-0.155 lb	15		
+		+			
fluthiacet-methyl)		0.003-0.005 lb	14		

Comments: Apply ANTHEM from planting through the third trifoliate stage (V3). Under high moisture conditions the crop may experience some temporary crop response. The crop will rapidly outgrow these effects and develop normally with no reduction in yield. On coarse textured soils (with less than 3% organic matter), do not apply more than 6.8 oz/A of ANTHEM per cropping season. On other soil types, do not apply more than 11.4 oz/A of ANTHEM per cropping season.

Preemergence Herbicides for Weed Management in Soybean (cont)

Herbicide	Rate/Acre Broadcast		- Mode of Action	Preharvest	Restricted Entry
	Formulation	Active Ingredient	Mode of Action	Interval	Interval
Authority MAXX 66DF	5.0-7.5 oz				12 hours
(sulfentrazone		0.194-0.290 lb	14		
+		+			
chlorimuron ethyl)		0.016-0.019 lb	2		

Comments: Apply AUTHORITY MAXX at planting or within 3 days of planting, but before soybean cracking (emergence). The seed furrow should be completely closed, and seed covered before any application of AUTHORITY MAXX. Use rate is dependent on soil texture, consult label for more details. Do not apply AUTHORITY MAXX to soils classified as sand which have less than 1.0% organic matter. Do not follow AUTHORITY MAXX with a postemergence application of another chlorimuron-ethyl containing herbicide in the same cropping season. Do not tank mix AUTHORITY MAXX with organophosphate insecticides.

Authority MTZ 45DF	12-16 oz			120 days	12 hours
(sulfentrazone +		0.14-0.18 lb	14		
metribuzin)		0.20-0.27 lb	5		

Comments: Apply AUTHORITY MTZ at planting or within 3 days of planting, but before soybean cracking (emergence). Use rate is dependent on soil texture, consult label for more details. Do not apply AUTHORITY MTZ to soils classified as sand which have less than 1.0% organic matter. A lower rate (8 to 10 oz/A) of AUTHORITY MTZ is recommended in glyphosate- or glufosinate-tolerant soybean production systems. Do not apply more than 20 oz of AUTHORITY MTZ per acre per season (12 months from the first application). AUTHORITY MTZ contains metribuzin which has the potential to injure some varieties of soybeans, consult label for more details.

Authority Supreme 4.16SC	6.0-9.8 fl oz.			 12 hours
(proxysulfone		0.098-0.159 lb	15	
+		+		
sulfentrazone)		0.098-0.159 lb	14	

Comments: Apply AUTHORITY SUPREME at planting or within 3 days of planting, but before soybean cracking (emergence). Use rate is dependent on soil texture, consult label for more details. Do not apply more than 6.9 fl oz/A of AUTHORITY SUPREME on coarse textured soils. Ensure proper seed furrow closure after planting to minimize crop injury potential. Excessive rainfall, irrigation, or prolonged wet soil conditions after application of AUTHORITY SUPREME from seed germination through seeldling emergence may increase the risk of soybean seedling injury.

Axiom 68DF	7.0-13.0 oz		120 days	12 hours
(flufenacet	0.24-0.44 lb	15		
metribuzin)	0.06-0.11 lb	5		

Comments: Controls crabgrass, goosegrass, fall panicum, spurge, and purslane. Recommended tank mix partners include AUTHORITY BROADLEAF, CANOPY, COMMAND, FIRSTRATE, LINEX, PROWL, PYTHON, PURSUIT, SCEPTOR, SENCOR, or SONALAN, or TREFLAN. AXIOM contains metribuzin which has the potential to injure some varieties of soybeans, consult label for more details. Do not apply more than 13 oz AXIOM per acre per season.

Preemergence Herbicides for Weed Management in Soybean (cont)

Herbicide	Rate/A	Rate/Acre Broadcast		Preharvest	Restricted Entry	
	Formulation	Active Ingredient	Mode of Action	Interval	Interval	
Boundary 6.5EC	1.2-2.1 pt			40 days	12 hours	
(s-metolachlor		0.79-1.38 lb	15			
metribuzin)		0.19-0.33 lb	5			

Comments: Controls Florida pusley, crabgrass, crowfootgrass, pigweed spp., and bristly starbur. Use rate is dependent on soil type, check label for details. BOUNDARY contains metribuzin which has the potential to injure sensitive soybean varieties, consult seed dealer regarding injury potential. Do not use BOUNDARY in conjunction with soil-applied organophosphate insecticides. Soybeans may be injured by preemergence applications of BOUNDARY if they are not planted at least 1.5 inches deep. Do not use BOUNDARY on soils with less than 0.5% organic matter.

Broadaxe XC 7EC	19-32 fl oz			30 days	24 hours
(sulfentrazone		0.104-0.175 lb	14		
+		+			
s-metolachlor)		0.94-1.58 lb	15		

Comments: Apply BROADAXE XC to the soil surface prior to planting, at planting, or up to 3 days after planting Controls pigweed, morningglories, fall panicum, broadleaf signalgrass, and lambsquarters. Use rate is dependent on soil texture and organic matter content, consult label for more details. Do not apply BROADAXE XC to soils classified as sand which have less than 1.0% organic matter. Do not apply more than 38.7 fl. oz per acre of BROADAXE XC per crop year. Do not graze or feed treated soybean forage, hay or straw to livestock for 30 days after treatment. Do not apply after crop seed germination.

Canopy 75DF	6.0-8.0 oz			 12 hours
(metribuzin		0.24-0.32 lb	5	
+		+		
chlorimuron)		0.04-0.05 lb	2	

Comments: Controls *glyphosate-resistant Palmer amaranth*, prickly sida, and wild mustard, and several other broadleaf weeds. Tank mix with DUAL MAGNUM, PROWL, or INTRRO for improved grass control. Use lower rate on sandy soils. CANOPY contains metribuzin which has the potential to injure sensitive soybean varieties, consult seed dealer regarding injury potential. Do not tank mix CANOPY with soil-applied organophosphate insecticides. Do not apply CANOPY within 14 days before or after an application of an organophosphate insecticide as severe crop injury may occur.

Command 3ME	2.0-3.33 pt			9 days	12 hours
(clomazone)		0.75-1.25 lb	13		

Comments: Controls crabgrass, fall panicum, Texas panicum, velvetleaf, spurred anoda, annual morningglory, and prickly sida. Provides only marginal suppression of most other broadleaf weeds (Palmer amaranth). May be tank mix with CANOPY, DUAL, INTRRO, LOROX, PROWL, PURSUIT, or SCEPTER to enhance weed control spectrum. Do not apply in the air or within 300 ft of housing developments, commercial fruit, vegetable, or nut production, or commercial ornamental nurseries or greenhouses.

Dual Magnum 7.62EC	1.0-1.33 pt			100 days	24 hours	
(s-metolachlor)		0.95-1.27 lb	15			

EverpreX 7.62EC

Comments: Excellent control of annual grasses and small seeded broadleaves. Poor activity on large-seeded broadleaves like sicklepod and morningglory. Tank mix with LOROX, CANOPY, COMMAND, SCEPTER, PURSUIT, or SENCOR to improve spectrum of weed control.

Herbicide	Rate/A	Rate/Acre Broadcast		Preharvest	Restricted Entry
	Formulation	Active Ingredient	Mode of Action	Interval	Interval
Envive 41.3DF	2.5-4.0 oz				12 hours
(chlorimuron		0.014-0.023 lb +	2		
flumioxazin		0.046-0.073 lb	14		
+		+			
thifensulfuron)		0.005-0.007 lb	2		

Comments: ENVIVE controls tropic croton, *ALS-* and glyphosate-resistant Palmer amaranth, and Florida beggarweed. A single postemergence application in soybeans of CLASSIC or SYNCHRONY XP at up to 0.75 oz/A is allowed after preemergence application of ENVIVE. For grass weeds, tank mix with PROWL or COMMAND. Do not apply ENVIVE 14 days before or after a soil organophosate application unless soybean variety is STS or STS/RR. Do not irrigate soybean treated with ENVIVE during cracking. Do not tank mix ENVIVE with acetochlor (WARRANT), alachlor (MICRO-TECH), flufenacet (AXIOM, DOMAIN), or dimethenamid-p (OUTLOOK) products within 14 days of planting soybeans, unless soybeans are planted under no-till or minimum tillage conditions on wheat stubble or no-till field corn stubble. *Be sure clean-out ENVIVE from the sprayer after each day's use and before spraying any other crop*.

Resistance Management: Make only <u>one</u> application of a group 14 containing herbicide such as fomesafen (REFLEX, PREFIX, FLEXSTAR GT) or flumioxazin (VALOR) per growing season.

Fierce 76DF	3.0-3.75 oz			 12 hours
	3.0-3.7 3 OZ			12 110013
(flumioxazin		0.063-0.079 lb	14	
+		+		
pyroxasulfone)		0.080-0.100 lb	15	

Fierce EZ 2.04SC 6.0-9.0 fl oz

Comments: Apply FIERCE within 3 days of planting and prior to soybean emergence. Do not apply more than 3.75 oz/A of FIERCE during a single growing season. Tank mix partners for additional grass and broadleaf weed control include CHLORIMURON, COMMAND, GANGSTER, METRIBUZIN, FIRSTRATE, LOROX, PURSUIT PLUS, PENDIMETHALIN, PYTHON, SCEPTER, VALOR, and VALOR XLT. Spray equipment, including mixing vessels and nurse tanks, must be cleaned each day following FIERCE application; *do not let FIERCE sit overnight in the tank*.

FirstRate 84WDG	0.3-0.6 oz			65 days	12 hours
(chloransulam-methyl)		0.016-0.032 lb	2		

Comments: Apply FIRSTRATE after planting but prior to crop or weed emergence. Controls bristly starbur, annual morningglory, common ragweed, and sicklepod. Weak on Palmer amaranth. FIRSTRATE may be tank mixed with other herbicides labeled for preemergence use in soybeans.

Gangster V 51 WDG	1.5-3.0 oz			 12 hours
31 WDG				
(flumioxazin)		0.048-0.096 lb	14	
+	+			
Gangster FR 84DF	0.3-0.6 oz	+	2	
(chloransulam)		0.016-0.032 lb		

Comments: Apply GANGSTER at planting or within 3 days of planting. Controls Florida beggarweed, *ALS- and glyphosate-resistant Palmer amaranth*, and annual morningglories. For additional preemergence grass weed control, tank mix with PROWL or COMMAND. Do not apply more than 3.0 oz/A of GANGSTER V and 0.6 oz/A of GANGSTER FR per growing season. Do not irrigate soybean treated with GANGSTER during cracking. *Be sure to follow the clean-out instructions for removing GANGSTER from the sprayer after each day's use; do not let GANGSTER sit overnight in the tank.*

Herbicide	Rate/Acre Broadcast		Made of Astion	Preharvest	Restricted Entry
	Formulation	Active Ingredient	Mode of Action	Interval	Interval
Intrro 4EC	2.0-2.75 qt			70 days	12 hours
(alachlor)		2.0-2.75 lb	15		

Micro-Tech 4ME

Comments: MICRO-TECH and INTRRO are RESTRICTED USE PESTICIDES. Excellent control of annual grasses and small seeded broadleaves. Performance on Palmer amaranth slightly better than PROWL. Consult label for tank mix partners. Do make more than one application per year or exceed 3 qt/A per season.

Lorox 50DF (linuron)	1.0-2.0 lb	0.5-1.0 lb	7	57 days	24 hours
Linex 4L	1.0-2.0 pt				

Comments: Controls Florida beggarweed, crabgrass, common ragweed, and pigweed. Rate is dependent on soil type, consult label for details. For broad spectrum weed control, labeled tank mix partners include DUAL MAGNUM, SYNCHRONY XP, CLASSIC, PROWL, BOUNDARY, or GANGSTER. Plant soybean at least 1" deep to avoid potential crop injury.

metribuzin		0.25-0.375 lb	6	70 days	12 hours
(Metribuzin 75DF	0.33-0.5 lb				
Tricor DF					
Tricor 4F)	0.5-0.75 pt				

Comments: Controls bristly starbur, crabgrass, crowfootgrass, Florida pusley, pigweeds, hemp sesbania, and sicklepod. Rates are dependent on soil type. Consult label for more details. Tank mix with PROWL, DUAL MAGNUM, or SONOLAN for enhanced grass activity. Do not use on coarse soils with less than 0.5% organic matter. Plant soybean at least 1.5 inches deep to avoid potential crop injury.

Prefix 5.29EC	2.0 pt			80 days	24 hours
(s-metolachlor		1.09 lb	15		
+		+			
fomesafen)		0.24 lb	14		

Comments: Excellent control of *glyphosate-* and *ALS-resistant Palmer amaranth*, bristly starbur, and crabgrass. Apply during or immediately after planting before soybeans or weeds emerge. Dry weather after application may reduce PREFIX effectiveness. **Resistance Management:** *Make only* <u>one</u> application of a group 14 containing herbicide such as fomesafen (REFLEX, PREFIX, FLEXSTAR GT) or flumioxazin (VALOR) per growing season.

Prowl 3.3EC	1.8-2.4 pt			21 days	24 hours
(pendimethalin)		0.74-0.99 lb	3		
Prowl H ₂ O 3.8EC	1.5-2.0 pt	0.71-0.95 lb			

Comments: Controls annual grasses and small-seeded broadleaf weeds. Apply at planting or up to 2 days after planting. If your field has a history of poor Palmer amaranth control with yellow herbicides, consider tank mixing with BOUNDARY or VALOR. Good control of Florida pusley. Effective for Brazil pusley emerging from seed but not effective against plants growing from root stock. Do not exceed one application per crop season at the highest rate per acre for any given soil type.

Herbicide	Rate/Acre Broadcast		Mode of Action	Preharvest	Restricted Entry
	Formulation	Active Ingredient	Mode of Action	Interval	Interval
Pursuit 70DF	1.44 oz			85 days	4 hours
(imazethapyr)		0.063 lb	2		

Pursuit 2AS 4.0 oz

Comments: Controls annual broadleaf weeds and provides some nutsedge suppression. Tank mix with PROWL, DUAL MAGNUM, or OUTLOOK for improved annual grasses control. PURSUIT should only be applied once per season to soybeans. Do not apply CLASSIC, CANOPY, or SCEPTER to field previously treated with PURSUIT. Do not tank mix with COMMAND.

Python 80WDG 0.89-1.14 oz 85 days 12 hours (flumetsulam) 0.045-0.057 lb 2

Comments: Controls several annual broadleaf weeds including lambsquarters, pigweeds, and prickly sida; generally, provides control of light to moderate infestations of Florida beggarweed, common ragweed, and sicklepod. Marginal control of annual morningglory. Tank mix with PROWL, OUTLOOK, or DUAL MAGNUM for improved annual grass control.

Reflex 2EC 1.0-1.5 pt 70 days 24 hours (fomesafen) 0.25-0.375 lb 14

Comments: Controls *glyphosate- and ALS-resistant Palmer amaranth,* annual morningglory, bristly starbur, and other broadleaf weeds. Tank mix PROWL, BOUNDARY, or DUAL MAGNUM for increased grass activity. Do not exceed 1.5 pt/A (0.375 lb ai/A) of REFLEX per calendar year.

Resistance Management: Make only <u>one</u> application of a group 14 containing herbicide such as fomesafen (REFLEX, PREFIX, FLEXSTAR GT) or flumioxazin (VALOR) per growing season.

Rowel FX 40.3WDG	3.0-5.0 oz			 12 hours
(flumioxazin		0.139-0.234 lb	14	
+		+		
chlorimuron-ethvl)		0.048-0.080 lb	2	

Comments: Controls annual morningglory, hemp sesbania, sicklepod, smartweed, glyphosate-resistant Palmer amaranth. Tank mix with *pendimethalin* or COMMAND for enhanced grass activity. On soils with a composite pH of 7.0 or less, apply 4.0 to 5.0 oz/A of ROWEL FX. Do not graze treated fields or feed treated forage or hay to livestock.

 Scepter 70DF
 2.8 oz
 90 days
 12 hours

 (imazaquin)
 0.12 lb
 2

Comments: Controls Florida beggarweed, annual morningglory, *glyphosate-resistant Palmer amaranth*, and Florida pusley. Tank mix with PROWL, TREFLAN, OUTLOOK, or other labeled herbicides for grass control. Do not apply CLASSIC, CANOPY, SQUADRON, SYNCHRONY, PURSUIT PLUS, or PURSUIT to field previously treated with SCEPTER. Do not plant cotton within 18 months of application.

Sonic 70DG	3.0-5.0 oz			65 days	12 hours
(chloransulam-methyl		0.015-0.025 lb	2		
+		+			
sulfentrazone)		0.116-0.193 lb	14		

Comments: Apply SONIC to the soil surface prior to planting, at planting, or up to 3 days after planting. Properly closed seed furrows are necessary when applying at planting. Do not apply SONIC to soils classified as sands containing less than 1% organic matter. Do not feed treated soybean forage or soybean hay to livestock. Do not make more than one soil application per crop year. Do not apply more than 8 oz of SONIC per acre per season.

Herbicide	Rate/Ac	re Broadcast	Mode of Action	Preharvest	Restricted Entry
	Formulation	Active Ingredient	Mode of Action	Interval	Interval
Spartan 4F	4.5-8.0 fl oz			None	12 hours
(sulfentrazone)		0.14-0.25 lb	14		

Comments: Apply SPARTAN 4F to the soil surface prior to planting or up to 3 days after planting. Do not apply SPARTAN after 3 days because injury may occur as seeds are germinating. Excellent control of morningglory, pigweed, lambsquarters, and yellow nutsedge. Tank mix with PROWL, OUTLOOK, or DUAL MAGNUM for improved annual grass control. Do not apply more than 12 fl oz/A of SPARTAN per 12-month period. Do not apply SPARTAN to soils classified as sands with less than 1.0% organic matter.

Spartan Charge 3.5S	5.5-8.5 fl oz			None	12 hours
(carfentrazone		0.015-0.026 lb	14		
+		+			
sulfentrazone)		0.14-0.21 lb	14		

Comments: Apply SPARTAN CHARGE to the soil surface prior to planting or up to 3 days after planting. Do not apply SPARTAN CHARGE after 3 days because injury may occur as seeds are germinating. SPARTAN CHARGE will provide postemergence activity on weeds (less than 3 inches in height) present at the time of application. Sprayer calibration and good agitation are essential with application of SPRATAN CHARGE. Excellent control of morningglory, pigweeds, lambsquarters, and yellow/purple nutsedge. Tank mix with PROWL, OUTLOOK, or DUAL MAGNUM for improved annual grass control. Do not apply more than 8.5 fl oz/A of SPARTAN CHARGE per 12-month period. Do not apply SPARTAN CHARGE to soils classified as sands with less than 1.0% organic matter.

Surveil 48WG	3.5-4.2 oz			65 days	12 hours
(chloransulam methyl)		0.026-0.032 lb	2		
+		+			
flumioxazin)		0.079-0.095 lb	14		

Comments: Apply SURVEIL to the soil surface prior to planting, at planting, or up to 3 days after planting. Application after soybeans have begun to crack or are emerged will result in severe crop injury. Do not tank mix SURVEIL with a group 15 herbicide such as WARRANT, MICRO-TECH, AXIOM, DOMAIN, BOUNDARY, DUAL MAGNUM, DUAL II MAGNUM, FRONTIER, or OUTLOOK within 14 days of planting soybeans unless soybeans are planted under no-till or minimum tillage conditions on wheat stubble or no-till field corn stubble. For additional spectrum of weed control, SURVEIL may be tank mixed with METRIBUZIN, LOROX, PROWL, or COMMAND. Do not irrigate when soybeans are cracking. Do not apply more than 4.2 oz of SURVEIL per acre during a growing season. Spray equipment must be cleaned each day following SURVEIL application.

Herbicide	Rate/Ac	re Broadcast	Mode of Action	Preharvest	Restricted Entry
	Formulation	Active Ingredient	Mode of Action	Interval	Interval
Trivence 61.3 WDG	8.0-10.0 oz			None	12 hours
(chlorimuron-ethyl		0.020-0.024 lb	2		
+		+			
flumioxazin		0.064-0.080 lb	14		
+		+			
metribuzin)		0.223-0.279 lb	5		

Comments: Apply TRIVENCE to the soil surface prior to planting, at planting, or up to 3 days after planting. Do not apply more than 8.7 oz/A of TRIVENCE on coarse textured soils. Do not exceed 9.0 oz/A of TRIVENCE on soils with a composite pH of 7.0 or greater. Controls several broadleaf weeds including *ALS-and glyphosate-resistant Palmer amaranth*, prickly sida, and tropic croton. For additional weed control spectrum, TRIVENCE may be tank mixed with COMMAND, *linuron, metribuzin, pendimethalin*, or *pyroxasulfone*. Do not tank mix TRIVENCE with *metolachlor* (DUAL MAGNUM, BOUNDARY), *dimethenamid-p* (Outlook), *alachlor* (INTRRO), or *flufenacet* (AXIOM, DOMAIN) or soybean injury may occur especially when application is followed by prolonged periods of cool, wet weather. Do not apply TRIVENCE within 14 days before or after an application of an organophosphate insecticide on any soybean variety that is not STS or STS/RR as severe crop injury may occur. Do not irrigate soybeans during cracking. *Be sure to follow the clean-out instructions for removing TRIVENCE from the sprayer after each day's use; <i>do not let spray solution sit overnight in the tank*.

Valor SX 51WDG	2.0-3.0 oz			60 days	12 hours
(flumioxazin)		0.064-0.096 lb	14		

Rowel 51WDG

Valor EZ 4SC 2.0-3.0 fl oz

Comments: Apply VALOR/ROWEL to soybean prior to planting, at planting, or up to 3 days after planting. Controls several broadleaf weeds including *ALS-and glyphosate-resistant Palmer amaranth*, prickly sida, and tropic croton. For additional residual grass and broadleaf control, tank mix with COMMAND, FIRSTRATE, LOROX, PURSUIT PLUS, PYTHON, *pendimethalin*, SQUADRON, or SCEPTER. Do not apply more than 3 oz/A of VALOR/ROWEL during a single growing season. Do not tank mix VALOR/ROWEL with *metolachlor* (DUAL MAGNUM, BOUNDARY), *dimethenamid-p* (Outlook), *alachlor* (INTRRO), or *flufenacet* (AXIOM, DOMAIN) or soybean injury may occur especially when application is followed by prolonged periods of cool, wet weather. Do not irrigate soybeans during cracking. *Be sure to follow the clean-out instructions for removing VALOR/ROWEL from the sprayer after each day's use; <i>do not let VALOR/ROWEL sit overnight in the tank*.

Resistance Management: Make only <u>one</u> application of a group 14 containing herbicide per growing season.

Herbicide	Rate/Ac	re Broadcast	Mode of Action	Preharvest	Restricted Entry
	Formulation	Active Ingredient	Mode of Action	Interval	Interval
Valor XLT 40.3WDG	3.0-5.0 oz				12 hours
(flumioxazin		0.057-0.094 lb	14		
+		+			
chlorimuron)		0.019-0.032 lb	2		

Comments: Controls several broadleaf weeds including *ALS-and glyphosate-resistant Palmer amaranth*, prickly sida, and tropic croton. For enhanced residual control of broadleaf weeds in reduced tillage fields, tank mix with DUAL, METRIBUZIN, LINURON, or WARRANT. Areas (i.e., in the crop rows) that are excessively disturbed by the planting operation may see diminished weed control. Do not apply VALOR XLT within 14 days before or after an application of an organophosphate insecticide on any soybean variety that is not STS or STS/RR. For enhanced grass activity, tank mix PROWL or COMMAND. Do not tank mix VALOR XLT with metolachlor (DUAL MAGNUM, BOUNDARY), dimethenamid-p (Outlook), alachlor (INTRRO), or flufenacet (AXIOM, DOMAIN) or soybean injury may occur especially when application is followed by prolonged periods of cool, wet weather. Do not apply more than 5 oz/A of VALOR XLT per growing season. Do not use VALOR XLT on soils with a composite pH of greater than 7.6. *Be sure to follow the cleanout instructions for removing VALOR XLT from the sprayer after each day's use; do not let VALOR XLT sit overnight in the tank*.

Resistance Management: Make only <u>one</u> application of a group 14 containing herbicide per growing season.

Warrant 3.0ME	1.25-2.0 qt			 12 hours
(acetochlor)		0.94-1.5 lb	15	

Comments: Provides residual control of small seeded broadleaves (including glyphosate-resistant Palmer amaranth) and grasses. Apply after planting but before weeds germinate. The optimum rate of WARRANT is 3 pt/A. Do not exceed 4.0 qt/A of WARRANT per season. Tank mix with GLYPHOSATE or PARAQUAT to control weeds that have germinated since planting. Environmental conditions that follow application of WARRANT including cold, wet soils or saturated conditions from excessive rain may result in crop injury. Do not apply *acetochlor* within 50ft of any well where depth to ground water is 30 feet or less: sands with less than 3% organic matter; loamy sands with less than 2% organic matter; or sandy loams with less than 1% organic matter. These restrictions do not apply to areas outside of the 50ft distance to the well.

Warrant Ultra 3.45ME	48 fl oz			45 days	12 hours
(acetochlor		1.07 lb	15		
+		+			
fomesafen)		0.24 lb	14		

Comments: Apply WARRANT ULTRA after planting soybeans but before weeds germinate. Environmental conditions that follow application of WARRANT ULTRA including cold, wet soils or saturated conditions from excessive rain may result in crop injury. Do not apply *acetochlor* within 50ft of any well where depth to ground water is 30 feet or less: sands with less than 3% organic matter; loamy sands with less than 2% organic matter; or sandy loams with less than 1% organic matter. These restrictions do not apply to areas outside of the 50ft distance to the well.

_					
Zidua 85WG	1.5-3.0 oz	0.080-0.159 lb		None	12 hours
(pyroxasulfone)			15		
Zidua SC 4.17SC	2.5-5.0 fl oz	0.081-0.163 lb			

Comments: Apply ZIDUA to the soil surface after planting and before the crop emergence. Soybean seed must be planted at a minimum of 1.0 inch deep. The use of ZIDUA may result in temporary growth suppression in soybean if extreme conditions of high rainfall and extended periods of water saturated soil occur duing soybean germination or early seedling development. ZIDUA may be tank mixed with OUTLOOK, PROWL H2O, PURSUIT, VERDICT. Do not apply more than 2.1 oz/A of ZIDUA per cropping season on coarse textured soils. Do not make more than one application of ZIDUA to soybean in the spring.

Weed Response to Postemergence Herbicides for Soybean Weed Management¹

weed Response to 1 osterner	9					,						1		
	Aim/ET	Assure II	Basagran	Cadet	Classic	Cobra	Dicamba ²	FirstRate	Flexstar	Flexstar GT ³	Fusilade DX	Fusion	Glyphosate ³	Harmony
anoda, spurred	F	P	G		F	F	G	F	F	Е	P	P	GE	Р
barnyardgrass	G	GE	F	G	P	P	P	P	G	Е	Е	Е	Е	
beggarweed, Florida	F	P	P	G	Е	P	G	FG	P	G	P	P	G	
bermudagrass	Р	GE	P	P	P	P	P	P	Р	G	G	G	G	P
citronmelon	P	P	P	P		G	G			G	P	P	G	P
cocklebur, common	GE	P	Е		Е	GE	Е	Е	Е	Е	P	P	Е	FG
cowpea	P	P	P	P	G	P	Е	P	F	FG	P	Р	G	P
crabgrass	P	Е	P	P	P	P	P	P	P	Е	G	GE	Е	P
crotalaria, showy	F	P	P	F		Е	G		GE	GE	P	P	GE	
croton, tropic	G	P	P		P	G	GE	P	G	Е	P	Р	GE	P
crowfootgrass	P	Е	P	P	P	P	P	P	P	Е	FG	GE	Е	P
dayflower, Benghal		P			F		P				P	P	G	
eclipta	FG	P	FG	FG		GE	G		GE	Е	P	Р	E	
goosegrass	P	Е	P	P	P	P	P	P	P	Е	G	GE	Е	P
jimsonweed	GE	P	Е		GE	GE	Е	Е	Е	Е	P	P	Е	F
johnsongrass, seedling	Р	Е	P	P	P	P	P	P	Р	Е	GE	GE	E	P
johnsongrass, rhizome	P	G	P	P	P	P	P	P	P	Е	GE	G	Е	P
lambsquarters, common	P	P	F		P	P	Е	P	F	Е	P	P	Е	GE
morningglory spp.	G	P	F	G	G	G	Е	Е	GE	GE	P	Р	FG	FG
nutsedge, purple	P	P	P	P	PF	P	P	PF	P	G	P	P	G	P
nutsedge, yellow	P	P	G	P	G	P	P	PF	F	FG	P	P	FG	P
panicum, fall	P	Е	P	P	P	P	P	P	Р	Е	GE	GE	Е	P
panicum, Texas	P	Е	P	P	P	P	P	P	P	Е	G	GE	Е	P
pigweed spp.	G	P	P	G	F	G	Е	Р	G	Е	Р	P	Е	GE
ALS-resistant	G	P	P	G	P	G	Е	P	G	Е	P	P	Е	P
glyphosate-resistant	G	P	P	G	F	G	Е	P	G	Е	P	P	P	GE
poinsettia, wild	GE	P	P		P	GE	Е	GE		GE	P	P	GE	
purslane, common	G	P	F	G		Е				G	P	P	F	
pusley, Florida	G	P	P		F	G	P	G		G	P	P	PF	F
ragweed, common	E	P	F		G	Е	Е	Е	GE	Е	P	P	GE	F
redweed	G	P	GE	G	F	F	E			G	P	P	G	
sandbur	P	Е	P	P	P	PF	P	P	P	Е	G	GE	Е	P
senna, coffee	FG	P	G		P	FG	Е			FG	P	P	GE	G
sesbania, hemp	G	P	P	G	Е	G	E	PF	Е	Е	P	P	PF	F
sicklepod	P	P	P	G	G	P	Е	F	P	Е	P	P	Е	P
sida, prickly	G	P	G		P	G	E	P	F	G	P	P	G	P
signalgrass, broadleaf	P	Е	P	P	P	PF	P	P	P	Е	G	Е	Е	P
smartweed, Pennsylvania	G	Е	GE	G	G	GE	Е		G	G	P	P	G	GE
spurge	FG	P	F	FG		GE	Е		G	G	P	P	G	
starbur, bristly	GE	P	G		G	GE	Е	Е		Е	P	P	GE	P
velvetleaf	G	P	G		GE	G	Е	G	F	Е	P	P	GE	G
vol. corn	P	G	P	P	P	F	P	P	F	F	GE	GE	Е	P
RR hybrids	P	G	P	P	P	F	P	P	F	F	GE	GE	P	P
RR/LL hybrids Wey to Response Patings: E - excellent control	P	G	P	P	P	F	P	P	F	F	GE	GE	P	P

^{**}Rey to Response Ratings: E = excellent control, 90% or better; G = good control, 80 to 90%; F = fair control, 70 to 80%; P = poor control, less than 70%; --- =

Insufficient Data.

2USE ONLY XTENDIMAX, FEXAPAN, OR ENGENIA DICAMBA HERBICIDES ON XTEND (DICAMBA TOLERANT) SOYBEAN VARIETIES. Do not use any other dicamba product on XTEND soybeans.

²Use only on glyphosate-tolerant soybean varieties.

Weed Response to Postemergence Herbicides for Soybean Weed Management (cont.) $^{\scriptscriptstyle 1}$

Treed Response to 1 oscerne	9 -						<i>5~</i>					,			,		
	Liberty ²	Outlook ³	Poast/ Plus	Prefix	Pursuit	Raptor	Reflex	Resource	Scepter	Select/ MAX	Sequence ⁴	Storm	Ultra Blazer	Warrant ³	Warrant Ultra	Zidua/Zidua SC	2,4-DB
anoda, spurred	P	P	P	P	F	F	P	P	P	P	GE	F	P	P	P		P
barnyardgrass	G	GE	GE	F	G	F	F	G		GE	Е	G	G	GE	F	Е	P
beggardweed, Florida	GE	F	P	P	P		P		P	P	G	P	P	F	P	P	P
Bermudagrass	P	P	FG	Р	P	P	P	Р	P	G	G	P	P	P	P	P	P
citronmelon	G	P	P		P	P				P	G	G	F	P		P	P
cocklebur, common	Е	P	P	G	Е	Е	G	G	Е	P	Е	GE	G	P	G	P	GE
cowpea	G	P	Р	F	P	P	F	G	P	P	FG	P	F	P	F	P	P
crabgrass	FG	Е	GE	P	PF	FG	P	P	P	GE	Е	P	P	Е	P	Е	P
crotalaria, showy	G	P	P	GE	P	P	GE			P	G	Е	Е	P	GE	P	
croton, tropic	G	P	P	G	P	P	G	P	P	P	GE	GE	G	P	G		P
crowfootgrass	G	Е	FG	P	P	FG	P	P	P	G	Е	P	P	Е	P	Е	P
dayflower, Benghal	PF	G	P		G					P	F	F	P	G		GE	P
eclipta	G	P	P	G			G	GE		P	G	G	GE	P	G		
goosegrass	P	Е	G	P	P	FG	P	P	P	G	E	P	P	Е	P	GE	P
jimsonweed	G	P	P	Е	FG	E	E	G	P	P	E	Е	E	P	Е	GE	G
johnsongrass, seedling	G	F	GE	P	GE	FG	P	P	P	GE	E	 Р	P	F	P	GE	P
johnsongrass, rhizome	F	P	FG	P	G	P	P	P	P	G	E	P	P	P	P	P	P
lambsquarters, common	Е	FG	P	PF	P	G	PF	G	P	P	E	G	G	FG	PF	G	F
morningglory, annual	E	P	P	GE	G	FG	GE	FG	P	P	FG	G	GE	P	GE	P	G
nutsedge, purple	P	P	P	P	G	FG	P	Р	P	P	G	P	P	P	P	P	P
nutsedge, yellow	P	F	P	F	FG	FG	F	P	P	P	FG	F	P	F	F	FG	P
panicum, fall	G	G	GE	P	F	FG	P	P	P	E	E	P	F	G	P	GE	P
panicum, Texas	G	FG	GE	P	PF	F	P	P	P	GE	E	P	P	FG	P	FG	P
pigweed spp.	FG	G	P	GE	GE	P	GE	FG	G	P	E	GE	G	G	GE	GE	F
ALS-resistant	FG	G	P	GE	P	P	GE	FG	P	P	E	GE	G	G	GE	GE	F
glyphosate-resistant	FG	G	P	GE	GE	P	GE	FG	G	P	P	GE	G	G	GE	GE	F
poinsettia, wild	GE	G	P	G	PF		G	FG	G	P	GE	G	GE	G	G		P
purslane, common	G	G	P							P	G	G	E	G			G
pusley, Florida	P	F	P	GE	P		GE	G	G	P	FG	Е	E	F	GE	G	P
redweed	G	Р	Р		F			G		P	G	GE		P			P
ragweed, common	E	P	P	GE	P	F	GE	G	F	P	GE	GE	E	P	GE	G	F
sandbur	G	G	G	P		FG	P	P	P	G	E	P	P	G	P	GE	P
senna, coffee	GE	Р	Р	FG	F	F	FG	GE	G	Р	GE	G	Е	P	FG		F
sesbania, hemp	GE	P	P	Е	P		Е	P	P	P	PF	Е	Е	P	Е		P
sicklepod	G	P	P	P	P	P	P	P	FG	P	E	P	P	P	P	F	F
sida, prickly	G	P	Р	Р	PF	G	P	Р	PF	P	G	G	P	P	P	G	P
signalgrass, broadleaf	G	P	GE	P	G	FG	P	P	P	GE	Е	P	P	P	P	G	P
smartweed, Pennsylvania	GE	P	P	G	F		G	G	F	P	G	GE	G	P	G	P	P
spurge	G		P	G	G		G			P	G	G	G		G	G	F
starbur, bristly	GE	F	P		PF			G		P	GE	FG	P	F			PF
velvetleaf	Е	P	P	P	PF	E	P	Е	P	P	GE	FG	PF	P	P	P	P
vol. corn	F	P	Е	F	G	P	F	G	P	GE	Е	F	F	P	F	P	P
RR hybrids	F	P	E	F	G	P	F	G	P	GE	P	F	F	P	F	P	P
RR/LL hybrids	P	P	E	F	G	P	F	G	P	GE	P	F	F	P	F	P	P

Insufficient Data.

²Use only on glufosinate-tolerant (LL) soybean varieties.

³For control of listed weeds, these herbicides must be applied prior to weed emergence or tank mixed with a foliar active herbicide.

⁴Use only on glyphosate-tolerant (RR) soybean varieties.

Herbicide	Rate/A	cre Broadcast	Mode of Action	Preharvest	Restricted Entry
	Formulation	Active Ingredient	Mode of Action	Interval	Interval
Aim 2EC/1.9EW	0.5-1.5 fl oz			3 days	12 hours
(carfentrazone)		0.008-0.023 lb	14		

Comments: Apply AIM to soybean from V3 up to the V10 stage. Do not apply AIM from emergence through V2 growth stage. Coverage is essential for optimum performance on weeds. Controls velvetleaf, annual morningglory, and *ALS-and glyphosate-resistant Palmer amaranth (up to 4" tall).* Coverage is essential for optimum activity. May cause temporary burn, speckling, or necrosis of the soybean leaves. Add 1 qt of NIS per 100 gallons of spray solution. May be tank mixed with GLYPHOSATE for broader spectrum control in Roundup Ready (RR) soybean only. Do not use with diphenylether herbicides (examples include ULTRA BLAZER, REFLEX, COBRA). Do not apply more than 1.5 fl oz/A of AIM per season. Do not apply to foliage that is wet from dew, rain, or irrigation. **Rainfast interval = 6 to 8 hours.**

Anthem 2.15EC	4.0-9.0 fl oz			7 days	12 hours
(pyroxasulfone		0.082-0.163 lb	15		
+		+			
fluthiacet-methyl)		0.003-0.006 lb	14		

Comments: Apply ANTHEM from planting through the third trifoliate stage (V3). Under high moisture conditions the crop may experience some temporary crop response. The crop will rapidly outgrow these effects and develop normally with no reduction in yield. On coarse textured soils (with less than 3% organic matter), do not apply more than 6.8 oz/A of ANTHEM per cropping season. On other soil types, do not apply more than 11.4 oz/A of ANTHEM per cropping season. For enhance control of larger weeds, ANTHEM may be tank mixed with CADET, MARVEL, or other appropriate postemergence soybean herbicides.

Assure II 0.88E	5-12 fl oz			80 days	12 hours
(quizalofop)		0.034-0.069 lb	1		

Comments: Apply 7-8 oz/A overtop to control annual grasses up to 6" tall. Apply 5 oz/A to control volunteer RR-corn in RR-soybean. For control of rhizome johnsongrass, apply 5 oz of Assure II when johnsongrass is 10-24" tall and then retreat with 5 oz when regrowth reaches 6-10" tall. For bermudagrass control, apply 10-12 oz/A at 3" tall (up to 6" runners). Add COC at 1 gal/100 gallons or 1 qt/100 gallons of spray mixture. Do not exceed 18 oz/A in a growing season. Do not apply ASSURE II after pod set. **Rainfast interval = 1 hour.**

Basagran 4S	1.5-2.0 pt			12 days	48 hours
(bentazon)		0.75-1.0 lb	6		

Comments: Soybean is tolerant of BASAGRAN at all growth stages. Controls cocklebur, bristly starbur, annual morningglory, and prickly sida. At the high rate, provides temporary suppression of yellow nutsedge (regrowth is likely). May cause a slight leaf burn or speckling. Treat when broadleaf weeds are small and actively growing (less than 4" tall). Adjust rate according to weed size as noted on label. Add COC at 1-2 pt/A or UAN (28-32%) at 4-8 pt/A or AMS at 2.5 lb/A. Do not apply more than 4 pt/A of BASAGRAN per season. **Rainfast interval = 4 hours.**

Cadet 0.91EC	0.4-0.6 fl oz			60 days	12 hours
(fluthiacet-methyl)		0.003-0.004 lb	14		

Comments: Apply CADET after the 1st trifoliate through full flowering growth stage. Controls *glyphosate- and ALS-resistant Palmer amaranth (less than 2 inches tall)*, annual morningglory, sicklepod. Apply in a minimum of 15 gallons per acre spray volume. Do not apply more than 1.25 fl oz/A per cropping season. Do not apply through the air. Do not let CADET sit in the sprayer or shuttle tanks overnight. Do not apply to weeds that are under drought stress. **Rainfast interval = 4 hours.**

Herbicide	Rate/Ac	Rate/Acre Broadcast		Preharvest	Restricted Entry
	Formulation	Active Ingredient	Mode of Action	Interval	Interval
Classic 25DF	0.5-0.75 oz			60 days	12 hours
(chlorimuron)		0.008-0.012 lb	2		

Comments: Apply CLASSIC after 1st trifoliate has fully expanded up to 60 days before crop maturity. Controls sicklepod, bristly starbur, and annual morningglory. CLASSIC is weak on Palmer amaranth. Include NIS at 1 qt/100 gallons or COC at 1 gal/100 gallons spray solution. May be tank mixed with glyphosate for broader spectrum control in RR-soybean (use the lower CLASSIC rate at 0.25-0.33 oz/A). Do not tank mix CLASSIC with organophosate insecticide or do not apply CLASSIC within 14 days before or after an application of organophosate insecticide as severe crop injury may occur. Do not tank mix CLASSIC with PYTHON as severe crop injury may occur. **Rainfast interval = 1 hour.**

 Cobra 2EC
 12.5 oz
 45 days
 12 hours

 (lactofen)
 0.2 lb
 14

Comments: Apply COBRA to soybeans anytime, but before R6 (full seed set). Controls *ALS- and glyphosate-resistant Palmer amaranth (less than 4" tall)*, annual morningglory, Florida pusley, and bristly starbur. May cause temporary leaf burn, bronzing, or speckling. Add 1-2 pt COC per 100 gallons of spray solution plus 2-4 lb/A of AMS. Do not exceed 25 oz/A of COBRA per season. Do not apply COBRA when weeds or the crop is under stress conditions or do not favor active weed growth. **Rainfast interval = 2 hours.**

Dual Magnum 7.62EC	1.0-1.33 pt			100 days	24 hours
(s-metolachlor)		0.95-1.27 lb	15		

EverpreX 7.62EC

Comments: Apply DUAL MAGNUM/EVERPREX from emergence up through the 3rd trifoliate growth stage. Will not control emerged weeds. Provides residual control of small seeded annual grasses and broadleaves. Consult label for tank mix partners. **Rainfast interval = Not applicable**

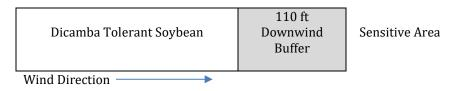
ET 0.208EC	0.5-0.75 fl oz			70 days	12 hours
(pyraflufen ethyl)		0.0008-0.0012 lb	14		

Comments: Apply ET from crop emergence up to the V6 growth stage in a minimum of 5 gal per acre by air or 10 gal per acre by ground. Controls *ALS-* and glyphosate-resistant Palmer amaranth (less than 4" tall) and annual morningglory. Do not apply more than 1.0 fl oz/A per application. Do not make more than 2 applications of ET per cropping cycle. Some transient speckling may occur on the leaves of the crop; this effect is temporary and will not occur on new growth. **Rainfast interval = 1 hour.**


Herbicide	Rate/A	Rate/Acre Broadcast		Preharvest	Restricted Entry
	Formulation	Active Ingredient	Mode of Action	Interval	Interval
Engenia 5.0SL	12.8 fl oz.			7 days	24 hours
(dicamba)		0.5 lb ae	4		

Comments: ENGENIA is a RESTRICTED USE PESTICIDE (ONLY certified applicators may purchase and apply ENGENIA). No applications of ENGENIA are permitted after December 20, 2020. USE ONLY ON SOYBEAN VARIETIES CONTAINING THE ROUNDUP READY 2 XTEND TECHNOLOGY! Apply ENGENIA over-the-top from emergence through 45 days after planting or up until first bloom (R1), whichever comes first to weeds that are less than 4 inches in height. Before applying ENGENIA, conduct a survey of the area surrounding the planned treated area for sensitive crops (i.e.d, food, forage, or other planting grown for sale, use, or consumption), sensitive areas (i.e., bodies of water and non-residential, uncultivated areas that may harbor sensitive plant species), and residential areas. Do not spray when wind is blowing in the direction of neighboring downwind sensitive crops or residential areas. Wind shifts may occur during application, if wind direction shifts toward a neighboring sensitive crop (see product label for details) or residential areas, the applicator must STOP application. Consult www.engeniatankmix.com for approved nozzles (use nozzles that produce extremely coarse to ultra-coarse droplets) and tank mix partners with ENGENIA. Make one to two postemergence applications with a minimum of 7 days between applications. Do not make more than two postemergence applications per season. Apply ENGENIA in a minimum of 15 gallons per acre. Do not apply at wind speeds less than 3 mph or greater than 10 mph. Do not exceed a boom height of 24 inches above target pest or crop canopy. ENGENIA applications can only be made from 1 hour after sunrise until 2 hours before sunset. Do not aerially apply ENGENIA. Do not apply during temperature inversion conditions because drift potential is high. Do not exceed a ground speed of 15 miles per hour (5 mph is recommended ground speed). Do not tank mix ammonium-based products with ENGENIA. It is recommended by BASF to check the spray solution pH prior to adding ENGENIA and add a buffering agent if pH is below 5. Do not tank mix ENGENIA with LORSBAN insecticide. Do not apply ENGENIA if expected rainfall amount may exceed soil field capacity and result in runoff in the next 24 hours. Clean spray equipment immediately after applying ENGENIA using the triple rinse method as recommended on the ENGENIA product label. Rainfast interval = 4 hours.

Buffer Requirements for Sensitive Areas/Sensitive Crops/Residential Areas: Prior to apply ENGENIA, the following website must be consulted for a listing of counties in South Carolina with endangered species present: www.epa.gov/espp/. Fields that exist in counties that harbor endangered terrestrial dicot plant species will require a 110-foot downwind buffer and a 57-foot buffer on all sides of the field. For counties without an endangered species designation, maintain a 110-foot downwind buffer between the last treated row and closest downwind edge (in the direction in which the wind is blowing). The following nonsensitive areas may be included in the buffer distance when directly adjacent to the treated field edges: roads, paved or gravel surfaces, mowed and/or managed areas adjacent to field, such as rights-of-way; planted agricultural fields containing non-sensitive crops; agricultural fields that have been prepared for planting; and areas covered by the footprint of a building, silo, or other manmade structure with walls and a roof.



DO NOT APPLY ENGENIA when wind is blowing toward **Sensitive Crops and/or Residential Areas**:



	Rate/Acre Broadcast			Davids a server at	Dantaint of Fatana
Herbicide	Formulation	Active Ingredient	Mode of Action	Preharvest Interval	Restricted Entry Interval
FirstRate 84WDG	0.3 oz			65 days	12 hours
(chloransulam-methyl)		0.016 lb	2		

Comments: FIRSTRATE may be applied after emergence up to the 50% flowering stage. Application prior to full emergence of the first soybean trifoliate leaf may cause temporary yellowing or chlorosis. Add 1-2 pt NIS plus 2.5 gal UAN or COC at 1.2 gal or MSO at 1.2 plus 2.5 gal UAN per 100 gallon of spray solution. Controls bristly starbur, annual morningglory, common ragweed, and sicklepod. Weak on Palmer amaranth. For best results, spray annual morningglory before runners emerge. Applications made to sicklepod beyond the 1-leaf stage will result in reduced control. A second 0.3 oz/A FIRSTRATE application may be necessary 7-10 days afterward to control sicklepod. FIRSTRATE may be tank mixed with ASSURE II, BASAGRAN, CLASSIC, COBRA, GLYPHOSATE, FLEXSTAR, FUSION, HARMONY GT, PHOENIX, POAST PLUS, PURSUIT, RAPTOR, REFLEX, RELIANCE, RESOURCE, SELECT, SYNCHRONY STS, or ULTRA BLAZER. **Rainfast interval = 2 hours.**

Flexstar 1.88SC (fomesafen + adjuvants)	1.0-1.5 pt	0.24-0.35 lb	14	45 days	24 hours
Reflex 2EC (fomesafen)	1.0-1.5 pt	0.25-0.38			

Comments: Controls annual broadleaf weeds such as cocklebur, *ALS-* and glyphosate-resistant Palmer amaranth, and annual morningglory. Add NIS at 1-2 qt or COC at 0.5-1.0 gallons per 100 gallons of spray solution. Do not apply after soybeans begin blooming. Do not exceed 1.5 pt per acre per season. Avoid applying FLEXSTAR or REFLEX to weeds that are under stress from moisture, temperature, or chemical injury as reduce weed control and/or increased crop response may occur. **Rainfast interval = 1 hour.**

Resistance Management: *Make only one application of a group 14 containing herbicide per growing season.*

3.0-4.5 pt		45 days	24 hours
0.25-0.37 lb	14		
+			
0.99-1.5 lb ae	9		
	0.25-0.37 lb +	0.25-0.37 lb 14	0.25-0.37 lb 14 +

Flexstar GT 3.5 2.82SL 3.5-5.3 pt

Comments: USE ONLY ON SOYBEAN VARIETIES DESIGNATED AS ROUNDUP READY! Controls annual broadleaf weeds such as cocklebur, *ALS- and glyphosate-resistant Palmer amaranth (less than 3 inches tall)*, and annual morningglory. Add AMS at 8.5 lb per 100 gal of spray solution. Do not exceed 4.5 pt/A (FLEXSTAR GT) or 5.3 pt/A (FLEXSTAR GT 3.5) per season. Avoid applying FLEXSTAR GT to weeds that are under stress from moisture, temperature, or chemical injury as reduce weed control and/or increased crop response may occur. **Rainfast interval = 1 hour.**

Resistance Management: *Make only* **one** *application of a group 14 containing herbicide per growing season.*

Fusilade DX 2EC	8-12 fl oz			60 days	12 hours
(fluazifop-p-butyl)		0.125-0.188 lb	1		

Comments: Controls annual and perennial grasses before they exceed 6-8" tall. For rhizome johnsongrass control, apply 12 fl oz/A when it is 8-18" tall. Make a second application (8 fl oz/A) when regrowth is 6-12" tall. For bermudagrass, apply 12 fl oz/A when runners are 4-8" long, and repeat 8 fl oz/A when re-growth reaches 4-8". Add COC at 1 gal/100 gallon or NIS 2 pt/100 gallon of spray solution. Controls volunteer corn in all types of soybean varieties. Do not apply more than 30 fl oz/A of FUSILADE per growing season. Do not apply more than 24 fl oz/A from emergence to V5 growth stage. Do not apply more than 6 fl oz/A from bloom to R1 growth stage. **Rainfast interval = 1 hour.**

Herbicide	Rate/Acre Broadcast		Mode of Action	Preharvest	Restricted Entry
	Formulation	Active Ingredient	Mode of Action	Interval	Interval
Fusion 2.56EC	8-12 fl oz			90 days	24 hours
(fluazifop-p-butyl		0.125-0.189 lb	1		
fenoxaprop-p-ethyl)		0.035-0.053 lb	1		

Comments: Apply 8 fl oz/A for control of most annual grasses before they exceed 6-8" tall. For rhizome johnsongrass, apply 10-12 fl oz/A for control of johnsongrass 8-18" tall. A second 8 fl oz/A treatment may be applied to control regrowth 6-12" tall. For bermudagrass, treat 4-8" runners with 12 fl oz/A, and then apply a second application of 8 fl oz/A to 4-8" re-growth. Add COC at 1 gal/100 or NIS at 2 pt/100 gallon of spray solution. Controls volunteer corn in all types of soybean varieties. **Rainfast interval = 1 hour.**

Glyphosate 9 7 days 4 hours acid equivalent (ae)

4.5 lb ae/gal. 22-44 fl oz 0.75-1.5 lb ae

Comments: USE ONLY ON SOYBEAN VARIETIES DESIGNATED AS ROUNDUP READY! Apply from emergence through flowering growth stage (R2 growth stage). Controls annual grasses and broadleaf weeds. Will not control glyphosate-resistant Palmer amaranth. Single or sequential applications may be made. Do not exceed 5.96 lb ae/A (5.3 qt/A) for all combined application types over the entire year. Do not exceed 2.25 lb ae/A (64 fl oz/A) for all combined applications from emergence through R2 growth stage. Do not apply GLYPHOSATE to weeds that are drought stressed; apply only to actively growing weeds. Tank mix partners include BASAGRAN, ULTRA BLAZER, COBRA, FIRSTRATE, FLEXSTAR, HARMONY GT XP, PURSUIT, RAPTOR, or REFLEX. Rainfast interval = heavy rainfall soon after application may wash product off the foliage and a repeat application may be needed to ensure adequate weed control (suggest 1 hour).

Resistance Management: Glyphosate-resistant Palmer amaranth is spreading rapidly throughout South Carolina. Continued reliance on glyphosate-only programs will enhance selection and spread of resistant biotypes. Tank mixing glyphosate with other chemistries must be utilized. Biotypes of Palmer amaranth resistant to both ALS- and glyphosate chemistries have been recently confirmed in South Carolina.

Harmony GT XP 75DF	0.083 oz			45 days	12 hours
(thifensulfuron-		0.004 lb	2		
methyl)					

Harmony SG 50DF 0.125 oz

Comments: Apply to soybeans any time after the first trifoliate has fully expanded. Controls *glyphosate-resistant Palmer amaranth* up to 4" tall (*will not control ALS-resistant Palmer amaranth*). Add NIS at 1-2 pt /100 gallons or COC at 4 pt/100 gallons of spray solution plus a nitrogen fertilizer solution (UAN, 28%) at 2-4 qt/A or AMS at 2-4 lb/A. Do not tank mix HARMONY GT XP with organophosate insecticide or do not apply HARMONY GT XP within 14 days of an application of organophosate insecticide as severe crop injury may occur. *HARMONY GT XP rate can be increased up to 0.33 oz/A IF applying OVER-THE-TOP a STS or STS/RR SOYBEAN VARIETY. HARMONY SG rate can be increased up to 0.5 oz/A IF applying OVER-THE-TOP a STS or STS/RR SOYBEAN VARIETY. Rainfast interval = 3 hours.*

Resistance Management: Make only <u>one</u> application of a group 2 containing herbicide per growing season

Herbicide	Rate/A	Rate/Acre Broadcast		Preharvest	Restricted Entry
	Formulation	Active Ingredient	Mode of Action	Interval	Interval
Liberty 280SL 2.34S	29-36 fl oz			70 days	12 hours
(glufosinate)		0.53-0.66 lb	10		

Interline 2.34SL

Comments: USE ONLY ON SOYBEAN VARIETIES DESIGNATED AS LIBERTY-LINK! Spray coverage, warm temperatures, high humidity and bright sunlight are essential for maximum LIBERTY performance. Controls annual grasses, broadleaf weeds, and *ALS- and glyphosate-resistant Palmer amaranth (less than 4" tall)*. If environmental conditions prevent timely herbicide application, a single application up to 36 fl oz/A from emergence up to but not including bloom growth stage may be made followed by one additional application at a maximum of 29 fl oz/A with a season maximum of 65 fl oz. Consult label regarding tank mix partners. Add AMS at 3 lb/A to the spray solution if weeds are under stress. **Rainfast interval = 4 hours.**

Resistance Management: Do not rely solely on LIBERTY for complete weed control in soybeans. The addition of residual herbicide(s) at burndown, planting, or tank-mixed with LIBERTY will help ensure optimum weed management particularly if environmental conditions delay timely POST applications. Residual herbicides at planting reduce early season weed competition and are a key component of good resistance management strategies.

Outlook 6EC	12-18 oz			 12 hours
(dimethenamid-p)		0.56-0.84 lb	15	

Comments: Apply OUTLOOK from the first trifoliate leaf stage to the fifth-trifoliate leaf stage. Will not control emerged weeds. Provides residual control of small seeded annual grasses and broadleaves. Consult label for tank mix partners.

Rainfast interval = Not applicable

Poast 1.5E	1.0-1.5 pt			75 days	12 hours
(sethoxydim)		0.19-0.28 lb	1		

Poast Plus 1E 1.5-2.25 pt

Comments: Apply anytime during crop growth before annual grasses exceed 4-6" tall. For rhizome johnsongrass, apply 1.5 pt/A (2.25 pt/A POAST PLUS) up to 25" tall. A second 1.0 pt/A (1.5 pt/A POAST PLUS) treatment may be applied to control regrowth up to 12" tall. For bermudagrass, treat 6" runners with 1.5 pt/A (2.25 pt/A POAST PLUS), and then apply a second application of 1.0 pt/A (1.5 pt/A POAST PLUS) to 4" re-growth. Add 1 pt/A of DASH HC or SUNDANCE HC adjuvant or COC 2 pt/A. Include UAN at 4-8 pt/A or AMS at 2.5 lb/A for enhanced crabgrass activity. Do not apply more than 2.5 pt/A of POAST per application. Do not apply more than 5.0 pt/A of POAST per season. Do not apply more than 3.75 pt/A of POAST PLUS per application. Do not apply more than 7.5 pt/A of POAST PLUS per season. Consult label for tank mix partners. Controls volunteer corn in all types of soybean varieties. **Rainfast interval = 1 hour.**

Prefix 5.29EC	2.0-2.33 pt			90 days	24 hours
(s-metolachlor	1.09-	1.24 lb	15		
+		+			
fomesafen)	0.24-	0.28 lb	14		

Comments: Apply PREFIX to soybean from cracking through the third foliate growth stage. Necrotic spotting, bronzing, leaf crinkling or curling of soybean leaves may occur following postemergence applications, but soybeans soon outgrow these effects and develop normally. For enhanced control of emergence weeds in glyphosate-tolerant soybeans, tank mix PREFIX with glyphosate. Tank mix a NIS if PREFIX is applied alone or if GLYPHOSATE product does not contain a built-in adjuvant. Do not use a COC when applying PREFIX as these spray adjuvants may increase soybean injury. PREFIX may be tank mixed with KARATE or ENDIGO ZC insecticides. Do not exceed 2.33 pt/A in a singlye postemergence application. Do not exceed 3.0 pint per acre of PREFIX per season. Do use PREFIX postemergence if applied preplant, preplant incorporated, or preemergence previously.

Resistance Management: Make only <u>one</u> application of a group 14 containing herbicide per growing season.

Herbicide	Rate/A	cre Broadcast	Mode of Action	Preharvest	Restricted Entry
	Formulation	Active Ingredient	- Mode of Action	Interval	Interval
Pursuit 2AS	4.0 oz			85 days	4 hours
(imazethapyr)		0.063 lb	2		

Comments: Apply anytime after soybean emergence but before weeds exceed 3 inches. Controls bristly starbur, crabgrass, annual morningglory, and *glyphosate-resistant Palmer amaranth* (*less than 3" tall; will not control ALS-resistant Palmer amaranth*). Provides some suppression of yellow and purple nutsedge. Early application is essential for optimum weed control. Add NIS at 1.0 qt or COC at 1 gal plus UAN at 1.25-2.5 gal per 100 gal spray solution. Only one application of PURSUIT may be made during the growing season (Preplant, Preplant Incorporated, Preemergence, or Postemergence). **Rainfast interval = 1 hour.**

Resistance Management: Make only <u>one</u> application of a group 2 containing herbicide per growing season.

Raptor 1AS	4.0-5.0 fl oz		None	4 hours
(imazamox)	0.03-0.04	lb 2		

Comments: Apply anytime after soybean emergence up to bloom (but before weeds exceed 3 inches). Controls bristly starbur, crabgrass, Texas Panicum, annual morningglory, and *glyphosate-resistant Palmer amaranth* (less than 4" tall; will not control ALS-resistant Palmer amaranth). Apply the 4 floz/A rate when following a soil-applied grass herbicide (i.e., PROWL). The 5 oz/A rate should be used if no preemegence herbicide was applied. Add COC at 1 to 2 gallons/100 gallons of spray solution or a non-ionic surfactant at 1 qt/100 gallons of spray solution is required. Only one application of RAPTOR is permitted during the growing season. Do not apply more than 5 floz/A of RAPTOR per growing season. May tank mix with GLYPHOSATE (RR-soybean only), FIRSTRATE, or ULTRA BLAZER. **Rainfast interval = 1 hour.**

Resistance Management: Make only one application of a group 2 containing herbicide per growing season.

Resource 0.86EC	4.0-12.0 oz			60 days	12 hours
(fumiclorac)		0.027-0.081 lb	14		

Comments: Apply anytime after soybean emergence until 60 days before harvest. Controls annual morningglory, prickly sida, and *ALS-* and glyphosate-resistant Palmer amaranth (less than 4" tall). For enhanced control of annual morningglory in RR-soybeans only, add 2-4 oz/A of RESOURCE to the GLYPHOSATE tank (up to 6" vine). Apply 6-8 oz/A to control volunteer cotton in RR-soybeans, Liberty-Link-soybeans, and conventional soybeans. Add COC at 1 qt/A to the final spray solution. Do not apply more than 12 oz/A in a single application or more than 16 oz/A during a single growing season. **Rainfast interval = 1 hour.**

Scepter 70DG	1.4-2.8 oz			90 days	12 hours	_
(imazaauin)		0.063-0.125 lb	2			

Comments: Apply anytime after soybean emergence (better results with small soybeans). Controls *glyphosate-resistant Palmer amaranth (use higher rate; will not control ALS-resistant biotypes)*, common cocklebur, and wild poinsettia. A soil active grass herbicide (PROWL, DUAL MAGNUM, or INTRRO) should follow in a separate application for grass control. Tank mix with GLYPHOSATE (RR-soybeans only) to enhance control of sicklepod and annual grass weeds. Add NIS at 1 qt per 100-gallon spray solution. Do not apply to when weeds and soybeans are under stress. Do not apply more than once per year. **Rainfast interval = None.**

Resistance Management: Make only **one** application of a group 2 containing herbicide per growing season.

Herbicide	Rate/Ad	cre Broadcast	Mode of Action	Preharvest	Restricted Entry
	Formulation	Active Ingredient	Mode of Action	Interval	Interval
Select 2EC	6.0-16.0 oz			70 days	12 hours
(clethodim)		0.091-0.25 lb	1		

Select MAX 0.97EC

12.0-32.0 oz

Comments: Apply anytime during crop growth before annual grasses exceed 4-6" tall. For rhizome johnsongrass, apply 8 oz/A (12-14 oz/A SELECT MAX) up to 24" tall. A second 6 oz/A (6-18 oz/A SELECT MAX) treatment may be applied to control regrowth. For bermudagrass, treat 6" runners with 8 oz/A (16 oz/A SELECT MAX), and then apply a second application of 8 oz/A (16 oz/A SELECT MAX) to 6" re-growth. Add COC at 1 qt/A plus AMS at 2.5 lb/A for enhanced johnsongrass and volunteer corn activity. Consult label for tank mix partners. Controls volunteer corn in all types of soybean varieties. **Rainfast interval = 1 hour.**

Sequence 5.25L	2.5 pt			50 days	24 hours
ocquence o.2on	2.5 pt			30 days	27 Hours
(glyphosate		0.75 lb ae	Ω		
Giyphosate		0.73 ID ae	9		
_					
т		т —			
s-metolachlor)		0.04 lb	1 5		
s-metolacillor)		0.94 lb	15		

Comments: USE ONLY ON SOYBEAN VARIETIES DESIGNATED AS ROUNDUP READY! Apply from cracking up through the 3rd trifoliate. Controls annual grasses and broadleaf weeds. *s*-metolachlor component provides residual grass and small seeded broadleaf weed control. Do not apply if DUAL MAGNUM or other s-metolachlor containing herbicide was applied before the SEQUENCE application. Do not exceed 3.5 pt/A in a single application or 3.5 pt/A in a single season. **Rainfast interval = suggest 2 hours minimum.**

Storm 4EC	1.5 pt			75 days	48 hours
(bentazon	·	0.5 lb	6		
+		+			
aciflourfen)		0.25 lb	14		

Comments: Apply to soybeans after the 2^{nd} fully expanded trifoliate, but before weeds exceed the 4-leaf stage (small, actively growing weeds are the key to success). Controls common cocklebur, bristly starbur, annual morningglory, tropic croton, and spurred anoda. Weak on Palmer amaranth. Add COC at 1.0 qt/A or NIS at 1.0-2.0 pt/100 gal of spray solution. Causes temporary foliar burn on soybean. Equivalent to 1 pt/A of BASAGRAN and 1 pt/A of ULTRA BLAZER. Do not apply more than 1.5 pt/A per application or 3.0 pt/A of STORM per season. Do not apply to weeds and crop that are under stress. **Rainfast interval = 4 hours.**

Ultra Blazer 2L	0.5-1.5 pt			75 days	48 hours
(aciflourfen)		0.125-0.375 lb	14		

Comments: Apply to soybeans after the 2^{nd} fully expanded trifoliate but before weeds exceed 4" tall (small, actively growing weeds are the key to success). Controls *ALS- and glyphosate-resistant Palmer amaranth (less than 4" tall at the 1.5 pt/A rate*), bristly starbur, annual morningglory, tropic croton, and spurred anoda. For control of annual morningglories, use a sequential application of ULTRA BLAZER of 1 pt/A. Add NIS at 1.0-2.0 pt/100-gal spray solution. Tank mix with GLYPHOSATE for enhanced morningglory and *ALS- and glyphosate-resistant Palmer amaranth* control in RR-soybean. Do not apply to weeds and crop that are under stress. **Rainfast interval = 4 hours.**

Warrant 3.0ME	3 pt			 12 hours
(acetochlor)		1.125 lb	15	

Comments: Apply WARRANT over-the-top from emergence until R2 growth stage. Provides residual control of small seeded broadleaves and grasses. Optimum application timing for first broadcast application is V2-V3 leaf stage followed by a second directed application after V5 leaf stage. Do not exceed 4.0 qt/A of WARRANT per season. Tank mix with GLYPHOSATE (use only on ROUNDUP READY varieties) or LIBERTY (use only on LIBERTY LINK varieties) for control of existing weeds. Do not apply WARRANT using a sprayable fluid fertilizer as the carrier because of severe crop injury may occur. Do not apply WARRANT to the following soils within 50ft of any well where depth to ground water is 30 feet or less: sands with less than 3% organic matter; loamy sands with less than 2% organic matter; or sandy loams with less than 1% organic matter.

Herbicide	Rate/A	cre Broadcast	Mode of Action	Preharvest	Restricted Entry
	Formulation	Active Ingredient		Interval	Interval
Warrant Ultra 3.45ME	48 fl oz			45 days	12 hours
(acetochlor		1.07 lb	15		
+		+			
fomesafen)		0.24 lb	14		

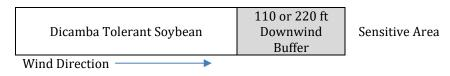
Comments: Apply WARRANT ULTRA after planting soybeans but before soybeans rech the R2 growth stage. Environmental conditions that follow application of WARRANT ULTRA including cold, wet soils or saturated conditions from excessive rain may result in crop injury. Do not apply *acetochlor* within 50ft of any well where depth to ground water is 30 feet or less: sands with less than 3% organic matter; loamy sands with less than 2% organic matter; or sandy loams with less than 1% organic matter. These restrictions do not apply to areas outside of the 50ft distance to the well. Do not graze treated area or feed treated forage to livestock following application of WARRANT ULTRA.

Herbicide	Rate/Ac	cre Broadcast	Mode of Action Preharvest		Restricted Entry
nerbiciue	Formulation	Active Ingredient	Mode of Action	Interval	Interval
Xtendimax 2.9SL	22 fl oz.			7 days	24 hours
(dicamba)		0.5 lb ae	4		


FeXapan 2.9SL

Comments: XTENDIMAX AND FEXAPAN ARE RESTRICTED USE PESTICIDES (ONLY certified applicators may purchase and apply XTENDIMAX/FEXAPAN). No applications of XTENDIMAX/FEXAPAN are permitted after December 20, 2020. USE ONLY ON SOYBEAN VARIETIES CONTAINING THE ROUNDUP READY 2 XTEND TECHNOLOGY! Apply XTENDIMAX/FEXAPAN over-the-top from emergence through 45 days after planting or up until first bloom (R1) [whichever occurs first] to weeds less than 4 inches in height. Before applying XENDIMAX/FEXAPAN, conduct a survey of the area surrounding the planned treated area for sensitive crops (i.e., food, forage, or other planting grown for sale, use, or consumption), sensitive areas (i.e., bodies of water and non-residential, uncultivated areas that may harbor sensitive plant species), and residential areas. Do not spray XTENDIMAX/FEXAPAN when wind is blowing in the direction of neighboring sensitive crops or residential areas. Wind shifts may occur during application, if wind direction shifts toward a neighboring sensitive crop (see product labels for details) or residential **STOP** areas, the applicator must application. Consult the websites www.xtendimaxapplicationrequirements.com or www.fexapanapplicationrequirements.dupont.com for the approved nozzles and operating pressures. Make one to two postemergence applications with a minimum of 7 days between applications. Apply in a minimum of 15 gallons per acre. Do not apply at wind speeds less than 3 mph or greater than 10 mph (Do not apply during an inversion). Do not exceed a boom height of 24 inches above target pest or crop canopy. XTENDIMAX/FEXAPAN applications can only be made from 1 hour after sunrise until 2 hours before sunset. Do not aerially apply XTENDIMAX/FEXAPAN. Do not exceed a ground speed of 15 miles per hour (5 mph is recommended ground speed). Do not tank mix ammonium-based products with XTENDIMAX/FEXAPAN. Do not apply XTENDIMAX/FEXAPAN if expected rainfall may exceed soil field capacity and result in runoff in the next 24 hours. Clean spray equipment immediately after applying XTENDIMAX/FEXAPAN using the triple rinse method recommended on the product label. Rainfast interval = 4 hours.

Buffer Requirements for Sensitive Areas/Sensitive Crops/Residential Areas: Prior to applying XTENDIMAX/FEXAPAN, the following EPA website must be consulted for a listing of counties in South Carolina that may harbor endangered species: www.epa.gov/espp/. Fields that exist in counties that harbor endangered terrestrial dicot plant species will require a 110-ft downwind buffer (220-foot for rates above 22 fl oz/A) and-area a 57-foot buffer on all sides of the field. For counties without an endangered species designation, maintain a 110-foot downwind buffer (220-foot rates above 22 fl oz/A) between the last treated row and closest downwind edge (in the direction in which the wind is blowing). The following areas may be included in the buffer distance when adjacent to field edges: roads, paved or gravel surfaces, mowed and/or managed areas adjacent to field, such as rights-of-way; planted agricultural fields containing corn, dicamba tolerant cotton, dicamba tolerant soybean, sorghum, proso millet, small grains, and sugarcane; agricultural field that have been prepared for planting; and areas covered by the footprint of a building, silo, or other manmade structure with walls and/or roof.



DO NOT APPLY XTENDIMAX/FEXAPAN when wind is blowing toward **Sensitive Crops and/or Residential Areas**:



Herbicide	Rate/Ad	cre Broadcast	Mode of Action	Anda of Action Preharvest	
nerbicide	Formulation	Active Ingredient	Mode of Action	Interval	Interval
Zidua 0.85WG	1.0-3.0 oz			None	12 hours
(pyroxasulfone)		0.053-0.159 lb	15		

Zidua SC 4.17SC 2.5-5.0 fl oz

Comments: Apply ZIDUA to soybeans from emergence to the third-foliate leaf stage. For additional residual and/or activity on emerged weeds add OUTLOOK, PROWL H2O, PURSUIT, RAPTOR, and/or GLYPHOSATE (glyphosate tolerant varieties only!). Do not apply more than 2.1 oz/A of ZIDUA per cropping season on coarse textured soils.

2,4-DB 2S 0.7-0.9 pt 0.18-0.23 lb 4 60 days 48 hours

2,4-DB 1.75S 0.8-1.0 pt

Comments: Apply 2,4-DB to soybeans approximately 7-10 days before first bloom up to mid-bloom (soybeans are about knee high and actively growing). Broadcast applications outside of this time could result in yield reduction. Controls common cocklebur, annual morningglory, and pigweed (less than 3"). Several tank mix partner options are available, consult label. Do treat soybeans with tank mixes of 2,4-DB and carbaryl (SEVIN) insecticides as severe crop injury may occur. **Rainfast interval = None.**

Postemergence Directed Herbicides for Weed Management in Soybean

Herbicide	Rate/A	cre Broadcast	Mode of Action Preharvest		Restricted Entry
Hei biciue	Formulation	Active Ingredient Mode of Action In	Interval	Interval	
Aim 2EC/1.9 EW	0.5-1.5 fl oz				12 hours
(carfentrazone)		0.008-0.023 lb	14		

Comments: Apply AIM as a directed spray toward the base of the plant to avoid contact with the soybean foliage. The use of spray shields will further protect the crop plant from injury. Controls velvetleaf, annual morningglory, and *ALS-and glyphosate-resistant Palmer amaranth (up to 4" tall)*. Add 1 qt of NIS per 100 gallons of spray solution. Do not feed treated soybean forage or hay to livestock. Do not tank mix and apply AIM herbicide with other diphenylether herbicides (examples include ULTRA BLAZER, REFLEX, COBRA). Do not apply more than 1.5 fl oz/A of AIM per season. Do not apply to foliage that is wet from dew, rain, or irrigation. **Rainfast interval = 6 to 8 hours.**

Paraquat 2S 1.0-2.0 pt 0.25-0.50 lb 22 15 days 24 hours

Paraquat 3S 0.75-1.5 pt

Comments: PARAQUAT is a RESTRICTED USE PESTICIDE. Apply PARAQUAT as a directed spray using a hooded or shielded sprayer to avoid contact with soybean foliage when weeds are small and actively growing. Allow 14 days between applications. For control of 2 to 3 inch sicklepod or pigweed, use the 8 fl oz/A rate. Tank mix 2,4-DB (0.2 lb ai/A) for enhanced control of annual morningglory. Use the higher rate on weeds larger than 6 inches or taller, but they may not be controlled. Do not exceed 11.6 pt/A per season for all uses. **Rainfast interval = 30 minutes.**

2,4-DB 2S 0.7-1.6 pt 0.18-0.40 lb 4 60 days 48 hours

2,4-DB 1.75S 0.8-1.8 pt

Comments: Apply 2,4-DB as a directed spray using drop nozzles where contact only occurs on the bottom third of the soybean plant. Do not allow spray to contact growing terminals of the plant. Do not apply more than 2 applications of 2,4-DB in a growing season. To control annual morningglory up to 3 inches in length, use the 0.7-0.9 pt/A rate of 2,4-DB. For all other broadleaf weeds, apply 2,4-DB at the 1.4-1.6 pt/A rate. Do treat soybeans with tank mixes of 2,4-DB and carbaryl (SEVIN) insecticides as severe crop injury may occur. **Rainfast interval = None.**

Harvest Aids for Soybean

Herbicide	Rate/A	cre Broadcast	Mode of Action Preharvest		Restricted Entry	
	Formulation	Active Ingredient	Mode of Action	Interval	Interval	
Aim 2EC	1.0-2.0 fl oz			3 days	12 hours	
(carfentrazone)		0.016-0.032 lb	14			

Aim 1.9EW

Comments: Apply to soybeans after maturity and grain has begun to dry down. Use a minimum of 10 GPA of final spray volume (5 GPA for aerial applications). Desiccates annual morningglory and other harvest impediments. If AIM was applied previously in crop, then it must be counted in the seasonal maximum use rate. Coverage is essential for maximum performance. Add a COC (1-2 gal/100 gals), NIS (1 qt/100 gals), or MSO (1-2 gal/100 gals) to the spray solution. Do not apply to foliage that is wet from dew, rain, or irrigation. **Rainfast interval = 6 to 8 hours.**

Glyphosate			9	**	12 hours
acid equivalent (ae)					
4.5 lb ae/gal	**	**			

Comments: Apply to soybeans after pods have set and have lost all green color. Preharvest applications of GLYPHOSATE are not recommended for soybeans grown for seed as a reduction in vigor or germination may occur. Rainfast interval = heavy rainfall soon after application may wash product off the foliage and a repeat application may be needed to ensure adequate weed control.

^{**}Conventional-soybeans: maximum use rate by ground for preharvest application is 3.3 qt/A (4.8 lb ae/A); applications by air are limited to 44 fl oz/A (1.5 lb ae/A); preharvest interval is 7 days.

Paraquat 2S	8.0-16.0 fl oz	0.125-0.25 lb	22	15 days	24 hours

Paraguat 3S 5.4-10.7 fl oz

Comments: PARAQUAT is a RESTRICTED USE PESTICIDE. For indeterminate varieties, apply PARAQUAT when at least 65% of the soybean pods have reached mature brown color or when seed moisture is 30% or less. For determinate soybean varieties, apply PARAQUAT when plants are mature with fully developed pods, ½ of the leaves have dropped, and the remaining leaves are yellowing. Do not apply within 15 days of harvest. For better desiccation of larger weeds, use the higher rate. Add NIS at 1 qt per 100 gal of spray solution. **Rainfast interval = 30 minutes.**

Sharpen 2.85SC	1.0-2.0 fl oz	14	3 days	12 hours
(saflufenacil)	0.022-0	.044 lb		

Comments: Apply SHARPEN after soybeans have reached physiological maturity (all pods and seed have no more green color). For indeterminate varieties apply (greater than 65% brown pods and greater than 70% leaf drop) or when seed moisture is 30% or less, and for determinate varieties, apply when beans are fully developed with more that 50% leaf drop, and remaining leaves are yellowing. Apply in a minimum of 10 GPA for ground (5 GPA for aerial) applications. Apply SHARPEN with MSO and ammonium-based adjuvant system. Do not apply to soybean grown for seed production. Do not graze treated fields or feed treated foliage. **Rainfast interval = 1 hour.**

^{**}Roundup Ready-soybeans: maximum use rate by ground or air for a preharvest application is 22 fl oz/A (0.75 lb ae/A); preharvest interval is 14 days.

SOYBEAN INSECT CONTROL

Jeremy K. Greene, Research/Extension Entomologist

The keys to managing insect pests in soybean are to:

- 1. Scout fields during high-risk periods for your area.
- 2. Correctly identify insect pests.
- 3. Use treatment thresholds to make spray decisions.
- 4. Use the safest, most economical, and environmentally sound insecticide and rate.
- 5. Accurately calibrate spray equipment, and properly apply insecticides.

SCOUTING

Check soybeans regularly from early vegetative stages to beginning maturity (R7). If velvetbean caterpillars (mainly the southern Coastal Plain) or stink bugs are a problem in your area, continue scouting until leaves start to shed (into R7). Place a high priority on checking fields in bloom from the last week of July through August. Corn earworm moths are attracted to blooming fields and will lay more eggs in open-canopied beans on high spots and lighter soil areas. Stink bugs can be difficult to scout for because they may not be found in all areas of a field. Stink bug damage can occur from pod set to when pods begin to yellow, but greatest injury occurs during early pod-fill. Because kudzu bugs are stem feeders, they can infest soybeans during any growth stage and should be scouted for regularly. The most important consideration for any field scouting program is to get a representative sample. If it is impossible to scout all fields, at least sample representative varieties and planting dates each week. Do not treat all fields based on what is found in one variety or maturity group.

Check in at least two different accessible areas of a field, such as opposite ends, or on a lighter and heavier soil type. In both areas move in 20 steps and take at least two samples. Take more samples if insect populations are not clearly above or below the treatment threshold level. To take each sample in conventional wide-row spacing, bend one row out of the way and place a 3 ft by 3 ft beat cloth (also called a ground or drop cloth) with dowel handles between the rows. Bend 3 feet of <u>one row</u> over the cloth and beat down vigorously on the soybeans at least 10 times. Move the beans back, and then count and identify insects. Divide by three to get the number of pests per row foot. Shake the cloth off thoroughly before taking another sample.

Soybeans that are drilled require insect scouting and treatment thresholds tailored for use in narrow rows. There are several sampling alternatives, but the most practical involves using a sweep net. Use a 15-inch diameter heavy-duty sweep net such that the upper edge of the net stays even with or slightly below the top of the canopy as you sweep it through the crop. Sweep forcefully with a back-and-forth motion as you walk through the field. Make one sweep with each stride. You actually make an elongated "figure 8" motion with the net; each pass covering two 38-inch rows or the equivalent width of narrow rows. Make 10 sweeps (each pass in either direction counts as a sweep); then count the number of insects in the net, being careful to sort through the leaves in the bottom of the net. Take a minimum of two 10-sweep samples in each of two different areas of the field, or more until you are confident of your estimates. Note: Sources of sweep nets are Gempler's (800-382-8473 or www.gemplers.com), Forestry Suppliers (800-647-5368 or www.forestry-suppliers.com), and SweepNets.com (408-887-7995 or www.sweepnets.com). Ask for the heavy duty 15-inch insect sweep net. Also be sure to order a replacement net.

DEFOLIATION THRESHOLDS

The general defoliation threshold for foliage-feeding pests or pest combinations is 30 percent leaf-area loss before bloom and 15 percent thereafter. There is a tendency to overestimate foliage loss, in part because insects often feed in the upper, more visible part of the canopy. In addition, there is a tendency for the eye to focus more on damaged leaves. A technique to "calibrate" or check defoliation estimates is to remove a trifoliate leaf (three leaflets) from the top, middle, and lower part of the canopy without looking. Then take an extra leaflet from the middle canopy, for a total of ten leaflets. Look at each leaflet individually, and assign a score of 0 to 10 to each based on an estimate of the portion of leaf area that is missing. For example, a score of 1 requires that at least 10% is missing; a 3 means that 30% is eaten; a 10 indicates that all or nearly the entire leaflet is gone. Add up the score total for all ten leaflets to arrive at a defoliation estimate. Calculate several such defoliation scores and compare the average to estimates made by simply scanning the canopy.

BEAT-CLOTH THRESHOLDS

The thresholds in Table 1 (per row ft) and Table 2 (per 3-ft sample) can be used with the beat cloth method.

Table 1. Treatment thresholds (per row ft) for soybean insects sampled with beat cloth.						
		Row width (inches)				
Pest	38	30	21	14	7	
stink bug	1	0.8	0.5	0.3	0.2	
corn earworm*	2	1.6	1.1	0.7	0.4	
velvetbean caterpillar	4-6	4	2.7	1.8	0.9	
soybean looper	6-8	5.5	3.8	2.6	1.3	
*this is the pod-feeding threshold for corn earworm						

Table 2. Treatment thresholds (per 3 row ft) for soybean insects sampled with beat cloth.									
ъ .			Row width (inches)					
Pest	38	30	21	14	7				
stink bug	3	2.4	1.6	1.1	0.5				
corn earworm*	6	4.7	3.3	2.2	1.1				
velvetbean caterpillar	12-18	12	8.3	5.5	2.7				
soybean looper	18-24	16	11.6	7.7	3.8				

SWEEP-NET THRESHOLDS

Sweep net thresholds in drilled soybeans are not as well-defined as those for beat/shake samples. The following thresholds should be considered guidelines until more research is available. Use percent defoliation estimates as an additional treatment guideline for foliage feeders. Prior to bloom, up to 30% defoliation is acceptable without economic yield loss, but once blooming begins, the guideline drops to 15% defoliation.

Pest	Number per 10 sweeps Comment					
stink bug	1-2					
corn earworm	3	or 15% foliage loss				
velvetbean caterpillar	10	or 15% foliage loss				
soybean looper	15	or 15% foliage loss				
kudzu bug	10 (nymphs)	1 nymph per sweep				

INSECT IDENTIFICATION

The four most common caterpillars found in soybean are the corn earworm, green cloverworm, velvetbean caterpillar, and soybean looper. Because color and size are quite variable, the field key below can be helpful in pointing out distinguishing characteristics.

FIELD KEY TO COMMON SOYBEAN CATERPILLARS

and of the same

CORN EARWORM 4 + 1 pair prolegs Curls up in hand Black "warts" on body



VELVETBEAN CATERPILLAR 4 + 1 pair prolegs Very active when handled



SOYBEAN LOOPER 2 + 1 pair prolegs Fatter at tail end Looping movement



GREEN CLOVERWORM 3 + 1 pair prolegs Not fatter at tail end Looping movement **Corn Earworm (Podworm).** Corn earworms have many color variations, but the presence of dark "warts" and more body "hairs" helps to distinguish smaller larvae from other common soybean leps. Corn earworm also tends to curl up in a C-shape when handled. They have a 4 + 1 proleg pattern, unlike green cloverworms or loopers. The primary infestation period is from the last week of July to early September. Corn earworm, often called "podworm," is a pest throughout the state feeding on foliage, blooms, pods, and terminal stems. Corn earworms and stink bugs are the most economically important pests of soybean because they feed directly on pods.

Velvetbean Caterpillar. 4 + 1 pair prolegs (3 + 1 when small); very active when touched; light green to black; causes problems around mid-August to late October; mainly found in southern Coastal Plain, especially Beaufort, Charleston, Colleton, Hampton and Jasper counties. This late-season pest is often mistakenly called "armyworm" because it seems to appear overnight in large numbers and can rapidly strip a field. The dark color of some specimens also causes confusion. If you see large numbers of very small green worms on the shake cloth late in the season, be on the alert for velvetbean caterpillar defoliation beginning in the top of the canopy.

Soybean Looper. 2 + 1 pair prolegs; looping movement; fatter at "tail-end" of body; usually causes problems from mid-August to mid-September, mainly in cotton production areas and southern coastal counties. The three pairs of thoracic (front) legs may be green or black. Leg color can change on the same insect as it ages and has no effect on insecticide tolerance. This pest prefers plants which are not drought-stressed. Damage usually starts in the middle of a lush canopy.

Green Cloverworm. 3 + 1 pair prolegs; looping movement; not fatter at tail-end; can be problem during July to September; seldom does significant damage by itself, statewide distribution. This insect is often misidentified as looper due to the looping motion of small larvae. This mistaken identity can be expensive. High rates of pyrethroids and other insecticides are often wasted on cloverworms misidentified as loopers.

Stink Bugs. Green or brown shield-shaped insects as adults, immatures with same general shape, but no wings; mainly an August-September problem; mostly southern Coastal Plain. Stink bug damage is much less obvious than caterpillar damage but usually more costly. Stink bug feeding causes shriveled seed with reduced germination and can cause small pods to abort.

Lesser Cornstalk Borer. Green-blue or purple-banded larvae, up to three-quarters of an inch long; found at soil surface or tunneled into stem; body twitches vigorously when touched; builds a sand tube often found attached to the stem. Can be serious pest during drought stress, particularly on soils with a sandy surface. Burning and disking of wheat stubble prior to planting increases lesser cornstalk borer problems. Reduced tillage reduces lesser cornstalk borer damage. This pest destroys soybean stands by girdling or tunneling into seedlings. The problem is usually misdiagnosed as poor germination or stand loss caused directly by drought stress. The preventative treatment listed under control can protect stands in high-risk situations.

Soybean (*Dectes***) Stem Borer.** Pale gray adults with long black and gray banded antennae. Larvae are cream-colored legless grubs that tunnel stems of soybeans and other hosts (ragweed, cocklebur, etc.). Larval stage is injurious to soybean by tunneling mainstems, producing seriously damaged plants and significant yield loss when infestation is early, resulting in lodged or cut plants. Associated with repetitive monoculture soybean, so crop rotation helps tremendously with prevention. Insecticide sprays are ineffective in controlling larvae or adults, and cultural practices involving crop destruction and land preparation (i.e. disking, deep plowing) are primary modes of control.

Kudzu Bugs. Kudzu bug adults grow to about the same size as adult lady beetles. They have a small, almost square-like appearance, measure approximately one-fourth inch long, and have a light brown color with an olive-green hue and dark specks. Kudzu bug eggs have a light tan color and are laid in a slanting position in two-row masses. Each barrel-shaped egg has a row of spines around the operculum (lid or opening for emerging nymphs). When immature insects hatch from the eggs, they have an orange color and remain in close proximity to the egg mass for a short time before dispersing. As nymphs grow, they take on a paler green color and a very "hairy" appearance, particularly in the late immature stages. When large numbers of adults and/or nymphs exist together, the species has a very distinct odor that can be quite strong, often to the point of being useful in detecting their presence before visually confirming it.

Timing of major soybean pest infestations South Carolina

Kudzu Bugs (all season)							
Corn Earworms							
Loopers							
					Stink Bugs		
					Velvetbean	Caterpillars	
July August			Septe	ember	October		

CHEMICAL AND RATE SELECTION

See the following section for insecticide recommendations. A rate range is usually given for pest control. Factors that influence the required rate are pest size, pest density, plant size, temperature, and application method. The higher rates generally are needed for combinations of heavy populations, larger insects, dense plant canopy, extreme temperatures (95 degrees F), and aerial application.

Use of broad-spectrum insecticides such as Lannate can result in retreatment for late-season velvetbean caterpillar outbreaks. In areas with annual velvetbean caterpillar problems, growers should consider adding Dimilin to corn earworm, stink bug, or boron treatments to prevent retreatment.

SOYBEAN INSECT CONTROL

CORN EARWORM & GREEN CLOVERWORM* (Pyrethroids/Non-Pyrethroids) BEAN LEAF BEETLE, THREECORNERED ALFALFA HOPPER, & JAPANESE BEETLE

(Pyrethroids)

Product (pyrethroids)	Product/acre	Lb ai/acre	Acre/gal	REI	PHI	Comments
beta-cyfluthrin (R)	,	0.013-0.022	, 5	12 hr	45 d	Pyrethroids
Baythroid XL 1 EC	1.6-2.8 oz		45.7-80			provide residual
lambda-cyhalothrin (R)		0.0156-0.026		24 hr	30 d	activity for VBC.
Karate Z 2.08 CS or						
Warrior II 2.08 CS	0.96-1.6 oz		80-133			Defoliation
Silencer 1 EC or						should not
Lambda-Cy 1 EC	1.92-3.2 oz		40-66.6			exceed 15-20%
esfenvalerate (R)		0.03-0.05		12 hr	21 d	after mid-bloom
Asana XL 0.66 EC	5.8-9.6 oz		13-22			or 30% before
gamma-cyhalothrin (R)		0.0075-0.0125		24 hr	30 d	mid-bloom.
Declare 1.25 CS	0.77-1.28 oz		100-166			Consider size of
zeta-cypermethrin (R)		0.0175-0.025		12 hr	21 d	population,
Mustang Max 0.8 EC	2.8-4.0 oz		32-45.7			canopy density,
zeta-cypermethrin (R) +						temperature in
bifenthrin (R)		0.025-0.06		12 hr	21 d	selecting rate.
Hero 1.24 EC	2.6-6.1 oz		21-49.2			
bifenthrin (R)		0.04-0.1		12 hr	18 d	After pods
Discipline 2 EC or						appear, treat for
Brigade 2 EC or						2 or more large
Fanfare 2 EC or						(>0.5 in) CEW
Bifenture 2 EC	2.6-6.4 oz		20-50			per row ft.
Product (non-pyrethroids)	Product/acre	Lb ai/acre	Acre/gal	REI	PHI	*!!!
indoxacarb		0.054-0.11		12 hr	21 d	*Use low rates for GCW that
Steward 1.25 EC	5.6-11.3 oz		11.3-22.8			infrequently
spinosad				4 hr	28 d	require control.
Blackhawk 36 WG	1.7-2.2 oz	0.038-0.05	-			require control.
methomyl (R)		0.225-0.45		48 hr	14 d	Treat for TCAH
Lannate 2.4 LV	0.75-1.5 pt		5.3-10.7			when stand is
carbaryl		0.75-1.25		12 hr	21 d	threatened, at 3
Sevin 80 S	0.94-1.56 lb		-			per row ft, or
Sevin XLR Plus	0.75-1.25 qt		3.2-5.33			more than
Sevin 4 F	0.75-1.25 qt		3.2-5.33			several/sweep.
chlorantraniliprole		0.047-0.067		4 hr	21 d	5-d interval/
Prevathon 0.43 SC	14.0-20.0 oz	3.31, 0.00,	6.25-9.1	****		application
methoxyfenozide/spinetoram		0.094-0.15		4 hr	28 d	
Intrepid Edge 3	4.0-6.4 oz	3.2.2	20-32			Pre-mixed

THRIPS

Product	Product/acre	Lb ai/acre	Acre/gal	REI	PHI	Comments
acephate		0.28-0.5		24 hr	14 d	Treat only when
Orthene/Acephate 97	4.6-8.0 oz		-			stand is
Orthene/Acephate 90	5.0-8.96 oz		-			threatened

GRASSHOPPERS

Deta-cyfluthrin (R)	Droduct (nyrothroids)	Droduct /core	I h ai /cara	Agno /gol	DEI	DLII	Commonts
Baythroid XL 1 EC	Product (pyrethroids)	Product/acre	Lb ai/acre	Acre/gal	REI	PHI	Comments
Nambda-cyhalothrin (R) Karate Z 2.08 CS or Warrior II 2.08 CS 1.6-1.92 oz 3.2-3.84 oz 33.3-40 12 hr solid problem on soybeans in reduced tillage systems. Eggs are deposited in the soil in pods and are not deposited in pods and are not destroyed in minimum tillage. Relighted in the soil in pods and are not destroyed in minimum tillage. Relighted in the soil in pods and are not destroyed in minimum tillage. Relighted in the soil in pods and are not destroyed in minimum tillage. Relighted in the soil in pods and are not destroyed in minimum tillage. Relighted in the soil in pods and are not destroyed in minimum tillage. Relighted in the soil in pods and are not destroyed in minimum tillage. Relighted in the soil in pods and are not destroyed in minimum tillage. Relighted in the soil in pods and are not destroyed in minimum tillage. Relighted in the soil in pods and are not destroyed in minimum tillage. Relighted in the soil in pods and are not destroyed in minimum tillage. Relighted in the soil in pods and are not destroyed in minimum tillage. Relighted in the soil in pods and are not destroyed in minimum tillage. Relighted in the soil in pods and are not destroyed in minimum tillage. Relighted in the soil in pods and are not destroyed in minimum tillage. Relighted in the soil in pods and are not destroyed in minimum tillage. Relighted in the soil in pods and are not destroyed in minimum. It is a solid pod destroyed in the soil in pods and are not destroyed in minimum tillage. Relighted in the soil in pods and are not destroyed in minimum. It is a solid pod destroyed in the soil in pods and are not destroyed in minimum tillage. Relighted in the soil in pods and are not destroyed in minimum. It is a solid pod and are not destroyed in minimum tillage. Relighted in the soil in pods and are not destroyed in minimum tillage. Relighted in the soil in pods and are not destroyed in minimum. It is a solid pod and are			0.016-0.022	15564	12 hr	45 d	
Karate Z 2.08 CS or Warrior II 2.08 CS 1.6-1.92 oz 66.6-80		2.0-2.8 oz	2224	45.7-64	0.13	00.1	
Warrior II 2.08 CS Silencer 1 EC or Lambda-Cy 1 EC 3.2-3.84 oz 33.3-40			0.026-0.03		24 hr	30 d	
Silencer 1 EC or Lambda-Cy 1 EC 3.2-3.84 oz 3.3-40							
Lambda-Cy 1 EC 3.2-3.84 oz 0.03-0.05 33.3-40 12 hr 21 d the soil in pods and are not destroyed in minimum tillage. Rejinfestation minimum tillage minimum ti		1.6-1.92 oz		66.6-80			
Sefenvalerate (R)							
Asana XL 0.66 EC 5.8-9.6 oz 13-22		3.2-3.84 oz		33.3-40			
Second Composition Composi			0.03-0.05		12 hr	21 d	
Declare 1.25 CS		5.8-9.6 oz		13-22			
zeta-cypermethrin (R) Mustang Max 0.8 EC3.2-4.0 oz0.02-0.025 32-4012 hr 32-4012 hr 12 hr 18 d 12 hr 18 d 18			0.0125-0.015		24 hr	30 d	_
Mustang Max 0.8 EC bifenthrin (R) Discipline 2 EC or Brigade 2 EC or Fanfare 2 EC or Bifenthrin (R) Discipline 2 EC or Brigade 2 EC or Fanfare 2 EC 2.6-6.4 oz 20-50 Product (non-pyrethroids) acephate Orthene/Acephate 97 Orthene/Acephate 90 Carbaryl Sevin 80 S Sevin XLR Plus or Sevin 4 F Chlorpyrifos (R) Lorsban 4 E or Chlorpyrifos 4 E or Nufos 4 E Lorsban Advanced 3.755 diflubenzuron Mustang Max 0.8 EC 3.2-4.0 oz 0.04-0.1 0.04-0.1 0.04-0.1 0.04-0.1 0.04-0.1 0.04-0.1 12 hr 21 d 12 hr 21 d 12 hr 21 d pyrethroids are needed on larger species. Dimilin, an insect growth regulator (IGR), works only on immatures and should be considered in minimum- tillage fields with a history of problems.	Declare 1.25 CS	1.28-1.54 oz		83-100			-
bifenthrin (R) Discipline 2 EC or Brigade 2 EC or Brigade 2 EC or Bifenture 2 EC Zeta-cypermethrin (R) Hero 1.24 EC Product (non-pyrethroids) acephate Orthene/Acephate 97 Orthene/Acephate 90 Carbaryl Sevin 80 S Sevin XLR Plus or Sevin 4 F Chlorpyrifos (R) Lorsban 4 E or Chlorpyrifos 4 E or Nufos 4 E Lorsban Advanced 3.755 diflubenzuron One ded spin and should be considered in minimum-tillage fields with a history of problems. Document (0.04-0.1) 12 hr 12 hr 12 hr 18 d occurs from field edges and from eggs hatching in fields. High rates of OPs and pyrethroids are needed on larger species. 21-49.2 21-49.2 21-49.2 22-50 21-49.2 24 hr 14 d pyrethroids are needed on larger species. Dimilin, an insect growth regulator (IGR), works only on immatures and should be considered in minimum-tillage fields with a history of problems.	zeta-cypermethrin (R)		0.02-0.025		12 hr	21 d	
Discipline 2 EC or Brigade 2 EC or Fanfare 2 EC or Bifenture 2 EC zeta-cypermethrin (R) + bifenthrin (R) Hero 1.24 EC Product (non-pyrethroids) acephate Orthene/Acephate 97 Orthene/Acephate 90 Sevin 80 S Sevin XLR Plus or Sevin 4 F Chlorpyrifos (R) Lorsban 4 E or Chlorpyrifos 4 E or Nufos 4 E Lorsban Advanced 3.755 difflubenzuron Discipline 2 EC or Fanfare 2 EC or Brigade 2 EC or Fanfare 2 EC or Brigade 2 EC or Brigade 2 EC or Brigade 2 EC or Brigade 2 EC or Ca-6.4 oz Do.025-0.06 Ca-6.4 oz Do.025-0.06 Ca-6.1 oz Do.026-0.0	Mustang Max 0.8 EC	3.2-4.0 oz		32-40			
Brigade 2 EC or Fanfare 2 EC or Bifenture 2 EC zeta-cypermethrin (R) + bifenthrin (R) Hero 1.24 EC 2.6-6.1 oz Product (non-pyrethroids) acephate Orthene/Acephate 97 Orthene/Acephate 90 Sevin 80 S Sevin XLR Plus or Sevin 4 F Chlorpyrifos (R) Lorsban Advanced 3.755 difflubenzuron Product or Sevin 8 G Sund S Sund	bifenthrin (R)		0.04-0.1		12 hr	18 d	
Fanfare 2 EC or Bifenture 2 EC zeta-cypermethrin (R) + bifenthrin (R) Hero 1.24 EC Product (non-pyrethroids) acephate Orthene/Acephate 97 Orthene/Acephate 90 Sevin 80 S Sevin XLR Plus or Sevin 4 F Chlorpyrifos (R) Lorsban 4 E or Chlorpyrifos 4 E Lorsban Advanced 3.755 diflubenzuron Aceded oz 2.6-6.4 oz 2.6-6.4 oz 2.6-6.4 oz 2.6-6.4 oz 2.6-6.4 oz 20-50 21-49.2 21-49.2 21-49.2 21-49.2 Acre/gal REI PHI 12 hr 21 d pyrethroids are needed on larger species. Dimilin, an insect growth regulator (IGR), works only on immatures and should be considered in minimum tillage fields with a history of problems. 4-8 0.03125 12 hr 12 hr 21 d Effective on	Discipline 2 EC or						
Bifenture 2 EC 2.6-6.4 oz 20-50 fields. High rates of OPs and pyrethroids are needed on larger species. Dimilin, an insect growth regulator (IGR), works only on immatures and should be considered in Milos 4 E C 1.0-2.0 pt 0.5-1.0 pt 0.23-0.47 8-16 lb diffubenzuron	Brigade 2 EC or						
zeta-cypermethrin (R) + bifenthrin (R) Hero 1.24 EC Product (non-pyrethroids) acephate Orthene/Acephate 97 Orthene/Acephate 90 Sevin 80 S Sevin XLR Plus or Sevin 4 F Chlorpyrifos (R) Lorsban 4 E or Chlorpyrifos 4 E or Nufos 4 E Lorsban Advanced 3.755 diflubenzuron 2.6-6.1 oz 0.025-0.06 21-49.2 21-49.2 221 d 221 d 221 d 224 hr 14 d 221 d 221 d 224 hr 14 d 221 d 221 d 224 hr 225 d 224 hr 226 d 226-6.1 oz 224 hr 227 d 228 d 228 d 228 d 229 hr	Fanfare 2 EC or						
bifenthrin (R)	Bifenture 2 EC	2.6-6.4 oz		20-50			
bifenthrin (R) Hero 1.24 EC Product (non-pyrethroids) acephate Orthene/Acephate 97 Orthene/Acephate 90 Sevin 80 S Sevin XLR Plus or Sevin 4 F Chlorpyrifos (R) Lorsban 4 E or Chlorpyrifos 4 E Lorsban Advanced 3.755 diflubenzuron Differed (Acephate 90) 2.6-6.1 oz 2.4 hr 2.1 d 2.1 d 2.1 d 2.1 d 2.1 d 2.1 d 2.2 d 2.2 d 2.2 d 2.3 d	zeta-cypermethrin (R) +						
Product (non-pyrethroids) acephate Orthene/Acephate 97 Orthene/Acephate 90 carbaryl Sevin 80 S Sevin XLR Plus or Sevin 4 F Chlorpyrifos (R) Lorsban 4 E or Chlorpyrifos 4 E or Nufos 4 E Lorsban Advanced 3.755 diflubenzuron Product/acre Lb ai/acre Acre/gal REI PHI 14 d insect growth regulator (IGR), works only on immatures and should be considered in minimum tillage fields with a history of problems. 12 hr 12 hr 24 h 28 d larger species. Dimilin, an insect growth regulator (IGR), works only on immatures and should be considered in minimum tillage fields with a history of problems. 1.0-2.0 pt 0.23-1.0 4-8 8-16 12 hr 21 d Effective on			0.025-0.06		12 hr	21 d	1 3
acephate Orthene/Acephate 97 Orthene/Acephate 90 Carbaryl Sevin 80 S Sevin XLR Plus or Sevin 4 F Chlorpyrifos (R) Lorsban 4 E or Chlorpyrifos 4 E or Nufos 4 E Lorsban Advanced 3.755 diflubenzuron A.6-8.0 oz 5.0-8.96 oz O.28-0.5 - 0.28-0.5 - 0.28-0.5 - 0.28-0.5 - 0.28-0.5 - 0.28-0.5 - 0.28-0.5 - 0.28-0.5 - 0.24 hr 14 d insect growth regulator (IGR), works only on immatures and should be considered in minimum- tillage fields with a history of problems. 1.0-2.0 pt 0.23-0.47 0.23-0.47	Hero 1.24 EC	2.6-6.1 oz		21-49.2			
acephate Orthene/Acephate 97 Orthene/Acephate 90 Sevin 80 S Sevin XLR Plus or Sevin 4 F Chlorpyrifos (R) Lorsban 4 E or Chlorpyrifos 4 E or Nufos 4 E Lorsban Advanced 3.755 diflubenzuron Orthene/Acephate 97 4.6-8.0 oz 5.0-8.96 oz 0.75-1.25 0.75-1.25 0.75-1.25 0.75-1.25 0.75-1.25 0.75-1.25 0.75-1.25 0.75-1.25 qt 0.75-1.25 qt 0.75-1.25 qt 0.23-1.0 12 hr 14 d Dimilin, an insect growth regulator (IGR), works only on immatures and should be considered in minimum-tillage fields with a history of problems. 12 hr 12 hr 12 hr 12 hr 14 d Dimilin, an insect growth regulator (IGR), works only on immatures and should be considered in minimum-tillage fields with a history of problems.	Product (non-pyrethroids)	Product/acre	Lb ai/acre	Acre/gal	REI	PHI	
Orthene/Acephate 90 5.0-8.96 oz -			0.28-0.5		24 hr	14 d	
carbaryl Sevin 80 S Sevin XLR Plus or Sevin 4 F Chlorpyrifos (R) Lorsban 4 E or Chlorpyrifos 4 E or Nufos 4 E Lorsban Advanced 3.755 diflubenzuron Sevin 80 S 0.94-1.56 lb 0.75-1.25 qt 0.75-1.25 qt 0.75-1.25 qt 0.75-1.25 qt 12 hr 21 d works only on immatures and should be considered in minimum-tillage fields with a history of problems. 24 h 28 d minimum-tillage fields with a history of problems. 1.0-2.0 pt 0.23-0.47 0.03125 12 hr 21 d Effective on	Orthene/Acephate 97	4.6-8.0 oz		-			O
Carbaryl Sevin 80 S Sevin XLR Plus or Sevin 4 F Chlorpyrifos (R) Lorsban 4 E or Chlorpyrifos 4 E or Nufos 4 E Lorsban Advanced 3.755 diflubenzuron 0.75-1.25 qt	Orthene/Acephate 90	5.0-8.96 oz		-			
Sevin 80 S Sevin XLR Plus or Sevin 4 F Chlorpyrifos (R) Lorsban 4 E or Chlorpyrifos 4 E or Nufos 4 E Lorsban Advanced 3.755 diflubenzuron 0.94-1.56 lb - 0.94-1.56 lb - 3.2-5.33 - 3.2-5.33 - 3.2-5.33 24 h 28 d minimum- tillage fields with a history of problems. 1.0-2.0 pt 0.23-0.47 0.03125 12 hr 21 d Effective on			0.75-1.25		12 hr	21 d	
Sevin 4 F Chlorpyrifos (R) Lorsban 4 E or Chlorpyrifos 4 E or Nufos 4 E Lorsban Advanced 3.755 diflubenzuron O.75-1.25 qt O.75-1.25 qt O.23-1.0 O.3125 O.31-1.0 O.31		0.94-1.56 lb		-			
Sevin 4 F 0.75-1.25 qt 3.2-5.33 considered in minimum-tillage fields with a history of problems. Lorsban 4 E or Chlorpyrifos 4 E or Nufos 4 E Lorsban Advanced 3.755 0.5-1.0 pt 0.23-0.47 8-16 considered in minimum-tillage fields with a history of problems. Lorsban Advanced 3.755 0.5-1.0 pt 0.23-0.47 8-16 considered in minimum-tillage fields with a history of problems.	Sevin XLR Plus or						
chlorpyrifos (R) Lorsban 4 E or Chlorpyrifos 4 E or Nufos 4 E Lorsban Advanced 3.755 diflubenzuron Chlorpyrifos (R) 1.0-2.0 pt 0.23-1.0 0.23-1.0 4-8 0.24 h 28 d minimumtillage fields with a history of problems. 4-8 0.23-0.47 8-16 12 hr 21 d Effective on		0.75-1.25 qt		3.2-5.33			
Lorsban 4 E or Chlorpyrifos 4 E or Nufos 4 E Lorsban Advanced 3.755 diflubenzuron Chlorpyrifos 4 E or 0.5-1.0 0.5-1.0 0.23-0.47 0.03125 Lorsban Advanced 2.755 Lorsban Advanced 3.755 Diffective on		•	0.23-1.0		24 h	28 d	
Nufos 4 E 01 Nufos 4 E 1.0-2.0 pt							O
Nufos 4 E 1.0-2.0 pt 0.5-1.0 4-8 problems. Lorsban Advanced 3.755 0.5-1.0 pt 0.23-0.47 8-16 12 hr 21 d Effective on							
Lorsban Advanced 3.755 0.5-1.0 pt 0.23-0.47 8-16		1.0-2.0 pt	0.5-1.0	4-8			problems.
diflubenzuron 0.03125 12 hr 21 d Effective on				_			
		F			12 hr	21 d	Effective on
Dimilin 2 L [R] 2.0 oz 64 nvmnhs onlv	Dimilin 2 L (R)	2.0 oz		64			nymphs only

SPIDER MITES

Product	Product/acre	Lb ai/acre	Acre/gal	REI	PHI	Comments
dimethoate		0.5		48 hr	21 d	Can be a problem
Dimethoate 4 EC	1.0 pt		8			in drought stress

VELVETBEAN CATERPILLAR

VELVETBEAN CATERPILL		T	T	1		1
Product (pyrethroids)	Product/acre	Lb ai/acre	Acre/gal	REI	PHI	Comments
beta-cyfluthrin (R)		0.0125		12 hr	45 d	VBC occurs in
Baythroid XL 1 EC	1.6 oz		80			high numbers
lambda-cyhalothrin (R)		0.0156		24 hr	30 d	but is easily
Karate Z 2.08 CS or						controlled.
Warrior II 2.08 CS	0.96 oz		133			Use higher rates
Silencer 1 EC or						for high
Lambda-Cy 1 EC	1.92 oz		66.6			populations.
esfenvalerate (R)		0.015		12 hr	21 d	Significant
Asana XL 0.66 EC	2.9 oz		44			defoliation can
gamma-cyhalothrin (R)		0.0075		24 hr	30 d	be caused by 4-
Declare 1.25 CS	0.77 oz		166			6 large VBC per
zeta-cypermethrin (R)		0.0175		12 hr	21 d	row ft, and pod
Mustang Max 0.8 EC	2.8 oz		45.7			clipping can
zeta-cypermethrin (R) +						occur after
bifenthrin (R)		0.025-0.06		12 hr	21 d	defoliation.
Hero 1.24 EC	2.6-6.1 oz		21-49.2			Treat when
Product (non-pyrethroids)	Product/acre	Lb ai/acre	Acre/gal	REI	PHI	defoliation
methoxyfenozide		0.0625	, _	4 hr	14 d	exceeds 15%
Intrepid 2 F	4.0 oz		32			after mid-bloom
diflubenzuron		0.03125-0.047		12 hr	21 d	and at 30%
Dimilin 2 L	2.0-3.0 oz		42.6-64			before mid-
spinosad				4 hr	28 d	bloom.
Blackhawk 36 WG	1.1-2.2	0.025-0.05	-			Pyrethroids can
methomyl (R)		0.09-0.18		48 hr	14 d	provide
Lannate 2.4 LV	4.8-9.6 oz		13.3-26.6			extended
carbaryl		0.5-0.75		12 hr	21 d	residual control
Sevin 80 S	0.5-1.0 lb		_			of VBC.
Sevin XLR Plus or						Dimilin is a
Sevin 4 F	1.0-1.5 pt		5.33-8.0			preventative
	•					treatment for
11					0.4.3	high-risk areas.
chlorantraniliprole		0.047-0.067		4 hr	21 d	5-d interval/
Prevathon 0.43 SC	14.0-20.0 oz		6.25-9.1			application
methoxyfenozide/spinetoram		0.094-0.15		4 hr	28 d	
Intrepid Edge 3	4.0-6.4 oz		20-32			Pre-mixed

SOYBEAN LOOPER, TOBACCO BUDWORM, BEET & FALL ARMYWORM

SO I DEAN LOOFER, I ODA	CCO DODWOK	M, DEEL & FA	ALL AKMI	WURIN	L	
Product	Product/acre	Lb ai/acre	Acre/gal	REI	PHI	Comments
indoxacarb		0.054-0.11		12	21 d	See CEW defoliation
Steward 1.25 EC	5.6-11.3 oz		11.3-22.8	hr		thresholds. It takes
spinosad				4 hr	28 d	6-8 large loopers per
Blackhawk 36 WG	1.1-2.2	0.025-0.05	-			row ft to cause
methoxyfenozide		0.0625-0.125		4 hr	14 d	major defoliation.
Intrepid 2 F*	4.0-8.0 oz		16-32			*Not for TBW.
chlorantraniliprole		0.047-0.067		4 hr	21 d	3-d interval/
Prevathon 0.43 SC	14.0-20.0 oz		6.25-9.1			application
methoxyfenozide/spinetoram		0.094-0.15		4 hr	28 d	
Intrepid Edge 3	4.0-6.4 oz		20-32			Pre-mixed

STINK BUGS

Product (pyrethroids)	Product/acre	Lb ai/acre	Acre/gal	REI	PHI	Comments
beta-cyfluthrin (R)		0.013-0.022		12 hr	45 d	After pods appear,
Baythroid XL 1 EC	1.6-2.8 oz		45.7-80			treat when stink
lambda-cyhalothrin (R)		0.026-0.03		24 hr	30 d	bugs reach 1 per
Karate Z 2.08 CS or			66.6-80			row ft using a
Warrior II 2.08 CS	1.6-1.92 oz					drop cloth or 1-2
Silencer 1 EC or						per 10 sweeps
Lambda-Cy 1 EC	3.2-3.84 oz		33.3-40			using a sweep net.
gamma-cyhalothrin (R)		0.0125-0.015		24 hr	30 d	Treat for stink
Declare 1.25 CS	1.28-1.54 oz		83-100			bugs exceeding
zeta-cypermethrin (R)		0.02-0.025		12 hr	21 d	threshold into R7.
Mustang Max 0.8 EC	3.2-4.0 oz		32-40			Redbanded stink
zeta-cypermethrin (R) +						bugs (RBSB) are
bifenthrin (R)		0.04-0.1		12 hr	21 d	more difficult to
Hero 1.24 EC	4.0-10.3 oz		12.4-32			control. Use mix
bifenthrin (R)		0.04-0.1		12 hr	18 d	of pyrethroid and
Discipline 2 EC or						acephate for
Brigade 2 EC or						redbanded stink
Fanfare 2 EC or						bug.
Bifenture 2 EC	2.6-6.4 oz		20-50			
alpha-cypermethrin (R)		0.025				Orthene might
Fastac 0.83 EC	3.8 oz		33.7	12 hr	21 d	increase chances
Product (non-pyrethroids)	Product/acre	Lb ai/acre	Acre/gal	REI	PHI	for later problems
acephate		0.5-1.0		24 hr	14 d	with loopers and
Orthene/Acephate 90	9.6-16.0 oz		-			velvetbean
Orthene/Acephate 97	8.0-16.0 oz		-			caterpillars.

LESSER CORNSTALK BORER

Product	Product/acre	Lb ai/acre	Acre/gal	REI	PHI	Comments
chlorpyrifos (R)		1.0-2.0		24 h	7 d	PREVENTION: Reduced
Lorsban 15 G	6.7-13.3 lb		-			tillage significantly reduces
chlorpyrifos (R)		0.47-1.0			28 d	LCB damage, as does early
Lorsban 4 E or				24 h		season irrigation. AT
Nufos 4 E or						PLANTING: Apply 8-15 oz
Chlorpyrifos 4 E	1.0 qt	1.0	4			15G/1000 row ft (38' rows)
Lorsban Advanced						in 6-8-inch band over row.
3.755	0.5-1.0 qt	0.47-0.94	4-8			Incorporate lightly with
						press wheel and drag chain
						or tines. RESCUE (erratic):
						When 10% of seedlings
						show damage, apply 4E in
						25 gal water in 6-inch band
						directly at the base of plant.

KUDZU BUGS

Product (pyrethroids)	Product/acre	Lb ai/acre	Acre/gal	REI	PHI	Comments
bifenthrin (R)		0.0625-0.1		12 hr	18 d	Apply insecticide
Discipline 2 EC	4.0-6.4 oz		20-32			when sweep-net
Brigade 2 EC	4.0-6.4 oz		20-32			sampling yields
Fanfare 2 EC	4.0-6.4 oz		20-32			one nymph per
lambda-cyhalothrin (R)		0.03		24 hr	30 d	sweep. If kudzu
Karate Z 2.08 CS	1.92 oz		66.6			bug immatures
Warrior II 2.08 CS	1.92 oz		66.6			are easily and
Silencer 1 EC	3.84 oz		33.3			repeatedly found
gamma-cyhalothrin (R)		0.015		24 hr	30 d	on petioles and
Declare 1.25 CS	1.54 oz		83			main stems
zeta-cypermethrin (R)		0.025		12 hr	21 d	during visual
Mustang Max 0.8 EC	4.0 oz		32			inspections of the
zeta-cypermethrin (R) +						canopy, treatment
bifenthrin (R)		0.062-0.1		12 hr	21 d	is likely
Hero 1.24 EC	6.4-10.3 oz		12.4-20			warranted. Do
alpha-cypermethrin (R)		0.025				not bias all
Fastac 0.83 EC	3.8 oz		33.7	12 hr	21 d	sampling to
Pre-mixed products containing						border rows
a pyrethroid listed here and						where initial
another active ingredient with						populations build.
activity on kudzu bugs (see						Border treatment
MULTIPLE PESTS – PRE-MIXED						for initial
PRODUCTS below)						infestations of
,						adults limited to
						field edges might
						delay need for
						whole-field
						treatment.

MULTIPLE PESTS - PRE-MIXED PRODUCTS

Product	Product/acre	Lb ai/acre	Acre/gal	REI	PHI	Comments
thiamethoxam/lambda-						Season limit
cyhalothrin (R)		0.04-0.072		24 hr	30 d	of 9 oz/acre
Endigo 2.06 ZC*	2.5-4.5 oz		28.4-51.2			Pre-mixed
imidacloprid/beta-cyfluthrin		0.0656		12 hr	14 d	
(R)	2.8 oz		45.7			Pre-mixed
Leverage 360						
imidacloprid/bifenthrin (R)		0.08-0.095		12 hr	18 or	
Brigadier 2 SC*	5.1-6.1 oz		21-25		45 d	Pre-mixed
chlorpyrifos/lambda-						
cyhalothrin (R)		0.226-0.78		24 hr	30 d	
Cobalt Advanced 2.63*	11.0-38.0 oz		3.4-11.6			Pre-mixed
chlorantraniliprole/lambda-		0.049-0.098	12.8-25.6	24 hr	30 d	Season limit
cyhalothrin (R)						of 20 oz/acre
Besiege 1.25 ZC*	5.0-10.0 oz					Pre-mixed
diflubenzuron/lambda-		0.07-0.0938		24 hr	30 d	
cyhalothrin (R)						
DoubleTake 3*	3.0-4.0 oz		32-42.7			Pre-mixed
methoxyfenozide/spinetoram		0.094-0.15		4 hr	28 d	
Intrepid Edge 3	4.0-6.4 oz		20-32			Pre-mixed

Pre-mixed	Pests and Activity of Product (does not imply good controljust activity)										
products	LCB	VBC	TCAH	BAW/FAW	CEW	TBW	SBL	GCW	SB	KB	Grasshoppers
Leverage	No	Yes	Yes	Yes	Yes	No	No	Yes	Yes	Yes	Yes
Endigo	No	Yes	Yes	Yes	Yes	No	No	Yes	Yes	Yes	Yes
Brigadier	No	Yes	Yes	Yes	Yes	No	No	Yes	Yes	Yes	Yes
Besiege	No	Yes	Yes	Yes	Yes	Yes	Yes	Yes	Yes	Yes	Yes
Cobalt Adv	Yes	Yes	Yes	Yes	Yes	No	No	Yes	Yes	Yes	Yes
DoubleTake	No	Yes	Yes	Yes	Yes	No	No	Yes	Yes	Yes	Yes
Intrepid Edge	No	Yes	No	Yes	Yes	Yes	Yes	Yes	No	No	No

For control of multiple pests exceeding thresholds, including but not limited to various combinations of the following: cutworm, cabbage looper, green cloverworm (GCW), corn earworm (CEW), saltmarsh caterpillar, aphids, threecornered alfalfa hopper (TCAH), velvetbean caterpillar (VBC), bean leaf beetles, grasshoppers, plant bugs, kudzu bug (KB), and stink bugs (SB). Use higher rates for stink bugs, corn earworm, and grasshoppers. Use highest labeled rates for kudzu bug*.

ai = active ingredient; (R) = Restricted use; REI = re-entry interval; PHI = pre-harvest interval

SOYBEAN DISEASE CONTROL

John D. Mueller, Extension Soybean Pathologist

Soybeans can be affected by diseases throughout the growing season. In general seedling diseases are only a problem in fields planted very early in the growing season when soil temperatures are low. They are especially prevalent if low soil temperatures are combined with very wet soils. Usually by mid-May seedling diseases are no longer a problem.

Seed treatment fungicides normally do a good job of controlling seedling diseases. During mid-season many leaf diseases are common on soybean. Downy Mildew, Brown Spot (Septoria Blight), Cercospora Leaf Blight and Frogeye Leaf Spot are very common and stem diseases such as Pod & Stem Blight and Anthracnose are common from midseason to harvest in wet years. Soybean Rust is active in South Carolina primarily after mid-August in most years. Target Spot has become a problem in recent years on soybeans in the Southeastern United States. It will not occur during a drought but can occur in irrigated fields or fields receiving high rainfall, especially after flowering. Target Spot overwinters on ground debris from last year's crop. If Target spot was present in a field last year then that field has a higher probability of Target Spot occurring this year and should be sprayed if Target spot appears, especially if an extended period of rain is predicted.

Soybean varieties vary greatly in their susceptibility to diseases such as Frogeye Leaf Spot. Choosing a resistant variety is much more cost effective than fungicide applications. Fungicides are available that can help with many of these diseases. It is important to accurately identify the diseases you are trying to control, as not all diseases can be controlled by all fungicides. Check the label of individual fungicides or your South Carolina Soybean Production Guide for information on accurate identification of diseases based on field symptoms.

In general South Carolina soybeans should not be sprayed for disease control until after they flower. This is true whether Soybean Rust or other diseases are the target. Wet weather increases the severity of most fungal diseases and the subsequent need for a fungicide. Spraying a fungicide in dry weather is often unnecessary. Foliar diseases tend to respond well to fungicide applications. Stem diseases such as Charcoal Rot are more difficult to control and lower stem diseases such as Red Crown Rot (CBR) and Southern Blight (White Mold) are almost impossible to control with fungicides. For information on the relative efficacy of fungicides against soybean foliar diseases (especially Cercospora leaf blight, Frogeye leaf spot and rust) check the North Central Regional Committee on Soybean Diseases (NCERA-137) report.

FUNGICIDES AVAILABLE FOR CONTROLLING SEEDLING DISEASES ON SOYBEAN

Product	Active Ingredient	Fungi Controlled	Rate
Allegiance FL	Metalaxyl 28.35%	Pythium spp.	0.75 – 1.5 fl. oz. per cwt
Apron XL	Mefenoxam 33.3%	Pythium spp. Phytophthora spp.	0.16 – 0.64 fl. oz. per cwt.
ApronMaxx RFC	Mefenoxam 3.46% Fludioxonil 2.31%	Fusarium spp., Rhizoctonia solani, Pythium spp. Phytophthora spp.	1.5 fl. oz. per cwt.
ApronMaxx RTA	Mefenoxam 1.01% Fludioxonil 0.73%	Fusarium spp. Rhizoctonia solani Pythium spp. Phytophthora spp.	5.0 fl. oz. per cwt.
ApronMaxx RTA + Moly	Mefenoxam 1.02% Fludioxonil 0.68% Molybdenum 4.67%	Fusarium spp. Pythium spp. Phytophthora spp. Rhizoctonia solani	5.0 fl. oz. per cwt.
Bean Guard/Allegiance	Carboxin 12.5% Metalaxyl 3.75% Captan 24.45% molybdenum 11.9%	Pythium spp. Rhizoctonia solani Fusarium spp.	2.0 oz. per 60 lbs.
CruiserMaxx	Mefenoxam 1.7% Fludioxonil 1.12% +Thiamethoxam 22.6%	Fusarium spp., Pythium spp., Phytophthora spp. Rhizoctonia solani	2.95 fl. oz. per cwt.
CruiserMaxx Advanced	Mefenoxam 3.21% Fludioxonil 1.07% Thiamethoxam 21.5%	Fusarium spp., Pythium spp., Phytophthora spp. Rhizoctonia solani	3.1 fl. oz. per cwt.
CruiserMaxx Vibrance	Thiamethoxam 20.8% Mefenoxam 3.13% Fludioxonil 1.04% Sedaxane 1.04%	Fusarium spp., Pythium spp., Phytophthora spp. Rhizoctonia solani	3.22 fl. oz. per cwt.
Dynasty	Azoxystrobin 9.6%	Pythium spp. Rhizoctonia solani Sclerotium rolfsii	0.153 – 0.459 fl. oz. per cwt.
EverGol Energy SB	Prothioconazole 7.18% Penflufen 3.59% Metalaxyl 5.74%	Fusarium spp. Pythium spp. Rhizoctonia solani	1.0 fl. oz per cwt
Evito 480 SC	Fluoxastrobin 40.3%	Rhizoctonia solani Sclerotium rolfsii	0.16 – 0.24 fl. oz. per 1000 ft. row

FUNGICIDES AVAILABLE FOR CONTROLLING SEEDLING DISEASES ON SOYBEAN (Cont.)

Product	Active Ingredient	Fungi Controlled	Rate
Headline SC Fungicide	Pyraclostrobin 23.3%	Rhizoctonia solani	0.1 - 0.8 fl. oz. per 1000
			ft. of row
IleVO	Fluopyram	Fusarium virguliforme	1.18 to 1.97 fl. oz. per
			140,000 seed
Maxim 4FS	Fludioxonil 40.3%	Fusarium spp. Rhizoctonia	0.08 - 0.16 fl. oz. per cwt.
		solani	
Stamina Fungicide Seed	Pyraclostrobin	Rhizoctonia solani	0.4 fl. oz. per cwt.
Treatment		Fusarium spp.	
Seed Shield Beans	Thiamethoxam 22.6%	Pythium spp.	3.0 fl. oz. per cwt.
	Mefenoxam 1.7%	Phytopthora spp.	
	Fludioxonil 1.12%	Rhizoctonia solani	
	Azoxystrobin 0.9%	Seedborne <i>Phomopis</i>	
		Systemic Downy Mildew	
Trilex 2000	Trifloxystrobin 7.12%	Fusarium spp.	1.00 fl. oz. per cwt.
	Metalaxyl 5.69%	Pythium spp.	
		Rhizoctonia solani	
Vibrance	Sedaxane 43.7%	Rhizoctonia solani	0.075 – 0.16 fl. oz. per
			cwt
Vitavax-34 Seed	Carboxin 34%	Rhizoctonia solani	3 - 4 fl. oz. per cwt.
Treatment Fungicide			
Warden RTA	Mefenoxam 2.21 %	Pythium spp., Fusarium spp.	5.0 fl. oz. per cwt
	Fludioxonil 0.72%	Phytophthora spp.	
		Rhizoctonia solani	

Do not use treated seed for food, feed or oil purposes. Do not graze or feed livestock on forage or hay grown from treated soybean seed. All treated seed must be colored with an EPA-approved dye which imparts an unnatural color to the seed to help prevent the inadvertent use of treated seed as food for man or feed for animals.

FOLIAR FUNGICIDES FOR USE ON SOYBEAN IN SOUTH CAROLINA¹

		Rate	No. of appl. /year & max. (fl. oz. /acre)	
Product	Active Ingredient	(fl. oz. /acre)	/year	Disease Controlled
Affiance 1.5 SC	Azoxystrobin 9.35% Tetraconazole 7.48%	10 - 14	3 (28.7)	Rust + other diseases
Aftershock	Fluoxastrobin 40.3%	2.7 to 5.7 fl. oz.	2(11.4)	Rust + other diseases
Alto 100SL	Cyproconazole 8.9%	2.75 – 5.5	2 (11)	Rust + other diseases
Aproach	Picoxystrobin 22.5%	6 – 12	3 (36)	Rust + other diseases
Aproach Prima	Picoxystrobin 17.94% Cyproconazole 7.17%	5.0 – 6.8	2 (13.6)	Rust + other diseases
Cercobin Fungicide	Thiophanate-methyl 41.3%	10.9-21.8	2(43.6)	For other diseases Will not control rust
Thiophanate Methyl 85 WDG	Thiophanate-methyl 85%	0.4-0.8 lbs/acre	2(1.6 lbs)	For other diseases Will not control rust
TOPSIN 4.5 FL	Thiophanate-methyl 45.0%	10-20	2 (40)	Other diseases – WILL NOT CONTROL RUST
Topsin M WSB	Thiophanate-methyl 70.0%	0.5 – 1.0 lbs/acre	2 (2 lbs)	Other diseases – WILL NOT CONTROL RUST
Acropolis 2.38 F	Thiophanate-methyl 21.27% Tetraconazole 4.20%	20 - 23	2(see label)	Rust + other diseases
Froghorn 4.3 SC	Thiophanate-methyl 37.5% tebuconazole 7.5%	20	See label	Rust + other diseases
Custodia	Azoxystrobin 11.0% Tebuconazole 18.35%	8.6	3(25.9)	Rust + other diseases
Domark 230 ME	Tetraconazole 20.5%	4 – 5	2 (10)	Rust + other diseases
Andiamo 230 ME	Tetraconazole 20.5%	4.0 - 5.0	2(10)	Rust + other diseases
Endura Fungicide	Boscalid 70.0%	3.5 - 5.5	2 (22)	Alternaria leaf spot + other diseases. Not for rust
Equation SC	Azoxystrobin 22.8%	6.0 - 15.5	2(92.3)	Rust + other diseases
Evito 480 SC	Fluoxastrobin 403%	2.0 - 5.7	2 (11.4)	Rust + other diseases
Evito-T Fungicide	Fluoxastrobin 18.0% Tebuconazole 25.0%	4 - 6	2 (11.4)	Rust + other diseases
Fortix Fungicide	Fluoxastrobin 14.84% Flutriafol 19.30%	4.0 - 6.0	2 (12)	Rust + other diseases
Preemptor SC Fungicide	Fluoxastrobin 14.84% Flutriafol 19.30%	4.0 - 6.0	2 (12)	Rust + other diseases

FOLIAR FUNGICIDES FOR USE ON SOYBEAN IN SOUTH CAROLINA¹(Cont.)

	Antaland	Rate (fl. oz.	No. of appl. /year & max. (fl. oz. /acre)	Diagram Controlled
Product	Active Ingredient	/acre)	/year	Disease Controlled
Orius 3.6 F	Tebuconazole 38.7%	3.0 - 4.0	3 (12)	Rust + powdery mildew
Tebuzol 3.6 F	Tebuconazole 38.7%	3.0 - 4.0	3 (12)	Rust + powdery mildew
Headline SC Fungicide	Pyraclostrobin 23.3%	6.0 – 12.0	2 (24)	Rust + other diseases
Priaxor D	Fluxapyroxad 14.33% Pyraclostrobin 28.58% + Tetraconazole 20.5%	4.0 Component A + 4.0 Component B	2 (8-A + 8-B)	Rust + other diseases
Priaxor XEMIUM BRAND FUNGICIDE	Fluxapyroxad 14.33% Pyraclostrobin 28.58%	4.0 - 8.0	2 (16)	Rust + other diseases
Proline 480 SC	Prothioconazole 41.0%	2.5 - 3.0	3 (9)	Rust + Powdery mildew
Miravis Top	Pydiflumetofen 6.9% Difenoconazole 11.5%	13.7	2(27.5)	Cercospora leaf spot, frogeye, pod & stem blight, target spot
Quadris Flowable	Azoxystrobin 22.9%	6 - 15.5	2 (92)	Rust + other diseases
Quadris Top SB	Azoxystrobin 18.2% Difenoconazole 11.4%	8 – 14	2 (26.5)	Rust + other diseases
Quadris Top SBX	Azoxystrobin 19.8% Difenoconazole 19.8%	7.0 – 7.5	2 (14.8)	Rust + other diseases
Helmstar Plus SC	Azoxystrobin 11.0% Tebuconazole 22.0%	7.2	3(21.8)	Rust + other diseases
Brixen Fungicide	Azoxystrobin 13.76% Tetraconazole 6.67%	13 - 16	2(32)	Rust + other diseases
Quilt Fungicide	Azoxystrobin 7.0% Propiconazole 11.7%	14 - 20.5	2 (42)	Rust + other diseases
Cover XL	Azoxystrobin 13.5% Propiconazole 11.7%	10.5 - 21.0	2(42)	Rust + other diseases
Quilt Xcel	Azoxystrobin 13.5% Propiconazole 11.7%	10.5 - 21.0	2(42)	Rust + other diseases
Stratego	Propiconazole 11.4% Trifloxystrobin 11.4%	10.0	3(30)	Rust + some other diseases
Stratego YLD	Prothioconazole 10.8 Trifloxystrobin 32.3%	4.0 -4.65	3(13.95)	Rust + other diseases
Tilt	Propiconizole 41.8%	4.0-6.0	2(12)	Rust + other diseases
Topguard FUNGICIDE	Flutriafol 11.8%	7.0 – 14.0	2 (14)	Rust + other diseases

FOLIAR FUNGICIDES FOR USE ON SOYBEAN IN SOUTH CAROLINA¹(Cont.)

Product	Active Ingredient	Rate (fl. oz. /acre)	No. of appl. /year & max. (fl. oz. /acre) /year	Disease Controlled
Trivapro Fungicide	Bensovindiflupyr 10.27% Azoxystrobin 13.5% Propiconazole 11.7%	20.7	41.4	Rust + other diseases
Vertisan	Penthiopyrad 20.6%	10 - 30	2 (61)	Rust + other diseases
Zolera FX Fungicide	Fluoxastrobin 17.76% Tetraconazole 17.76%	4.4 - 6.8	1 (6.8)	Rust + other diseases

¹For a list of specific diseases controlled by each fungicide please see a product label.

PRODUCTS CONTAINING CHLOROTHALONIL FOR THE CONTROL OF RUST AND OTHER FOLIAR DISEASES OF SOYBEAN¹ (Cont.)

Product	Active Ingredient	Rate per acre	Maximum total/year
Bravo Weather Stik	Chlorothalonil	1.5-2.25 pts. (2 appl.)	6.0 pts.
Bravo Ultrex	54.0% Chlorothalonil	1.0-2.0 (3 appl.) 0.9 -1.4 lbs. (3 appl.)	5.4 lbs.
Diavo oitiex	82.5%	1.4 - 2.2 lbs. (2 appl.)	3.4 ms.
Echo 720	Chlorothalonil 54%	16 - 32 fl. oz. (3 appl.) 24 - 40 fl. oz. (2 appl.)	96.0 fl. oz.
Echo 90DF	Chlorothalonil 90%	0.875 - 1.62 lbs. (3 appl.) 1.25 - 2.0 lbs. (2 appl.)	4.4 lbs.
Equus 720 SST	Chlorothalonil 54.0%	1.0 - 2.0 pts. (3 appl.) 1.5 - 2.25 pts. (2 appl.)	6.0 pts.
Equus DF	Chlorothalonil 82.5%	0.9 - 1.4 lbs. (3 appl.) 1.4 - 2.1 lbs. (2 appl.)	5.4 lbs.
Arius ADV	Chlorothalonil 44.0% Azoxystrobin 11.6%	20 – 25 fl. oz. (2 appl.)	See label
Mazingus ADV	Chlorothalonil 27.69% tetraconazole	2 pts. (2 appl.)	See label
	2.09%		

¹For a list of specific diseases controlled by each fungicide please see a product label.

SOYBEAN NEMATODE CONTROL

John D. Mueller, Extension Soybean Pathologist

Nematode-induced yield losses in South Carolina soybeans are caused primarily by Southern root-knot, soybean cyst, Columbia lance, and reniform nematodes. Soybean is an excellent host for these nematode species and often sustains significant yield losses. Sting, lesion, and peanut root-knot nematodes also cause yield losses in some fields. Use of nematicides for controlling nematodes on soybeans is often cost prohibitive. Use of a nematicide should be coupled where possible with the use of resistant varieties and in-row subsoiling or deep tillage. In many instances nematode control may require rotation to a non-host crop. Please see your South Carolina Soybean Production Guide for more indepth information on nematode management.

Acceleron Nemastrike ST which contains the active ingredient tioxazefen, has been removed from the soybean seed treatment market.

NEMATICIDES AVAILABLE FOR CONTROLLING SOYBEAN NEMATODES. SEE LABELS FOR SPECIES CONTROLLED BY EACH PRODUCT.

	Active	Rate per acre	
Nematicide	ingredient	for 38 inch rows	Comments
Telone II	1,3-dichloropropene	3.0 – 6.0 gallons	Release fumigant at least 12 inches from the soil surface. Must be applied 10 – 14 days prior to planting.
AgLogic 15G & AgLogic 15GG	Aldicarb	7.0 lbs.	Apply a 4– to 6-inch T-band over open seed furrow and immediately cover with soil.
Avicta Complete Beans 500	Abamectin Thiamethoxam Mefenoxam Fludioxonil	6.2 fl. oz. per cwt. of seed	Application by commercial seed treaters only.
AVICTA 500 FS	Abamectin	See Label	Applied only as a commercial seed treatment. Controls only nematodes.
Bio ST Nematicide 100	Heat killed Burkholderia spp. strain A396 + spent fermentation media	8.0 oz. per 100 lbs. of seed	Can be applied as commercial seed treatment or as a seed dressing at plant.
Clariva pn	Pasteuria nishizawae – Pn1	1.0 to 3.0 fl. oz. per cwt. of seed	Effective only against Soybean cyst nematode.
Clariva Elite Beans	P. nishizawae – PN1 Thiamethoxam, Sedaxane Mefenoxam, Fludioxonil	5.6 fl. oz. per cwt. of seed	Includes the nematicide Clariva pn, the only nematode this will control is Soybean cyst nematode.
ILeVO	Fluopyram	18 to 58 ml/140,000 seed	Apply using commercial slurry or mist-type seed treatment equipment.
PONCHO/VOTiVO	Clothianidin Bacillus firmus 11582	See Label	Applied only as a commercial seed treatment. Contains materials to control nematodes and thrips.

WEED CONTROL IN SUNFLOWER

Mike Marshall, Extension Weed Specialist

Preplant/Burndown Herbicides for Weed Management in Sunflowers

	Rate/Acre	Broadcast	Mode of Action	Preharvest Interval	Restricted Entry Interval
Herbicide	Formulation	Active Ingredient			
Aim 2EC (carfentrazone)	1.0-2.0 oz	0.016-0.032 lb	14	3 days	12 hours

Aim 2EW

Comments: Apply anytime before planting when weeds are small. Use a higher rate for larger weeds. Add a COC (1-2 gal per 100 gals spray solution, NIS (1 qt per 100 gals spray solution), or MSO (1-2 gal per 100 gals of spray solution). Tank mix partners include GLYPHOSATE, LIBERTY, GRAMOXONE.

Paraquat 2S	2.5-4.0 pt	0.63-1.0 lb	22	None	12 hours
Paraauat 3S	1.7-2.7 pt				

Comments: PARAQUAT is a RESTRICTED USE PESTICIDE. Apply PARAQUAT prior to planting to effectively desiccate weeds for more efficient planting and reduce competition with sunflower seedlings. Add non-ionic surfactant at 2 qt/100 gallons of spray solution. Do not make more than 3 applications per year (preplant/preemergence).

Glyphosate acid equivalent (ae)			9	None	4 hours
3 lb ae/gal	32-47 oz	0.75-1.13 lb ae			
4 lb ae/gal	24-46 oz				
4.17 lb ae/gal	23-45 oz				
4.5 lh 20/g2l	22-32.07				

Comments: Apply 1-2 weeks prior to planting date to control existing grass and broadleaf weeds and to reduce competition with sunflower seedlings.

Liberty 280 2.34SL	29-36 oz			70 days	12 hours
(glufosinate)		0.53-0.66 lb	10		

Interline 2.34SL

Comments: Spray coverage is essential for optimum performance. Ground application requires a minimum of 15 gallons of water/acre. Dense weed canopies require 20 to 40 gallons per acre. See label for further application instructions and tank-mix partners.

Spartan Charge 3.5F	3.75-7.75 fl oz			None	12 hours
(carfentrazone		0.016-0.028 lb	14		
+		+			
sulfentrazone)		0.16-0.25 lb	14		

Comments: Apply SPARTAN CHARGE prior to 1-2 weeks prior to planting or up to 3 days after planting sunflowers. For an increased weed spectrum, tank mix with GLYPHOSATE, LIBERTY, or PARAQUAT. Add SPARTAN CHARGE to the spray tank first.

Weed and Cover Crop Response to Burndown/Preplant Herbicides in Sunflower¹

			_	
	Aim ²	Glyphosate ²	Paraquat ²	Liberty ²
barley, little	F	Е	G	G
bluegrass, annual	G	F	G	P
buttercups	G	Е	Е	Е
chickweed, common	G	F	Е	Е
clovers	P	PF	G	F
cudweed	G	Е	FG	G
dandelion	P	P	N	FG
dock, curly	P	PF	F	G
eveningprimrose, cutleaf	GE	PF	F	G
geranium, Carolina	GE	FG	GE	GE
henbit/deadnettle	G	F	G	G
horseweed (marestail)	G	Е	F	GE
mustard, wild	G	FG	FG	GE
pansy, field	G	F	G	G
pepperweed, Virginia	G	G	G	G
radish, wild	G	FG	G	GE
ryegrass, Italian	F	G	FG	P
sorrel, red	F	Е	Е	PF
spurry, corn	G	GE	FG	
swinecress	G	FG	PF	GE
vetch	GE	F	G	GE
wheat/rye cover crop	P	Е	FG	F

^{**}IKey to Response Ratings*: E = excellent control, 90% or better; G = good control, 80 to 90%; F = fair control 70 to 80%; P = poor control, less than 70%; --- = Insufficient Data.

Preplant Incorporated (PPI) Herbicides for Weed Management in Sunflowers

Herbicide	Rate/Ac	re Broadcast	Mode of Action	Preharvest	Restricted
nervicide		Active Ingredient		Interval	Entry Interval
Dual Magnum 7.62SC (s-metolachlor)	1.0-1.33 pt	0.96-1.27 lb	15	None	24 hours

Comments Control of annual grasses and small seeded broadleaf weeds. Incorporate into the top 2 inches of soil. Can also be applied preemergence surface application (after planting, prior to crop emergence). Provides early season yellow and purple nutsedge suppression.

Prowl H2O 3.8EC (pendimethalin)	1.5 pt	0.71 lb	3	21 days	24 hours
Prowl 3.3EC	1.7 pt				

Comments: Control of annual grasses and small seeded broadleaf weeds. Incorporate into the top 2 inches of soil within 7 days of application. Can also be applied preemergence (after planting, prior to crop emergence).

Sonalan HFP 3EC	1.5-2.0 pt			None	24 hours
(ethalfluralin)		0.6-0.75 lb	3		

Comments: Controls annual grasses and small seeded broadleaf weeds. Incorporate into the top 2 inches of soil within 48 hours of application.

²Herbicide rates for burndown are: Aim at 1.0 oz/A; Glyphosate at 0.75 lb ae/A (22 oz/A of 4.5 lb ae/gal or 32 oz/A of 3.0 lb ae/gal); Paraquat at 3.0 pt/A; and Liberty at 29 oz/A.

Preplant Incorporated (PPI) Herbicides for Weed Management in Sunflowers (cont)

Herbicide	Rate/Ac	re Broadcast	Mode of Action	Preharvest	Restricted
пегысіце	Formulation	Active Ingredient	Mode of Action	Interval	Entry Interval
Spartan 4F	3.0-6.0 fl oz			None	12 hours
(sulfentrazone)		0.094-0.188 lb	14		

Comments: Apply SPARTAN and shallowly incorporate up to 2 inches (Do not incorporate more than 2 inches). SPARTAN can cause sunflower injury at high rates on light soil. SPARTAN can also be applied preemergence (at planting or up to 3 days after planting, but prior to crop emergence). Apply SPARTAN a minimum of 7-14 days before planting on coarse textured soils. Do not apply to soils classified as SANDS with less than 1.0% organic matter. Do not apply more than 8.0 fl oz/A of SPARTAN per growing season.

Treflan 4EC 1.0-1.5 pt 60 days 12 hours (trifluralin) 0.5-0.75 lb 3

Comments: Controls annual grasses and small seeded broadleaf weeds. Incorporate into the top 2 inches of soil within 48 hours of application.

Preemergence (PRE) Herbicides for Weed Management in Sunflowers

Herbicide	Rate/Ac	re Broadcast	Mode of Action	Preharvest	Restricted
nerbicide	Formulation	Active Ingredient	Mode of Action	Interval	Entry Interval
Dual Magnum 7.62SC	1.0-1.33 pt			None	24 hours
(s-metolachlor)		0.96-1.27 lb	15		

Comments Apply DUAL MAGNUM after planting but before crop emergence. Controls annual grasses and small seeded broadleaf weeds. Provides early season control of yellow nutsedge with some suppression of purple nutsedge.

 Prowl H20 3.8EC
 1.5 pt
 21 days
 24 hours

 (pendimethalin)
 0.71 lb
 3

Prowl 3.3 EC 1.7 pt

Comments: Apply PROWL after planting but before crop emergence. Controls annual grasses and small seeded broadleaf weeds.

 Spartan 4F
 3.0-6.0 fl oz
 None
 12 hours

 (sulfentrazone)
 0.094-0.188 lb
 14

Comments: Apply SPARTAN at planting or up to 3 days after planting, but prior to crop emergence. SPARTAN can cause sunflower injury at high rates on light soil. Do not apply to soils classified as SANDS with less than 1.0% organic matter. Do not apply more than 8.0 fl oz/A of SPARTAN per growing season.

 Spartan Charge 3.5F
 3.75-7.75 fl oz
 None
 12 hours

 (carfentrazone
 0.016-0.028 lb
 14

 +
 +
 +

 sulfentrazone)
 0.16-0.25 lb
 14

Comments: Apply SPARTAN CHARGE as a broadcast surface application at planting or up to 3 days after planting sunflowers. Properly closed seed furrows are required when applying at planting time or before seed germination. Tank mix with a grass herbicide for broader spectrum control. Do not apply SPARTAN CHARGE after crop emergence or if the seedling is close to the soil surface as crop response may occur. Do not apply more than 10.2 fl oz SPARTAN CHARGE in a 12-month period. Do not use on soils classified as sands, which have less than 1% organic matter.

Zidua SC 4.17SC 1.75-5.0 fl oz 60 days 12 hours (pyroxysulfone) 0.057-0.163 lb 15

Comments: Apply ZIDUA SC as a broadcast spray to the soil surface after planting and before crop emergence. Ensure seedbed is free of clods, trash, and cracks such that row closure is uniform behind the press wheel and the seed is properly covered. Do not apply more than 2.5 fl oz/A of ZIDUA SC on coarse textured soils per cropping season.

Postemergence (POST) Herbicides for Weed Management in Sunflowers

Herbicide	Rate/Ac	re Broadcast	Mode of Action	Preharvest	Restricted	
nerbicide	Formulation		Mode of Action	Interval	Entry Interval	
Assure II 0.88E	5-12 fl oz			60 days	12 hours	
(quizalofop)		0.034-0.069 lb	1			

Comments: Apply ASSURE II 7-8 oz/A over-the-top sunflowers to control annual grasses up to 6" tall. For control of rhizome johnsongrass, apply 5 oz of Assure II when johnsongrass is 10-24" tall and then retreat with 5 oz when regrowth reaches 6-10" tall. For bermudagrass control, apply 10-12 oz/A at 3" tall (up to 6" runners). Wait a minimum of 7 days between applications to allow for adequate regrowth. Add crop oil concentrate at 1 gal/100 gallons or nonionic surfactant at 1 qt/100 gallons of spray mixture. Do not exceed 18 oz/A in a growing season. Do not apply ASSURE II after pod set. **Rainfast interval = 1 hour.**

Beyond 1AS 4.0 fl oz None 4 hours (imazamox) 0.031 lb 2

Comments: USE ONLY ON CLEARFIELD SUNFLOWER VARIETIES. For best results, use a foundation soil applied herbicide at or before planting. Apply BEYOND to sunflowers from the 2- to 8-leaf growth stage before broadleaf weeds exceed 3 inches in height. Add non-ionic surfactant at 2 qt per 100 gal of spray solution plus liquid nitrogen at 1-2 qt/A or ammonium sulfate at 1.5-3 lb/A. **Rainfast interval = 1 hour.**

Poast 1.5E 1.0-1.5 pt 75 days 12 hours (sethoxydim) 0.19-0.28 lb 1

Comments: Apply anytime during crop growth before annual grasses exceed 4-6" tall. For rhizome johnsongrass, apply 1.5 pt/A up to 25" tall. A second 1.0 pt/A treatment may be applied to control regrowth up to 12" tall. For bermudagrass, treat 6" runners with 1.5 pt/A, and then apply a second application of 1.0 pt/A to 4" re-growth. Add 1 pt/A of DASH HC or SUNDANCE HC adjuvant or crop oil concentrate at 2 pt/A. Include liquid nitrogen at 4-8 pt/A or ammonium sulfate at 2.5 lb/A for enhanced crabgrass activity. Consult label for tank mix partners. Do not apply more than 2.5 pt/A per season. Do not use POAST on inbred sunflower lines grown for seed. **Rainfast interval = 1 hour.**

 Select 2EC
 6.0-16.0 fl oz
 70 days
 24 hours

 (clethodim)
 0.09-0.25 lb
 1

SelectMAX 0.97EC 12.0-32.0 fl oz

Comments: Apply anytime during crop growth before annual grasses exceed 4-6" tall. For rhizome johnsongrass, apply 8 oz/A (12-14 oz/A SELECT MAX) up to 24" tall. A second 6 oz/A (6-18 oz/A SELECT MAX) treatment may be applied to control regrowth. For bermudagrass, treat 6" runners with 8 oz/A (16 oz/A SELECT MAX), and then apply a second application of 8 oz/A (16 oz/A SELECT MAX) to 6" re-growth. Add a nonionic surfactant at 0.25% v/v or crop oil concentrate at 1 qt/A plus ammonium sulfate at 2.5 lb/A for enhanced johnsongrass and volunteer corn activity. Consult label for tank mix partners. **Rainfast interval = 1 hour.**

Zidua SC 4.17SC 1.75-3.25 fl oz 60 days 12 hours (pyroxysulfone) 0.057-0.106 lb 15

Comments: Apply ZIDUA SC as a broadcast spray to sunflower from the first true leaf (leaf at least 1.5 inches long, V1 growth stage) through the 8-leaf growth stage (V8). Do not apply ZIDUA SC to sunflower at the cracking or cotyledon growth stage. Weeds emerged at the time of application must be controlled with cultivation, or a tank mix or sequential program with another labeled herbicide. Postemergence applications of ZIDUA SC may cause temporary leaf burn and stunting, but a reduction in sunflower yield is unexpected. Do not apply more than 2.5 fl oz/A of ZIDUA SC on coarse textured soils per cropping season. ZIDUA SC may be tank mixed with BEYOND (Clearfield Plus sunflower varieties only), POAST, and PROWL H2O.

Hooded Sprayer Herbicides for Weed Management in Sunflowers

Herbicide	Rate/Ac	re Broadcast	Mode of Action	Preharvest	Restricted
nerbicide	Formulation	Active Ingredient	Mode of Action	Interval	Entry Interval
Aim 2EC	1.0-2.0 fl oz				12 hours
(carfentrazone)		0.016-0.032 lb	14		

Aim 1.9EW

Comments: Apply AIM using a hooded or shielded sprayer toward the base of the plant to avoid contact with the sunflower foliage or green tissue. Controls velvetleaf, annual morningglory, and pigweeds. Add 1 qt of nonionic surfactant per 100 gallons of spray solution. Do not apply more than 4.1 fl oz/A of AIM in-season as a row-middle application. Do not apply more than 6.1 fl oz/A of AIM from all applications per growing season. Do not apply to foliage that is wet from dew, rain, or irrigation. **Rainfast interval = 6 to 8 hours.**

Glyphosate	9	7 days	4 hours
acid equivalent (ae)			

4.5 lb ae/gal 22 fl oz 0.75 lb ae

Comments: Apply GLYHOSATE to row middles using hooded or shielded sprayer that prevents spray contact with sunflower foliage or green tissue. Do not apply more than a combined 22 fl oz/A of GLYPHOSATE from preplant through hooded sprayer applications. Do not graze or feed treated sunflower forage following application of GLYPHOSATE. **Rainfast interval = heavy rainfall soon after application may wash product off of the foliage and a repeat application may be needed to ensure adequate weed control (suggest 1 hour).**

Harvest Aids for Sunflowers

Herbicide	Rate/Ac	re Broadcast	Mode of Action	Preharvest	Restricted Entry Interval	
nerbicide	Formulation	Active Ingredient	Mode of Action	Interval		
Glyphosate acid equivalent (ae)			9	7 days	4 hours	

4.5 lb ae/gal 22 fl oz 0.75 lb ae

Comments: Apply GLYHOSATE when sunflowers are physiologically mature indicated by the backsides of the flowers are yellow and bracts are turning brown, and seed moisture is less than 35%. Do not exceed 22 fl oz/A of GLYPHOSATE for a preharvest application. Do not graze or feed treated sunflower forage following application of GLYPHOSATE. Rainfast interval = heavy rainfall soon after application may wash product off of the foliage and a repeat application may be needed to ensure adequate weed control (suggest 1 hour).

Paraquat 2S	1.2-2.0 pt			7 days	24 hours
-		0.3-0.5 lb	22		
Paraquat 3S	0.8-1.3 pt				

Comments: PARAQUAT is a RESTRICTED USE PESTICIDE. Apply PARAQUAT a minimum of 10 gallons of spray per acre (5 gallons by air) when sunflowers are physiologically mature (when seed is 35% moisture or less). Add non-ionic surfactant at 2 qt/100 gallons of spray solution. Do not make more than 2 applications per year (harvest aid). Do not graze treated areas or feed treated forage to livestock.

Valor SX	1.5-2.0 oz			5 days	12 hours
(flumioxazin)		0.032-0.064 lb	14		

Valor EZ 4SC 1.5-2.0 fl oz

Comments: Apply VALOR SX when sunflowers are physiologically mature (when seed is 35% moisture or less). To ensure thorough coverage, use a minimum of 15 gallons per acre. Add methylated seed oil which contains at least 15% emulsifiers and 80% oil at 1 qt/A. A spray grade nitrogen source (ammonium sulfate at 2-2.5lb/A or a 28-32% nitrogen solution at 1-2 qt/A) may be added to the spray mixture along with methylated seed oil to enhance dessication. Tank mixing GLYPHOSATE or PARAQUAT will increase the control of emerged weeds and aid in harvest of sunflowers.

Weed Response to Herbicides for Sunflower Weed Management¹

	PPI ²	PP	I ² or Pl	RE ³	PF	E ³		POS	STEME	RGEN	CE		HOOD
	Sonalan/Treflan	Dual Magnum	Prowl	Spartan	Spartan Charge	Zidua SC	Assure II	Beyond ⁴	Poast	Select/MAX	Zidua SC	Aim	Glyphosate
anoda, spurred	P	P	P	G	G		P	F	P	P		F	GE
barnyardgrass	Е	GE	Е	F	F	Е	GE	F	GE	GE	E	G	Е
beggarweed, Florida	P	P	P	Е	Е	P	P		P	P	P	F	G
Bermudagrass	P	P	P	P	P	P	GE	P	FG	G	P	P	G
citronmelon	P	P	P			P	P	P	P	P	P	P	G
cocklebur, common	P	P	P	GE	GE	P	P	Е	P	P	P	GE	Е
cowpea	P	P	P	P	P	P	Р	P	P	Р	P	P	G
crabgrass	E	Е	Е	FG	FG	Е	Е	FG	GE	GE	E	P	Е
crotalaria, showy		P	P			P	P	P	P	P	P	F	G
croton, tropic	Р	P	P	G	G		Р	P	Р	Р		G	GE
crowfootgrass	Е	Е	Е	F	F	Е	Е	FG	FG	G	E	P	Е
dayflower, Benghal	P	G	P			GE	P		P	P	GE		G
eclipta				GE	GE		Р		Р	Р		FG	Е
goosegrass	Е	Е	Е	FG	FG	GE	Е	FG	GE	GE	GE	P	Е
jimsonweed	P	P	P	Е	Е	GE	P	Е	P	P	GE	GE	Е
johnsongrass, rhizome	Р	P	P	P	P	GE	G	P	G	GE	GE	P	Е
johnsongrass, seedling	Е	F	Е	F	F	P	Е	FG	GE	GE	P	P	Е
lambsquarters, common	GE	F	GE	Е	Е	G	P	G	P	P	G	P	Е
morningglory spp.	P	P	Р	Е	Е	P	Р	FG	P	P	Р	G	FG
nutsedge, purple	P	P	P	Е	Е	P	P	FG	P	P	P	P	G
nutsedge, yellow	P	FG	P	Е	Е	FG	P	FG	P	P	FG	P	FG
panicum, fall	Е	G	Е	FG	FG	GE	Е	FG	GE	E	GE	P	Е
panicum, Texas	GE	PF	GE	F	F	FG	Е	F	GE	GE	FG	P	Е
pigweed spp.	Е	Е	FG	Е	Е	GE	Р	F	Р	Р	GE	G	Е
ALS-resistant	Е	Е	FG	Е	Е	GE	P	P	P	P	GE	G	Е
DNA-resistant	P	E	P	Е	Е	GE	P	F	P	P	GE	G	Е
glyphosate-resistant	Е	Е	FG	Е	Е	GE	P	F	P	P	GE	G	P
poinsettia, wild	P	P	P				P		P	P		GE	GE
purslane, common	GE	G	GE	F	F		P	P	P	P		F	P
pusley, Florida	Е	G	Е	FG	FG	G	P		P	P	G	G	PF
ragweed, common	P	P	P	P	P		P	F	P	P		E	GE
redweed				G	G	G	P		P	P	G	G	G
sandbur	Е	G	GE	PF	PF	GE	Е	FG	G	G	GE	P	Е
senna, coffee	Р	P	P	G	G		P	P	P	P		FG	GE
sesbania, hemp	P	P	P	GE	GE		P		P	P		G	PF
sicklepod	P	P	P	P	P	F	P	P	P	P	F	P	Е
sida, prickly	P	P	P	P	P	G	P	G	P	P	G	G	G
signalgrass, broadleaf	G	FG	G	F	F	G	Е	FG	GE	GE	G	P	Е
smartweed, Pennsylvania		P	P	P	P	P	P		P	P	P	G	Е
spurge	Р	PF	P	G	G	G	Р		Р	P	G	FG	G
starbur, bristly	P	P	P				P		P	P		GE	GE
velvetleaf	P	P	P	Е	Е	P	P	Е	P	P	P	G	GE

 $^{^{1}}$ Key to Response Ratings: E = excellent control, 90% or better; G = good control, 80 to 90%; F = fair control, 50 to 80%; P = poor control, < 50%; ---

^{- =} Insufficient Data.

²PPI = Preplant incorporated

³PRE = Preemergence

⁴Use only on Clearfield sunflower varieties

WEED CONTROL IN TOBACCO

Mike Marshall, Extension Weed Specialist

Preplant Incorporated Herbicides for Weed Management in Tobacco

Herbicide	Rate/A	cre Broadcast	Mode of Action	Preharvest	Restricted	
nerbicide	Formulation	Active Ingredient	Mode of Action	Interval	Entry Interval	
Command 3ME	2.0-2.67 pt			65 days	12 hours	
(clomazone)		0.75-1.0 lb	13			

Comments: Apply COMMAND to the soil surface as a broadcast spray and incorporate using shallow tillage (less than 2 inches). Excellent control of prickly sida and annual grasses. Good control of ragweed. See label for other restrictions and drift control measures. COMMAND may persist and cause injury to small grain cover crops, see label for details. COMMAND may be applied up to 7 days after transplanting.

Devrinol 2EC (napropamide)	2.0-4.0 qt	1.0-2.0 lb	15	70 days	24 hours
Devrinol 50DF	2.0-4.0 lb				

Comments: Apply DEVRINOL preplant incorporated by shallow disking. Controls pigweed, ragweed and other broadleaf weeds. Use the higher rate for fields with a history of heavy weed infestations. Will not control morningglories. Do not exceed 2.0 lb ai/A DEVRINOL per cropping season. Do not apply DEVRINOL more than once per cropping season.

Prowl H2O 3.8EC (pendimethalin)	2.0 pt	0.95 lb	3	 24 hours
Prowl 3.3E	2.4 pt	0.99 lb		

Comments: Apply PROWL broadcast on the soil surface and incorporate up to 60 days before transplanting. Increase rate where weed pressure is heavy. Controls small seeded annual grasses and broadleaf weeds.

Tillam 6E	2.67 qt			 12 hours
(pebulate)		6.0 lb	8	

Comments: Apply TILLAM and incorporate immediately to prevent evaporation of TILLAM with a tandem disk set to cut 6" deep. For best results, run the tandem disk in two different directions (cross disk). Drag with a spike tooth harrow or cultipack to help seal TILLAM in soil. Provides good control of most grasses and nutsedge. TILLAM is not persistant in the soil and weeds germinating late in the season will not be controlled.

Tillam 6E	2.67 qt			70 days	12 hours
(pebulate)	•	6.0 lb	8	·	
+	+				
Devrinol 2EC	2.0-4.0 qt	1.0-2.0 lb	15		
(napropamide)	_				
Devrinol 50DF/DF-XT	2.0-4.0 lb				

Comments: Apply DEVRINOL + TILLAM preplant incorporated by shallow disking. This combination will provide control of nutsedge and annual grasses and broadleaves. Apply up to 3 weeks before transplanting. Do not apply more than 1 gallon/A of DEVRINOL 2EC per season. Do not make more than 1 application of DEVRINOL per season. Use lower rate on coarse-textured soils.

Pretransplant (Surface Applied) Herbicides for Weed Management in Tobacco

Herbicide	Rate/A	cre Broadcast	Mode of Action	Preharvest	Restricted
	Formulation	Active Ingredient	Mode of Action	Interval	Entry Interval
Spartan 4F	6.0-8.0 fl oz				12 hours
(sulfentrazone)		0.19-0.25 lb	14		

Comments: Apply SPARTAN 4F to the soil surface following land preparation from 14 days up to 12 hours before transplanting. If beds are formed before transplanting, the top of the beds should be knocked down prior to application of SPARTAN. Sprayer calibration and good agitation are essential with application of SPRATAN. Avoid excessive overlap of spray swaths. Excellent control of morningglory, pigweed, lambsquarters and yellow nutsedge. Do not apply SPARTAN over the top of transplanted tobacco as crop injury may occur. Tank mix with COMMAND or PROWL for improved grass control. Do not apply more than 12 fl oz/A of SPARTAN per 12-month period. Do not apply SPARTAN to soils classified as sands with less than 1.0% organic matter. Do not use SPARTAN in tobacco seeding beds or greenhouses.

Spartan Charge 3.5F	5.7-10.2 fl oz			 12 hours
(carfentrazone		0.016-0.028 lb	14	
+		+		
sulfentrazone)		0.16-0.25 lb	14	

Comments: Apply SPARTAN CHARGE to the soil surface following land preparation from 14 days up to 12 hours before transplanting. If beds are formed before transplanting, the top of the beds should be knocked down prior to application of SPARTAN CHARGE. SPARTAN CHARGE will provide postemergence activity on weeds (less than 3 inches in height) present at the time of application. Sprayer calibration and good agitation are essential with application of SPRATAN CHARGE. Avoid excessive overlap of spray swaths. Excellent control of morningglory, pigweeds, lambsquarters, and yellow/purple nutsedge. Do not apply SPARTAN CHARGE over the top of transplanted tobacco as crop injury may occur. Tank mix with COMMAND or PROWL for improved grass control. Do not apply more than 15.2 fl oz/A of SPARTAN CHARGE per 12-month period. Do not apply SPARTAN CHARGE to soils classified as sands with less than 1.0% organic matter.

At-Transplant Postemergence Broadcast Herbicides for Weed Management in Tobacco

Herbicide	Rate/A	cre Broadcast	Mode of Action	Preharvest	Restricted
	Formulation	Active Ingredient	Houe of Action	Interval	Entry Interval
Command 3ME	2.0-2.67 pt			65 days	12 hours
(clomazone)		6.0 lb	13		

Comments: Apply COMMAND over-the-top of transplants immediately after setting to provide soil residual control of small seeded annual grasses and broadleaves. Use the higher rate for fields with a history of weed problems. If possible, irrigate with a half inch of water if no rainfall occurs within 3 to 5 days.

Devrinol 50DF/DF-XT (napropamide)	2.0-4.0 lb	1.0-2.0 lb	15	70 days	24 hours
Devrinol 2EC	2.0-4.0 qt				

Comments: Apply DEVRINOL over-the-top of transplants immediately after setting to provide soil residual control of small seeded annual grasses and broadleaves. Use the higher rate for fields with a history of weed problems. If rainfall does not occur within 5 days, shallowly incorporate or irrigate with sufficient water to wet soil to a depth of 2 to 4 inches. Do not apply more than 4 lb DEVRINOL per season.

Post-Transplant Postemergence Directed Herbicides for Weed Management in Tobacco

Herbicide	Rate/A	cre Broadcast	Mode of Action	Preharvest	Restricted
	Formulation	Active Ingredient	Mode of Action	Interval	Entry Interval
Aim 2EC/1.9EW	0.8-1.5 fl oz			6 days	12 hours
(carfentrazone)		0.0125-0.024 lb	14		

Comments: Apply AIM using a shielded or hooded sprayer to weeds that are emerged and actively growing before layby (less than 3 inches in height). Add crop oil concentrate (COC) at 1 gal per 100 gal of spray solution. Coverage is essential for maximum efficacy on target weeds. Do not apply AIM when conditions favor drift. Do not allow spray to contact tobacco foliage or green stem tissue as severe crop injury may occur. Do not apply more than 3.06 fl oz AIM per acre per season. **Rainfast interval = 6 hours.**

Devrinol 50DF 2.0 lb 70 days 12 hours (napropamide) 1.0 lb 15

Devrinol DF-XT

Devrinol 2EC 4 qt

Comments: Apply following last cultivation. Direct spray into row middles using drop nozzles. Provides only residual control. No activity on emerged weeds. If rainfall does not occur within 5 days, shallowly incorporate or irrigate with sufficient water to wet soil to a depth of 2 to 4 inches. Do not apply more than 4 lb/A of DEVRINOL per season.

Poast 1.5E	1.0-1.5 pt			42 days	12 hours
(sethoxydim)		0.19-0.28 lb	1		

Comments: Apply anytime during crop growth before annual grasses exceed 4-6" tall. For rhizome johnsongrass, apply 1.5 pt/A up to 25" tall. A second 1.0 pt/A treatment may be applied to control regrowth up to 12" tall. For bermudagrass, treat 6" runners with 1.5 pt/A, and then apply a second application of 1.0 pt/A to 4" re-growth. Add 1 pt/A of DASH HC or SUNDANCE HC adjuvant or COC 2 pt/A plus UAN at 4-8 pt/A or AMS at 2.5 lb/A. Do not apply more than 4.0 pt/A per season of POAST. **Rainfast interval = 1 hour.**

Prowl H2O 3.8EC (pendimethalin)	1.5-2.0 pt	0.71-0.95 lb	3	N/A	24 hours
Prowl 3.3 EC	1.8-2.4 pt	0.74-0.99 lb			

Comments: Apply 4 to 6 weeks after transplanting in a 16 to 24-inch directed band between crop rows. Spray should not contact the tobacco leaves. Use the higher product rate where weed pressure is heavy. Controls most annual grasses and pigweeds. No activity on emerged weeds.

Weed Response to Herbicides for Tobacco Weed Management¹

		PRE-T	'RANSF	LANT				PC	ST-TR	ANSPLA	NT	
		PPI ²			PR	PRE ³ AT-PT ⁴			LAYBY DIRECTED			
ımand	rinol	wl	mı	rinol + Tillam	rtan	rtan Charge	ımand	rinol DF-XT	st		rinol DF-XT	wl
om)evi	rov	_illa	ev.	par	par	mo;	ю	oas	im)evi	Prowl
				1				I				P
	GE		GE	GE	F			GE			GE	E
		P			Е							P
PF	P	P	P	 Р			PF	P			P	P
												P
	_	_	l -		GE	GE						P
	ļ	ļ	ļ									P
												E
												P
G		P			G	G	G					P
	Е		Е	Е				Е			Е	E
		P										P
<u> </u>					GE	GE				FG		
	Е	Е	Е	Е				Е			Е	Е
		P			E				P	GE		P
<u> </u>	Р	Р	Р	P	P			P	GE		P	P
P	F	Е	F	F	F	F	P	F		P		E
GE	G	GE	G	G	Е	Е	GE	G	P	P		GE
<u> </u>									P	G		P
		P	P									P
P	P	P	P	P			P	P	P	P	P	P
G	G	Е	G	G	FG	FG	G	G	P	P	G	Е
												GE
	G		G	G	Е	Е		G			G	FG
PF	G	FG	G	G	E	Е	PF	G	P	E	G	FG
P		Р					Р		P	GE		P
G	GE	GE	GE	GE	F	F	G	GE	P	F	GE	GE
Е	GE	Е	GE	GE	FG	FG	Е	GE	P	G	GE	Е
Р	Р	P	P	Р	Р	P	Р	Р	P	Е	Р	P
					G	G			P	G		
Е	G	GE	G	G	PF	PF	Е	G	G	P	G	Е
P		Р			G	G	Р		P	FG		P
P	P	P	P	P	GE	GE	P	P	P	G	P	P
P	P	P	P	P	P	P	P	P	P	P	P	P
G	G	P	G	G	Р	Р	G	G	GE	G	G	G
P	P	G	P	P	F	F	P	P	P	P	P	P
		P			P	P			P	G		P
P		P			G	G	Р		Р	FG		P
Р		P					P		P	GE		P
	PF G F C G G F G G F P G G F P G G F P P G F P G F P G F P P G F P P P P	E GE GE PF P G P F P E E P G G E F G E F G E FG F P P P P P P P G G FG PF G P P P P P P P P P P P P P P P P P P P	PPI2	PPI2	Devilor Devi	PPI2	PPI2	PPI2	PPI2	PRE3 AT-PT4 L.	PRE3	PRE3

¹Key to Response Ratings: E = excellent control, 90% or better; G = good control, 80 to 90%; F = fair control, 70 to 80%; P = poor control, 70% or less; --- = Insufficient Data. ²PPI = Preplant Incorporated

³PRE = Preemergence

⁴AT-PT = At Transplant/Postemergence after Transplant

TOBACCO INSECT CONTROL

Francis P. F. Reay-Jones, Extension Entomologist

Integrated pest management (IPM) is the ecological approach to pest control. It uses ALL suitable techniques to reduce pests below economic levels. It is not the intention of IPM to do away with chemicals. If anything, IPM is designed to protect chemicals from being lost or becoming ineffective.

When insect pest populations reach economic threshold levels, control measures must be taken. The ultimate line of defense against insect enemies is the use of chemicals. These control costs can be very expensive, but the cost of not controlling could be total crop destruction. With IPM, when chemicals are used, it is because they are necessary; facts replace hunches.

IPM is needed even in high cash crops such as tobacco. Indiscriminate use of insecticides destroys beneficial insects. This can cause minor or secondary pests to become major pests and major pests to reach serious levels earlier. Overuse of insecticides may also contribute to a resistance buildup by the pests and make control even harder.

In order to reduce selection pressure on any given active ingredient, we recommend that growers avoid using insecticides with the same mode of action on consecutive generations of a pest if multiple applications are required during a growing season. Rotation among insecticides with different modes of action is recommended. This will help to maintain the efficacy of labeled products. To help with selection of insecticides, <u>modes of action of insecticides</u> are indicating in the recommendations below using the classification defined by the Insecticide Resistance Action Committee (http://www.irac-online.org). A different number indicates a different mode of action.

Natural Control - This includes weather, beneficial insects, diseases, etc., and results in the death of most insect pests (sometimes as many as 95-97%). Perhaps as many as 50%, or even more, of the potential insect pests are destroyed by beneficial insects before they can do much damage to tobacco. Beneficial insects are very important.

Economic Threshold - This is a level at which a treatment would be profitable and a decision to treat should be made. Economic thresholds may be affected by such things as location, size of insects, presence of beneficials, time of growing season, stage of growth, and the size and condition of the tobacco plant. Economic thresholds are continually changing. When in doubt, consult with your county Extension agent.

Current economic thresholds are:

Tobacco budworms - Treat when four or more plants out of 100 (4%) are infested with budworms during the first 4 weeks after transplanting. After the fourth week and until plants have buttoned, treat when 10 or more plants out of 100 (10%) are infested. When using CU-263, you may be able to wait a little longer before treatment.

Tobacco hornworms - Treat when 10 or more worms (without parasite cocoons) are found per 100 plants (10%). Worms having white parasite cocoons eat much less, and more of these can be tolerated before treatment is required.

Aphids - Treat when 10% of the plants checked have 50 or more live aphids on at least one leaf.

Flea beetles - Treat when there is an average of three flea beetles per plant early in the season, when the tobacco is small, or an average of 20 flea beetles per plant late in the season, when the tobacco is large. Flea beetles are normally a problem only early in the season (shortly after transplanting) and late in the season (when the harvest of lower leaves moves the flea beetles up the stalk).

Cutworms - Treat when 10% of the plants checked show cutworm damage.

Scouting - Scouting tobacco for various pests was part of the Tobacco IPM program that began in Dillon County in 1979. The program expanded to Florence and Horry counties in 1982 and to Marion County in 1983. Private scouting began in 1984 and continues. Ultimately, we hope that all tobacco in this state will be scouted at least once a week for all crop pests, by trained scouts or by the growers.

THRIPS

Thrips are responsible for the transmission of tomato spotted wilt virus (TSWV) in tobacco. Thrips are very tiny insects, barely visible with the naked eye. Although there are many different kinds of thrips found on tobacco, only three of those species are capable of transmitting the disease. One of those, *Frankliniella fusca* (the tobacco thrips), is the most common thrips found on tobacco.

Transmission of the disease seems to be most common during a fairly short period of time early in the season. Insecticide applications to control the thrips seem to provide very little help in controlling the disease. By the time that the insecticide kills the thrips, they have already transmitted the disease. The application of Admire (or generic brands of imidacloprid) or Platinum insecticides prior to transplanting does provide some suppression of the disease.

APHIDS

For several years now, we have been seeing fewer green aphids and more red aphids, with the latter being more difficult to control. Some taxonomic work suggested that the aphid that we have had on tobacco for the past few decades was not the green peach aphid, *Myzus persicae*. A new species, the tobacco aphid (*Myzus nicotianae*), was described. We have now come full circle. Other taxonomists have looked at the situation and come to the conclusion that these are both the same species, the green peach aphid. The green peach aphid does come in both a red and green color form, with the red generally being more difficult to control.

Aphids secrete a sugary substance known as honeydew. Honeydew is sticky, and a perfect site for the development of sooty mold. Once honeydew and sooty mold are present on the leaves, they are nearly impossible to get off. As aphids molt, they leave their cast skins behind. I have received numerous calls from growers (by the way of the county agents) who complained of getting poor control of aphids with Orthene. When I examined the situation, what I found was tobacco leaves covered with cast skins, honeydew, and sooty mold. There were no live aphids. Orthene will kill the aphids, but it will not (nor will anything else) get rid of the cast skins and damage.

Tobacco that has been damaged by aphids will carry that damage all the way to the warehouse floor. Leaves will be thinner, black, and stuck together. The result is a mess. The tobacco is of very poor quality and, justifiably, brings a lower price. The way to avoid aphid damage to your tobacco is to control the aphids before they build up to such high numbers.

The red form of the green peach aphid is more difficult to control than the green form. Both Admire (and generic brands of imidacloprid) and Platinum used in the greenhouse will give excellent control of the red and green forms of the green peach aphid.

PRECAUTIONS USING INSECTICIDES

ALL insecticides should be applied according to label precautions and restrictions.

TOBACCO INSECT CONTROL IN THE PLANT BED

INSECT	PRODUCT {MODE OF ACTION GROUP}*	AMOUNT PER 1000 SQ FT	MIXING AND APPLICATION	REI
Aphids & Flea Beetles	Acephate (Orthene 97) <i>{1B}</i>	3/4 ** tbsp	Mix spray using 3/4 tbsp per 1 gal water/1000 sq ft.	24
Cutworms	Acephate (Orthene 97) <i>{1B}</i>	3/4 tbsp	Mix spray using 3/4 tbsp per 1 gal water/1000 sq ft.	24
Slugs or Snails	Metaldehyde 5B	2 lb	Scatter around margins, walkways, and open spaces in beds.	12

^{*} Modes of action of insecticides are indicating using the classification defined by the Insecticide Resistance Action Committee (http://www.irac-online.org).

TOBACCO INSECT CONTROL IN GREENHOUSES OR IN TRANSPLANT WATER

Acephate (Orthene 97) is labeled for use on tobacco in greenhouses to control cutworms, flea beetles, the green peach aphid, and the tobacco aphid, at a rate of $\frac{3}{4}$ lb/A. Apply to foliage at the equivalent of $\frac{3}{4}$ tbsp in 3 gal water/1000 sq ft of bed. Apply evenly to ensure thorough coverage. Note: Floatbed water should be disposed of in the transplanted field through the transplant water or through foliar spray.

Imidacloprid - Admire Pro has replaced Admire 2F. Both products have the same active ingredient (imidacloprid). However the Admire Pro formulation is more concentrated, therefore the rates will be different. It is labeled at 0.5 fl oz/1000 plants for aphids and flea beetles and 0.6-1.2 fl oz/1000 plants for mole crickets and wireworms. For tomato spotted wilt suppression, use 0.8-1.2 fl oz/1000 plants.

Admire 2F and generic brands are also labeled for use on tobacco as a drench to trays or flats prior to transplanting. Labeled rates are 1 fl oz/1000 plants for aphids and flea beetles and 1.4-2.8 fl oz/1000 plants for mole crickets and wireworms. Although this is a greenhouse application, imidacloprid will control these insects in the field for most of the growing season. For tomato spotted wilt suppression, use 1.8-2.8 fl oz/1000 plants.

Thiamethoxam (Platinum 2 SC) is labeled for use on tobacco as a drench to trays or flats prior to transplanting. It is labeled at 0.8-1.3 fl oz/1000 plants for aphids, flea beetles, and Japanese beetles, and 1.3 fl oz/1000 plants for wireworms. Although this is a greenhouse application, it is for control of these insects in the field. For tomato spotted wilt suppression, use 0.8-1.3 fl oz/1000 plants.

Clorantraniliprole (Coragen) is labeled for use on tobacco as a drench to trays or flats prior to transplanting. It is labeled at 5.0-7.5 oz/ac for tobacco budworms and tobacco hornworms. Durivo (**Clorantraniliprole** + **Thiamethoxam**) is labeled for use on tobacco as a drench to trays or flats prior to transplanting at rates of 0.6-1.6 oz/1,000 plants with combined activity of both insecticides.

Cyantraniliprole (Verimark) is labeled for use on tobacco as a drench to trays or flats prior to transplanting. It is labeled at 10-13.5 oz/ac for tobacco budworm, tobacco hornworm and flea beetle control, and at 13.5 oz/ac for tomato spotted wilt suppression.

An insecticidal soap, **M-Pede**, is also labeled for use on tobacco in the greenhouse. However, its effectiveness has not yet been established.

"ALL insecticides should be applied according to label precautions and restrictions."

^{**} tbsp = tablespoon

INSECT	PRODUCT {MODE OF ACTION GROUP}*	AMOUNT PER ACRE	MIXING AND APPLICATION	REI (hrs)
WIREWORMS	Ethoprop (Mocap 15 G [R]) {1B}	13 lb	Broadcast granules with spreader or apply sprays evenly over area at least 7-10 days before transplanting and disc to mix 2-4 inches into soil.	48
	Imidacloprid (Admire Pro) {4A}		Apply as a drench to flats or trays prior to transplanting.	12
	Imidacloprid (Admire Pro) {4A}		Apply in transplant water in a minimum of 100 gal/A.	12
	Imidacloprid (Admire 2F and generic brands) {4A}		Apply as a drench to flats or trays prior to transplanting.	12
	Imidacloprid (Admire 2F and generic brands) {4A}	1.8-2.8 fl oz/ 1000 plants	Apply in-furrow or transplant water.	12

INSECT	PRODUCT {MODE OF ACTION GROUP}*	AMOUNT	MIXING AND APPLICATION	REI (hrs)
WIREWORMS (CONT)	Thiamethoxam (Platinum 2 SC) {4A}	1.3 fl oz/ 1000 plants	Apply as a drench to flats or trays prior to transplanting, or in transplant water in a minimum of 100 gal/A.	12
	Thiamethoxam and chlorantraniliprole (Durivo) {4A} {28}	1.6 fl oz/ 1000 plants	Apply at transplant.	-
APHIDS	Acephate (Orthene 97) {1B}	0.5 lb	Apply in 10-50 gal spray/A for complete coverage or in transplant water in a minimum of 100 gal/A. PHI = 3 days	24
A.S.	Imidacloprid (Admire Pro) {4A}	0.5 fl oz/ 1000 plants	Apply as a drench to flats or trays prior to transplanting.	12
	Imidacloprid (Admire Pro) {4A}	0.6 fl oz/ 1000 plants	Apply in transplant water in a minimum of 100 gal/A.	12
	Imidacloprid (Admire 2F and generic brands) {4A}	1.0 fl oz/ 1000 plants	Apply as a drench to flats or trays prior to transplanting.	12
	Imidacloprid (Admire 2F and generic brands) {4A}	1.4 fl oz/ 1000 plants	Apply in-furrow or transplant water.	12
	Imidacloprid (Provado 1.6 F) {4A}	2-4 oz	Apply in 20-40 gal spray/A for complete coverage.PHI = 14 days	12
	Lambda-cyhalothrin/ chlorantraniliprole (Besiege) {3A} {28}	5-9 oz	Use at least 10 gal spray/ac. PHI = 40 days (suppression only)	12
	Methomyl (Lannate LV [R] or SP [R]) {1A}	1.5 pts or 0.5 lbs.	Apply in 20-40 gal spray/A for complete coverage. PHI = 5 days	48
	Pymetrozine (Fulfill 50 WG) {9B}	2.75 oz	Same as above. Do not make more than two applications per season.	12
	Thiamethoxam (Platinum 2 SC) {4A}	0.8-1.3 fl oz/ 1000 plants	Apply as a drench to flats or trays prior to transplanting, or in transplant water in a minimum of 100 gal/A.	12
	Thiamethoxam (Actara) {4A}	2-3 oz	Use at least 20 gal spray/ac. PHI = 14 days.	12
	Thiamethoxam and chlorantraniliprole (Durivo) {4A} {28}	0.6-1.6 fl oz/ 1000 plants	Apply at transplant.	-
	Thiamethoxam/ chlorantraniliprole (Voliam Flexi) {4A} {28}	2.5-4 oz	Use at least 20 gal spray/ac. PHI=14 days	12

INSECT	PRODUCT {MODE OF ACTION GROUP}*	AMOUNT PER ACRE	MIXING AND APPLICATION	REI (hrs)
FLEA BEETLES	Acephate (Orthene 97) {1B}	0.5 lb	Apply in 20-40 gal spray/A for complete coverage or in transplant water in a minimum of 100 gal/A. PHI = 3 days	12
	Carbaryl (Sevin 80S or 4F) {1A}	1.25-2.5 lb 1-2 qt	Apply in 20-40 gal spray/A for complete coverage. PHI = 0	12
	Cyantraniliprole (Exirel)	13.5-20.5 oz	foliar application (PHI = 7 days)	12
	Cyantraniliprole (Verimark)	10-13.5 oz	Transplant water or greenhouse tray drench	4
	Imidacloprid (Admire Pro) {4A}	0.5 fl oz/ 1000 plants	Apply as a drench to flats or trays prior to transplanting.	12
	Imidacloprid (Admire Pro) <i>{4A}</i>	0.6 fl oz/ 1000 plants	Apply in transplant water in a minimum of 100 gal/A.	12
	Imidacloprid (Admire 2F and generic brands) {4A}	1.0 fl oz/ 1000 plants	Apply as a drench to flats or trays prior to transplanting.	12
	Imidacloprid (Admire 2F and generic brands) {4A}	1.4 fl oz/ 1000 plants	Apply in-furrow or transplant water.	12
	Imidacloprid (Provado 1.6 F) {4A}	4 oz	Apply in 20-40 gal spray/A for complete coverage. PHI = 14 days	12
	Methomyl (Lannate LV [R] or SP [R]) {1A}	0.75-1.5 pts or 0.25-0.5 lbs	Apply in 20-40 gal spray/A for complete coverage. PHI = 5 days	48
	Thiamethoxam (Platinum 2 SC) {4A}	0.8-1.3 fl oz/ 1000 plants	Apply as a drench to flats or trays prior to transplanting, or in transplant water in a minimum of 100 gal/A.	12
	Thiamethoxam (Actara) {4A}	2-3 oz	Use at least 20 gal spray/ac. PHI = 14 days.	12
	Thiamethoxam and chlorantraniliprole (Durivo) {4A} {28}	1.0-1.6 fl oz/ 1000 plants	Apply at transplant.	-
	Thiamethoxam/chlorantraniliprole (Voliam Flexi) {4A} {28}	2.5-4 oz	Use at least 20 gal spray/ac. PHI=14 days	12

INSECT	PRODUCT {MODE OF ACTION GROUP}*	AMOUNT PER ACRE	MIXING AND APPLICATION	REI (hrs)
BUDWORMS	Acephate (Orthene 97) {1B}	0.75 lb	Apply in 20-40 gal spray/A for complete coverage or in transplant water in a minimum of 100 gal/A. PHI = 3 days	12
	Bacillus Thuringiensis** {11}	(see label)		
erice contraction	Bacillus Thuringiensis {11}	5-10 lb	Commercially prepared bait. Place small pinch in bud of each plant with a gloved hand or mechanical applicator.	Bait
	Chlorantraniliprole (Coragen) {28}	3.5-7.5 oz 5.0-7.5 oz	foliar application (PHI = 1 day) transplant water application at planting	4
	Cyantraniliprole (Exirel)	10-20.5 oz	foliar application (PHI = 7 days)	12
	Cyantraniliprole (Verimark)	10-13.5 oz	Transplant water or greenhouse tray drench	4
	Lambda- cyhalothrin (Karate Z) <i>{3A}</i>	0.96-1.92 oz	At least 2 gallons per acre. PHI = 40 days.	24
	Lambda- cyhalothrin/ chlorantraniliprole (Besiege) {3A} {28}	5-9 oz	Use at least 10 gal spray/ac. PHI = 40 days	12
	Methomyl (Lannate LV [R] or SP [R]) {1A}	1.5 pts or 0.5 lbs.	Use at least 10 gal spray/ac. PHI = 5 days	48
	Spinosad (Blackhawk) {5}	1.6-3.2 oz	Use at least 20 gal spray/ac. PHI = 3 days.	4
	Thiamethoxam and chlorantraniliprole (Durivo) {4A} {28}	1.6 fl oz/ 1000 plants	Apply at transplant.	-
	Thiamethoxam/chlorantraniliprole (Voliam Flexi) {4A} {28}	4 oz	Use at least 20 gal spray/ac. PHI=14 days	12

	CONTROL IN THE FIE	AMOUNT	MIXING	
INSECT	PRODUCT {MODE OF	PER	AND	REI (hrs)
INSECT	ACTION GROUP}*	ACRE	APPLICATION	KLI (III 3)
	Acephate (Orthene 97)	HOILE	Apply in 20-40 gal spray/A for	
HORNWORMS	{1B}	0.5 lb	complete coverage or in transplant	
		0.5 15	water in a minimum of 100 gal/A. PHI	12
			= 3 days	12
	Bacillus		_ 3 day3	
	Thuringiensis** {11}	(see label)		
	Carbaryl (Sevin	(See label)	Apply in 20-40 gal spray/A for	
以 海	80S or 4F) {1A}	1.25-2.5 lb	complete coverage. PHI = 0	
	003 01 41) [111]	1-2 qt	Complete coverage. 1 m = 0	12
	Chlorantraniliprole	3.5-7.5 oz	foliar application (PHI = 1 day)	
, 281	(Coragen) {28}	3.3-7.3 02	lonar application (Fin – 1 day)	4
	(Coragen) (20)	5.0-7.5 oz	transplant water appl. at planting	т
	Cyantraniliprole (Exirel)	13.5-20.5 oz	foliar application (PHI = 7 days)	12
	Cyantraniliprole (Exirci)	10-13.5 oz	Transplant water or greenhouse tray	12
	(Verimark)	10-13.3 02	drench	4
	Lambda-cyhalothrin	0.96-1.92 oz	At least 2 gallons per acre. PHI = 40	
	(Karate Z) $\{3A\}$	0.90-1.92 02	days.	24
	Lambda-cyhalothrin/		uays.	
	chlorantraniliprole	5-9 oz	Use at least 10 gal spray/ac. PHI = 40	12
	<u> </u>	3-9 02	days	12
	(Besiege) {3A} {28} Methomyl (Lannate LV			
	, ,	0.75 1 5 ptg	Has at least 10 gal appear/ag DIH = F	48
	[R] or SP [R]) {1A}	0.75-1.5 pts 0.25-0.5 lbs	Use at least 10 gal spray/ac. PHI = 5	48
	Crimanad (Transport		days	
	Spinosad (Tracer or		Use at least 20 gal spray/ac. PHI = 3	4
	Blackhawk){5}	3.2 oz	days.	
	Thiamethoxam and	1.6 fl oz/ 1000	Apply as a drench to flats or trays prior	
	chlorantraniliprole	plants	to transplanting.	-
HODNWODMC ((Durivo) {4A} {28}			
HORNWORMS (cont.)	Thiamethoxam/chlorantraniliprole	1 07	Use at least 20 gal spray/ac. PHI=14	12
	•	4 oz	days	12
LOOPERS	(Voliam Flexi) {4A} {28}		Apply in 20, 40 gal graves /A far	
LUUPEKS	Acephate (Orthene 97)	0.75 lb	Apply in 20-40 gal spray/A for	
e Co	{1B}	0.7510	complete coverage or in transplant	12
			water in a minimum of 100 gal/A. PHI = 3 days	12
6597			- J uays 	
	Bacillus thuringiensis**	(see label)		
	{11}	(See label)		
	Methomyl (Lannate LV			
	[R] or SP [R]) {1A}	1.5 pts	Use at least 10 gal spray/ac. PHI = 5	48
		0.5 lbs	days.	

	DODLET WARE OF ACTION	AMOUNT	MIXING	REI
INSECT	PRODUCT {MODE OF ACTION GROUP}*	PER ACRE	AND APPLICATION	(hrs)
GRASSHOPPERS	GRASSHOPPERS Acephate (Orthene 97) {1B}		Apply in 20-40 gal spray/A for complete coverage or in transplant water in a minimum of 100 gal/A. PHI = 3 days	12
STINK BUGS	Acephate (Orthene 97) {1B}	0.5-0.75 lb	Apply in 20-40 gal spray/A for complete coverage or in transplant water in a minimum of 100 gal/A. PHI = 3 days	12
	Chlorantraniliprole (Coragen) {28}	3.5-7.5 oz	foliar application. PHI = 1 day	4
JAPANESE BEETLES	Carbaryl (Sevin 80S or 4F) {1A}	1.25-2.5 lb 1-2 qt	Apply in 20-40 gal spray/A for complete coverage. PHI = 0	12
	Acephate (Orthene 97) {1B}	0.75 lb	Apply in 20-40 gal spray/A for complete coverage or in transplant water in a minimum of 100 gal/A. PHI = 3 days	12
VID	Imidacloprid (Provado 1.6 F) {4A}	4 oz	Apply in 20-40 gal spray/A for complete coverage. PHI = 14 days	12
	Thiamethoxam (Actara) {4A}	2-3 oz	Use at least 20 gal spray/ac. PHI = 14 days.	12
	Thiamethoxam (Platinum 2 SC) {4A}	0.8-1.3 fl oz/ 1000 plants	Apply as a drench to flats or trays prior to transplanting, or in transplant water in a minimum of 100 gal/A.	12
	Thiamethoxam/ chlorantraniliprole (Voliam Flexi) {4A} {28} .	2.5-4 oz	Use at least 20 gal spray/ac. PHI=14 days	12
CUTWORMS	Chlorpyrifos (Lorsban 15 G or 4 E [R]) {1B}	13.5 lb or 2 qt	Apply as preplant broadcast granules or a preplant broadcast spray in not less than 10 gal spray/A. Incorporate into soil 2-4 inches. CAUTION: Do NOT apply to foliage.	24
	Acephate (Orthene 97) {1B}	0.75 lb	Apply in 20-40 gal spray/A for complete coverage or in transplant water in a minimum of 100 gal/A. PHI = 3 days	12
VEGETABLE WEEVILS	Acephate (Orthene 97) {1B}	0.5 to 0.75 lb	Apply in 20-40 gal spray/A for complete coverage or in transplant water in a minimum of 100 gal/A. PHI = 3 days	12

^{*} Modes of action of insecticides are indicating using the classification defined by the Insecticide Resistance Action Committee (http://www.irac-online.org).

^{**} Bt products labeled for use on tobacco in South Carolina include Dipel, Biobit, Thuricide, MVP, Lepinox and Agree.

ON-FARM CONTROL OF TOBACCO MOTH AND CIGARETTE BEETLE

INSECTICIDE	DOSAGE	HOW, WHERE, AND WHEN TO APPLY
Heat treatment Tobacco moth and Cigarette beetle (all stages)	140°F	Hang in barn for a few hours. CAUTION: Tobacco must be thoroughly dried at temperature below 100°F before increasing temperature or color will change and result in decreased price.
Dichlorvos (Vapona) Resin strips {1B} Tobacco moth (moth only)	1 per 1,000 cu ft of space	Effective in reasonably tight storage facilities. Hang one resin strip per 1,000 cu ft of storage space. Replace if live moths are noticed.
Bacillus thuringiensis* {11} Tobacco moth (larvae only)	(see label)	Apply as a fine mist. Spray leaves in layers as tobacco is being sheeted, re-sheeted, or placed in a pile for storage. Good coverage is essential. CAUTION: Avoid excessive moisture.

^{*}The only Bt product labeled for this use in South Carolina is Dipel.

TOBACCO DISEASE MANAGEMENT

Paul D. Peterson, Research Specialist

General Information

Endemic diseases such as bacterial wilt, black shank and root-knot nematodes always cause significant disease losses in South Carolina. Tomato spotted wilt, target spot, and blue mold also have the potential of causing disease problems in SC as well. These important and potentially devastating diseases of tobacco can best be managed through a combination of control methods. It is urged that growers identify disease problems in their fields and follow disease management suggestions based on rotation, variety selection, sanitation and chemical treatments. A sound disease management strategy cannot be developed without the proper identification of the disease problems in your fields. Disease development is a dynamic process and can change over time. A low disease loss in your fields in the recent past does not assure disease losses will remain low!

Disease Management Strategy

Disease losses affect tobacco yields, quality and profitability. Disease control options can be expensive to use and costly especially if the wrong control option is chosen. Great care needs to be exercised to assure a return on your control investment.

Rotation: The best defense against most diseases and the least expensive is a good, well-planned rotation. However, the diseases must be correctly identified within particular fields to develop a sound rotation plan. Any rotation is better than no rotation, but certain crops will do a better job of suppressing certain diseases. While some growers take a chance and do not rotate, sooner or later they will get caught with unexpected losses. Some diseases, such as bacterial wilt or black shank, may destroy entire fields! Also, some diseases such as mosaic and nematodes may be causing more damage than realized through observation because the plant may not completely die. Losses to these diseases are easily masked in a year in which rainfall was plentiful. Although difficult to see, these losses substantially reduce farm income! Losses to the three major diseases in South Carolina, that consistently reduce yields from year to year, can be reduced through a planned rotation program.

Host Resistance: Selection of resistant varieties provides a highly effective and inexpensive method of reducing losses to disease. Varieties differ in resistance to black shank, bacterial wilt, tobacco mosaic, Fusarium wilt and root-knot nematodes, so any one variety will not be the best choice in all fields. Study the disease ratings within the tobacco production guide to select appropriate varieties for your farm.

Chemical Treatments: Selection of chemical treatments should be your LAST CONSIDERATION in a disease control strategy. Rotation, variety selection and proper sanitation reduce populations of pathogenic organisms to levels that can be controlled by chemical applications. Choose your chemicals to match the disease pressure in your fields.

Bacterial Wilt Control

Bacterial wilt is the most serious of the soil-borne diseases of tobacco in South Carolina. It is very difficult to manage. The disease is concentrated in the eastern-most counties in the Pee Dee Region, but is present and increasing in severity in other important tobacco-producing counties.

Symptoms of bacterial wilt appear first as a wilt of leaves on one side of the plant. Eventually, the entire plant wilts, and infected plants usually die. Stalks appear dark brown or black at the ground level and look very much like black shank. However, bacterial wilt-infected plants have black streaks in the tissue just under the outer bark. Portions of lower stalk tissue will ooze milky strands of bacteria when placed in a clear container of water.

Bacterial wilt is a disease that is caused by a bacterium (*Ralstonia solanacearum*), which lives in the soil. These bacteria cause disease when they infect the roots through wounds. Any type of root wounding provides an entry point for infection. Therefore, shallow cultivation will help to avoid wounding roots, which provide points for infection. Natural wounds occur in the root system as a result of root growth through the soil; therefore, a certain amount of natural infection can take place, if the bacterial population is high enough in the soil around the root system.

The bacterium that causes bacterial wilt also infects a number of other crop plants, such as tomatoes, potatoes, peppers, eggplant and peanuts. Ragweed is a very common weed that is a host for the bacterium. Therefore, it is very important to recognize and control this weed thoroughly in areas planned for tobacco. The bacteria are very persistent in soil, and long rotations (three years or longer) may be necessary in some fields to assist in managing the disease. Rotation is imperative for management. Multipurpose chemicals (Telone C-17 and Chlor-O-Pic) also assist in control. Bacterial wilt MUST be managed by a combination of rotation, variety selection, and possible use of multipurpose chemicals. Other helpful practices include root and stalk destruction, enhanced soil drainage (utilize a high wide bed) and early shallow cultivation to avoid root wounding. It is also VERY IMPORTANT to avoid spread of bacterial wilt by movement of infested soil on farm equipment or by other means.

Mechanical Spread of Bacterial Wilt

Infection of tobacco in the field occurs typically through the root system. However, mechanical transmission of the bacterium during topping and harvesting also plays a significant role in the spread and severity of the disease.

BEST MANAGEMENT SYSTEM FOR CONTROL OF BACTERIAL WILT

The following points should be considered to help control bacterial wilt:

- 1. Crop rotation to include soybeans
- 2. Use of host resistance
- 3. Multipurpose soil fumigation
- 4. Hand topping or prioritize order of topping, and harvesting (**healthy tobacco first**). Consider using the redesigned topper blade which applies Clorox as a disinfectant.
- 5. Eliminate or reduce stalk wounding at harvest. Keep harvesters clean and properly adjusted to avoid stem injury
- 6. Use Roundup to kill stalks or immediate stalk destruction following last harvest
- 7. Maintain proper drainage in field
- 8. Use of a winter cover crop

MULTI-PURPOSE CHEMICALS FOR BACTERIAL WILT AND NEMATODE CONTROL.

MATERIAL	RATE/A	REMARKS	REI
Telone C17	10.5 gal	CAUTION: 3-week waiting period between Application and Transplanting.	5 days
Chlor-O-Pic	3.0 gal	Same as above.	48 hr and gas conc. less than 0.1 ppm

Remarks: Multi-purpose fumigants require waiting periods of up to 3 weeks before tobacco can be safely transplanted into fumigated soils. Good disease control by fumigation is possible whenever soil moisture and soil temperature conditions (55° F at 6 inches is best) are favorable. Cold, wet soils will not allow fumigants to work to the best of their capability. In-row multipurpose fumigation can be applied during the subsoiling operation. Placement of fumigant below the clay subsoil should be avoided. Soil moisture should not be excessive at the point of injection or poor control will be achieved.

Black Shank Control

Black shank can cause significant losses in South Carolina tobacco. Black shank is caused by a fungus (*Phytophthora parasitica* var. *nicotianae*), which lives in the soil and attacks the plant primarily through the roots. Wounds are not required for infection by the black shank fungus. High soil moisture favors root colonization by the black shank fungus, although effects of early season infections become most apparent when soil moisture becomes limited. Sustaining high disease losses from black shank is tragic, because we know that rotation is very effective in reducing levels of the fungus in the soil. Any rotation is effective to some degree, because tobacco is the only host of the black shank fungus. The longer the rotation, the more effective the control. Therefore, rotation is the backbone of a successful control strategy, which also should utilize resistant varieties, chemicals and cultural practices.

FIELD INFESTATION LEVEL	ROTATION	VARIETAL RESISTANCE OPTIONS	CHEMICAL CONTROL
	1) 4 years	Moderate to high	Nematicide
High (More than 6%	2) 3 years	High only	Multipurpose <u>or</u> Fungicide + Nematicide
disease)	3) 2 years	High only	Fungicide + Nematicide
	1) 3 years	Low to High	Nematicide
Moderate (1% - 6%	2) 2 years	High only	Multipurpose <u>or</u> Fungicide + Nematicide
disease)	3) None*	High only	Fungicide + Nematicide
Low	1) 2 years	Low to high	Nematicide
(Less than 1% disease)	2) None*	High only	Multipurpose <u>or</u> Fungicide + Nematicide

Remarks: Continuous culture (tobacco following tobacco) is not recommended. However, if this cropping system is chosen, use only varieties with high resistance and a black shank control chemical. Do NOT consider continuous culture if the infestation level is greater than 6% of the plants having black shank.

Continuous use of new varieties with high resistance and the ph gene without crop rotation may lead to the development of new strains of the pathogen reducing the effectiveness of the newer resistant cultivars. Numerous fields have been observed with race 1 of black shank, which can causes disease on varieties with the ph gene. Producers should consider rotating tobacco varieties to include lines with and without the ph gene (see tobacco variety table in South Carolina Tobacco growers Guide). If race 1 occurs within your field (disease observed in a variety with the ph gene which imparts immunity to race 0) consider using a variety with high resistance that does not contain the ph gene. In addition, continuous use of new varieties with high resistance to black shank without crop rotation may lead to losses from other diseases such as fusarium wilt (see disease resistance ratings in SC Tobacco Growers Guide).

Ridomil Gold and two new fungicides, Orondis Gold 200 and Presidio, are labelled for use on tobacco in 2017. Please see tables and information below for application recommendations, BUT ALWAYS CONSULT THE INDIVIDUAL PRODUCT LABEL FOR COMPLETE USE DIRECTIONS AND APPLICATION INFORMATION.

RIDOMIL GOLD FOR BLACK SHANK CONTROL

ROTATION	RIDOMIL GOLD SL APPLICATION	REI
	1 qt/A preplant broadcast <u>OR</u>	48 hr
None	1 pt/A preplant broadcast + 1 pt /A layby* <u>OR</u>	
(Continuous tobacco is	1 pt/A preplant +1 pt/A first cultivation + 1 pt/A layby*	
NOT recommended)		
		48 hr
2 year	1.5 pt /A preplant broadcast <u>OR</u>	
(Tobacco in	1 pt/A preplant broadcast + 0.5 pt /A layby*	
alternate years)		
		48 hr
3 year or more	1 pt /A preplant <u>OR</u>	
(Tobacco every third year or	1 pt/A preplant broadcast + 0.5 pt/A layby*	
more)		
Remarks: *Apply Ridomil at lay	yby cultivation using two drop nozzles per row directed to the sides of the be	d.
REI = reentry interval		

RIDOMIL GOLD FOR PRE-PLANT & POST-PLANT CONTROL OF BLACK SHANK

Application site	RIDOMIL GOLD SL APPLICATION	REI
Transplant water 24-C label or	Apply in transplant furrow while planting tobacco seedlings. Apply in 4-8 oz/A (0.25-0.5 pt/A) in at least 200 gallons of transplant water per acre.	48 hr.
post-plant soil applications	Additional soil applications (1st cultivation and/or layby) may be needed if disease pressure is high. <u>Do Not Exceed label rate for the season.</u>	
	Consult label for potential of crop injury and application directions! 24-C Label should be in your possession at the time of application.	

PRESIDIO FOR POST-PLANT CONTROL OF BLACK SHANK

Application Rates		Minimum Time from	
fl oz/A	GPA Spray Mixture	Last Application to Harvest (PHI)	Specific Use Instructions
4 (0.125 lb ai/A)	Ground: Minimum 20	N/A	Post-transplant program : one application of <i>Presidio</i> fungicide can be made at either first cultivation or layby (last cultivation). Direct nozzles to cover soil beneath lower leaves incorporate immediately with cultivator.

^{*}For best control of black shank with *Presidio* Fungicide, use with tobacco varieties that have moderate-to-high resistance to the black shank pathogen. Consult your local Cooperative Extension Service office or university specialist for information on variety selection.

ORONDIS GOLD 200 FOR PRE-PLANT & POST PLANT CONTROL OF BLACK SHANK

Rate (fl oz/A)	Application Timing
4.0 10.2	Apply at planting in furrow or in transplant water.
4.8 - 19.2	Apply soil-directed or banded applications at 1st cultivation and layby.

Resistance Management:

- Make no more than 2 sequential applications before rotating to a fungicide with a different mode of action.
- Do not follow soil applications of Orondis Gold 200 with foliar applications of Orondis Opti A or Orondis Ultra A.

USE RESTRICTIONS

- 1. 1) **Maximum Single Application Rate:** Do not exceed 19.2 fl oz per acre per application.
- 2. 2) **Maximum Annual Rate:** Do not exceed 38.6 fl oz per acre per year.
- 3. 3) **Maximum Number of Applications:** Do not make more than four applications per crop.
- 4. 4) Minimum Application Interval: 7 days
- 5. 6) **Pre-harvest Interval (PHI):** 7 days

ORONDIS + RIDOMIL GOLD CO-PACK FOR PRE-PLANT & POST PLANT CONTROL OF BLACK SHANK

Rate	Use rate per 2 (ee) Recommendation
Orondis Gold 200 + Ridomil	
Gold SL	
Maximum amount per season	Do not exceed 38.6 fl. Oz. of Orondis Gold 200 soil use per acre per
Orondis Gold 200 + Ridomil	season
Gold SL	Do not exceed the equivalent of 1.5 lbs. a.i. per acre of mefenoxam-
	containing products
Minimum gallons per acre	Transplant (setter) water drench: 200 GPA
(GPA)	1st Cultivation: 20 GPA
	Layby: 40 GPA
Preharvest Interval (PHI)	7 days
Adjuvants	Do not combine with adjuvants, surfactants or fertilizers, unless prior
	use has shown the combination physically compatible, effective and non-
	injurious under your conditions of use
Crop Rotation Intervals	0 days to crops on label
	30 days to cereals and grass animal feeds
	180 days to all other crops

Recommended Black Shank Fungicide Programs for 2017

The opportunity to use the Orondis Gold 200 + Ridomil Gold SL co-pack in a transplant-water application in 2017 offers new options for improved black shank control. Orondis Gold 200 needs to reach plant roots early to be effective, but when it does, it has shown excellent results in longer-term control. Its low water solubility also makes it less mobile in the soil, which is facilitated by application in the transplant water. The addition of Ridomil Gold in the co-pack also provides improved Pythium control. The following two program recommendations, **A & B**, take into consideration field sites with moderate or high history of disease. Because Ridomil Gold is water soluble, it may leach out of the root zone if a heavy rainfall event occurs after transplanting. In this case, consider an additional Ridomil application to maintain both black shank and Pythium control. Do not exceed label rate for the season, however.

Fungicide Program — Plan A Two Applications — Moderate Disease Pressure

- 1. In Transplant Water
 - Orondis/Ridomil Co-Pack
- 2. At Layby
 - Ridomil Gold
 Or
 - Presidio

Fungicide Program - Plan B Three Applications - High Disease Pressure

- 1. In Transplant Water
 - Orondis/Ridomil Co-Pack
- 2. At 1st Cultivation
 - Presidio
- 3. At Layby
 - Ridomil

Tomato Spotted Wilt Control

TSW infections occur through wounds in epidermal cells caused by tobacco thrips. Generally insecticides have been ineffective in reducing virus transmission because very little time is required to transmit the virus. The insecticide may kill the insect but only after the plant has already acquired the virus. Thrips population's peak in April and May and then decline in June. This approximates the timing of TSW seen in South Carolina.

The following points should be considered to help control Tomato Spotted Wilt:

- 1. Avoid early planting
- 2. Apply Admire (Imidacloprid) as a tray drench (refer to product label for application instructions)
- 3. Use healthy disease free seedlings to reduce stand loss to other pathogens
- 4. Follow fertility recommendations avoid excessive nitrogen application
- 5. Irrigate if possible to assure sustained crop growth
- 6. Consider use of Actigard if expectation of disease loss is high or if severe losses to TSW were experienced in previous years (refer to product label for application instructions)

^{*}Always Consult the Individual Product Label for Complete Use and Application Information

Target Spot Control

Target spot is endemic to South Carolina tobacco fields and is caused by a fungus (*Thanatephorus cucumeris*). Disease development is more severe during wet weather. The symptoms appear similar to brown spot and are easy to confuse. Necrotic tissue can become brittle, fall out, and leave a shot hole appearance. Under high relative humidity lesions can increase rapidly blighting large portions of the leaf.

FOLIAR TREATMENTS*	RATE	REMARKS
Quadris Flowable	6.0-12.0 oz/A	Apply on a 7-14-day interval with shorter intervals under conditions conducive to disease development. For ground application apply Quadris in sufficient water volume for adequate coverage and canopy penetration. Do not tank mix with Thiodan Quadris should be applied as a component in an Integrated Pest Management strategy. Check label for application information and potential crop injury. REI = 4 hours
Remarks: REI = reentry inter	val.	

Blue Mold Control

Blue mold occurs in Florida and Georgia almost every year and has the potential to cause severe losses in South Carolina. Ridomil resistant strains have been observed in other states and pose a possible threat to the tobacco crop in South Carolina. Blue mold is potentially one of the most destructive diseases of tobacco. It is caused by a fungus (*Peronospora tabacina*) that is airborne, and disease can spread very quickly, leading to epidemics if not properly managed. Acrobat has received a label for blue mold control but should be used in combination with another fungicide. Presidio received a label for blue mold control in 2015.

FIELD BLUE MOLD CONTROL

SOIL TREATMENTS	RATE	REMARKS
Ridomil Gold	0.5-1 pt/A	Broadcast and incorporate 2-4 inches at or before transplanting. An additional 0.5 pt/A may be used at layby if no more than 1 pt/A was applied at planting. REI = 48hr .
FOLIAR TREATMENTS*	RATE	REMARKS
Forum (formerly Acrobat)	2-8 fl oz	Forum must be tank mixed with a product registered for control of blue mold, such as mancozeb, for resistance management. Neither Ridomil Gold nor Actigard are recommended as a tank-mix with Forum. Consult label before tank mixing with any product. Do not exceed 30 oz/season. REI = 0 days. Tobacco may be harvested the day of the last application, after the spray has dried.
Actigard 50 WG	0.5 oz/A	Begin application after plants reach a height of 12 inches. Apply on a preventative schedule when blue mold threatens. Another registered blue mold product should be used prior to 12 inches for early season control and after the final application if conditions are conducive for disease. Make up to 3 applications on a 10-day schedule. Apply in a minimum of 20 gals. /A. Application of Actigard may result in leaf yellowing. This cosmetic yellowing normally disappears after final application. REI = 12 hr.

FOLIAR TREATMENTS*	RATE	REMARKS
Quadris Flowable	6.0-12.0 oz/A	Quadris application should begin prior to disease development or at first indication that blue mold is in the area. Do Not apply Quadris as a curative application. If blue mold is present in the field, initiate application with Acrobat MZ prior to Quadris application. Apply on a 7-14-day interval with shorter intervals under conditions conducive to disease development. For ground application apply Quadris in sufficient water volume for adequate coverage and canopy penetration. Do not tank mix with Thiodan. Check label for potential crop injury.
		REI = 4 hours For resistance management, Presidio Fungicide must be tank mixed with a labeled rate of another fungicide active against
Presidio	4 (0.125) lb ai/A	the target pathogen, but with a different mode of action. Apply as a foliar spray prior to disease onset or at first indication that blue mold is in the area. A second foliar application may be made, with a minimum treatment interval of 7 days between foliar applications. Make no more than 2 foliar applications per season.
		REI = 12 hours
Orondis Ultra A	2.0 – 4.8 oz/A	Begin applications prior to disease development and continue on a 7- to 10-day interval. Use the higher rates when disease is present, for longer application intervals, or for susceptible varieties. For conventional ground application, apply at least 15 gallons per acre, increasing the spray volume as the plants mature to ensure thorough coverage of the foliage. For air-assisted ground application, apply at least 10 gallons per acre. For aerial application, apply at least 2 gallons per acre. Maximum Single Application Rate: Do not exceed 4.8 fl oz per acre per application. Maximum Annual Rate: Do not exceed 19.2 fl oz per acre per year. Maximum Number of Applications: Do not exceed six foliar applications per acre per year for the same crop. Do not use for more than 33% of the total foliar fungicide applications. Minimum Application Interval: 7 days Pre-harvest Interval (PHI): 7 days Resistance Management: Make no more that 2 sequential applications before rotating to a fungicide with a different mode of action. Do not follow soil applications of Orondis with foliar applications of Orondis Ultra A. Use either soil applications or foliar applications but not both for disease control.

REI = reentry interval

TOBACCO GREENHOUSE DISEASE CONTROL

There are several potentially important disease problems that may occur in greenhouse transplant production systems. These include target spot (*Rhizoctonia solani*), white mold or stem rot (*Sclerotinia spp.*), damping-off caused by *Pythium* spp. or *Rhizoctonia* spp., blue mold (*Peronospora tabacina*), gray mold (*Botrytis cinerea*), soft rot (*Erwinia* spp.) and tobacco mosaic virus. The potential also exists for diseases most often associated with field-grown tobacco to occur and include bacterial wilt (*Ralstonia solanacearum*) and black shank (*Phytophthora parasitica* var. *nicotianae*).

It is imperative that producers take extra precautions to prevent pathogens from entering the greenhouse and to minimize environmental conditions within the greenhouse that might encourage disease development. Thus, ventilation, sanitation, monitoring, and use of good production practices are important disease management factors.

DISEASE	CHEMICAL	RATE/50 GAL WATER	REMARKS*
Target Spot Blue Mold	Quadris Flowable 24-C Label	6 oz/A or 0.14 oz (4 ml)/1000 ft² in enough water for thorough coverage (recommended 5 gal/1000 ft²)	Make only one application prior to transplanting. Follow up applications can be made in the field according to the Quadris federal label. Greenhouse 24-C Label should be in your possession at the time of application. REI = 4 hours
	Terramaster 4EC	1.4 oz/100 gal water	Do not apply as a drench or in irrigation water. Apply this product only to tobacco float-bed water. Consult the label for mixing directions. Crop injury can occur with improper mixing. Terramaster 4EC used as a preventative treatment before symptoms occur, mix 1.4 fl. oz of Terramaster /100 gal of water no sooner than three weeks after seeding. A sequential preventative application of 1.4 fl oz/100 gal of water can be made 3 weeks after the first application. Do not apply Terramaster 4EC later than 8 weeks after seeding. REI = 12 hr.
	Terramaster 4EC	1.4 oz/100 gal water	Terramaster 4EC used as a curative treatment when symptoms first appear, mix 1.4 fl oz of Terramaster /100 gal of water no sooner than three weeks after seeding and when leaves are at least 1 in. in diameter. If Pythium symptoms recur after the first application, a second application of 1-1.4 fl oz/100 gal of water can be made. Allow at least a 3-week interval between the first and second application. Do not apply Terramaster 4EC later than 8 weeks after seeding. No more than 2.8 fl. oz. of Terramaster 4EC /100 gal of water may be applied to each crop of transplants. REI = 12 hr.

Remarks: The potential for phytotoxicity exists when Dithane DF or Manzate Pro-stick fungicide is used on tobacco seedlings. To minimize potential for damage, 72 hours prior to large scale application, user should test for potential phytotoxicity by applying the fungicide to a small sample area growing under similar conditions. In general, injury is greater in greenhouse systems. Ridomil Gold, or Acrobat are not labeled for use in greenhouses, or floatbed plant production systems. REI = reentry interval.

TOBACCO NEMATODE CONTROL

Paul D. Peterson, Research Specialist

Damage caused by nematodes are difficult to estimate because damage to roots may not be apparent in above ground symptoms, yet significant reductions in yields can occur with moderate levels of nematodes. Nematodes may increase the incidence of other diseases such as black shank, bacterial wilt and Fusarium wilt. The reduced use of fumigants during wet springs always results in dramatic increases in nematode damage and demonstrates the importance of soil fumigation!

Good disease control by fumigation is possible whenever soil moisture and soil temperature conditions (55° F at 6 inches is best) are favorable. Cold, wet soils will not allow fumigants to work to the best of their capability. In-row fumigant nematicides should be applied during the subsoiling operation. **Placement of fumigant nematicides below the clay subsoil should be avoided.** Soil moisture should not be excessive **at the point of injection** or poor control will be achieved.

TOBACCO NEMATICIDES

		ROOT KNOT CO	NTROL		
NEMATICIDE	RATE/A	<u>Southern</u> (M. incognita)	<u>Peanut</u> (M. arenaria)	REMARKS*	
FUMIGANTS:					
Telone II	6 gal	Excellent	Excellent	FR REI = 5 days	
Telone II	8 gal	Excellent	Excellent	FB REI = 5 days	
MULTIPURPOSE CHEMICA	LS: **		<u>-</u>	-	
Telone C17	10.5 gal	Excellent	Excellent	FR REI = 5 days	
Telone C17	12 gal	Excellent	Excellent	FB REI = 5 days	
Chlor-O-Pic	3 gal	Excellent	Very Good ¹ Very Good ¹	FR REI = 48 hr and gas conc. less than 0.1 ppm	
NONFUMIGANTS:					
Mocap 15 G	40 lb	Good	***	B & I REI = 48 hr	

Remarks: * FR - Fumigant row; FB - Fumigant broadcast - place application chisels on 12 in centers; B & I - Broadcast and incorporate. ** Multipurpose chemicals have effectiveness for nematodes, and bacterial wilt. *** Not registered for this nematode species.

¹ Although some root galling may occur at the end of the growing season, yield responses are similar among the multipurpose fumigants. **REI = reentry interval.**

AQUATIC WEED CONTROL

Cory Heaton, State Wildlife Specialist

Aquatic weeds in ponds or lakes can be controlled by physical removal, biological control, or herbicides. The method or combination of methods used will depend on factors such as target weeds, non-target plants, and what the water is used for. Physical removal can be accomplished manually or with machinery. It is time consuming, expensive and normally used alone if other methods are not feasible. However, a certain amount of physical removal may be necessary in combination with the use of biological control and herbicides. Prior to initiating any control measures, it is crucial to accurately identify species to be controlled. Herbicides and biological control agents are not equally effective on all species. Numerous websites and mobile apps can aid in species identification. You can also submit aquatic plant species to Clemson University's Plant Problem Clinic through your local extension office for identification.

Biological control is an option for certain aquatic weeds. The major advantages are ease of application and no concern over damage to plants irrigated with treated water. Triploid grass carp can control many submerged vascular aquatic weeds. Grass carp are usually used to control all vegetation in a pond, rather than selectively controlling certain vegetation. Replacement stocking of grass carp is necessary when fish are lost. A permit is required to stock grass carp, and only triploid fish can be legally used in SC. Tilapia are stocked in the spring and control most algae species. The concern with tilapia is that they are tropical animals and usually die during cold winters thereby requiring an annual stocking. Tilapia are legal for use in SC. The South Carolina Department of Natural Resources (SC DNR) now requires a free of charge permit prior to stocking tilapia and triploid grass carp for aquatic weed control in SC. A permit can be obtained from SC DNR at 803-734-3891 or from registered dealers in SC. The short permit can be faxed (803-734-4748) for a rapid turn-around. Check with your Department of Natural Resources to determine if grass carp and tilapia are legal to stock and if a permit is required in your state.

Diquat, endothall, glyphosate, flumioxazin, fluridone, triclopyr, copper, sodium carbonate peroxyhydrate, 2,4-D, carfentrazone, bispyribac, imazapyr, penoxsulam, tompramezone, and imazamox compounds can be used safely in ponds used as irrigation sources if the manufacturer's label directions are followed. Certain waiting periods may be required before using water for irrigation after the herbicide is applied, while in some cases waiting periods are not required. Various chemicals have different product formulations; only aquatic labeled pesticides and surfactants/adjuvants may be used in aquatic applications, by law.

Effective October 2011, aquatic pesticide applications in SC require a permit from South Carolina Department of Health and Environmental Control (SCDHEC). These permits are issued in accordance with the federal Clean Water Act and the National Pollution Discharge Elimination System (NPDES). Aquatic pesticide applicators may be required to submit a Notice of Intent (NOI), practice Integrated Pest Management (IPM), and develop a Pesticide Discharge Management Plan (PDMP) in addition to the basic permit requirements. The additional requirements are based on established application thresholds. The threshold for an aquatic weed control application is 200 acres' treatment area or 20 miles of treated shoreline. Applicators below these levels are automatically covered by the SC general permit. Applicators above these levels will be required to submit a NOI, practice IPM, and possibly develop PDMP.

For more information on the NPDES permit please contact SCDHEC at (803) 898-4157 or online at http://www.scdhec.gov/environment/water/npdes_pesticide.htm.

Products for Use "To Waters Edge"

Aquatic applications in South Carolina do not always require products with full aquatic labels. In many instances, shoreline applications are made that do not involve product application directly into waters. Applications near but not into an aquatic environment can be made using products labeled for use "to waters edge". Products to be utilized for such applications must be labeled accordingly. While many of the products labeled for this use have terrestrial labels, not all terrestrial labeled products are labeled for use along the water's edge. It is the applicators responsibility select and only use products labeled specifically for this purpose.

Milestone Specialty Herbicide from Dow AgroSciences is an example of a product labeled for use to waters edge. The Milestone label states "It is permissible to treat non-irrigation ditch banks, seasonally dry wetlands and transitional areas between upland and lowland sites only when dry. Milestone can be used to the waters edge. Do not apply directly to water and take precautions to minimize overspray to open water when targeting vegetation in and around non-flowing, quiescent or transient water....". Label wording is not identical for every product. Always read the most current product label and only use products in accordance with the label.

Amount of Formulation for Application

Herbicide	Rate*
Aquathol	0.3 to 2.6 gal/acre foot of 4.2 L or 13 to 108 lb of 10G/acre foot or 2.2 to 22.0 lb of 63G/acre foot.
Hydrothol	0.3 to 3.4 gal/acre foot of 2L or 11 to 136 lb of 11G/acre foot.
Diquat	1 to 2 gal/surface acre of 2L.
2,4-D	1 to 2 gal/surface acre of 3.8 L or 150 to 200 lb of 20G/surface acre.
Copper Compounds	0.6 to 3.4 gal of Chelated Copper/acre foot or 0.1 to 0.5 ppm elemental copper.
Florpyrauxifen	1.35 to 6.75 fl oz/acre foot of 2.5SC or 3 to 75 fl oz/acre foot of 0.21EC
Fluridone	0.25 to 0.5 gal/surface acre. Check with company rep for exact rates.
Glyphosate	0.75 to 1.5% solution, depending on the weed species, using hand held application equipment
Triclopyr	2 to 8 quarts per surface acre of 3L.
Tompramezone	4.0-16.0 fl. oz. per acre for surface applications. 30-50 ppb for water treatment
Sodium Carbonate Peroxyhydrate	3 to 170 pounds per acre-foot of 50G.
Imazapyr	2 to 6 pints per acre.
Carfentrazone	3.4 to 13.5 fl. oz. per surface acre for floating vegetation - 0.286 gal/acre foot for submerged vegetation.
Penoxsulam	10 to 150 ppb; Not to exceed 150 ppb per growing season. Follow label for specific rates.
Imazamox	32 to 64 fl. oz. per surface acre broadcast foliar application. 50 to 500 ppb in water treatment
Flumioxazin	6-12 oz. per surface acre for surface applications. 100-400 ppb in water treatment or subsurface applications
Bispyribac	1-2 oz. per acre for surface applications. 20-45 ppb for water treatment or subsurface applications

^{*}Acre foot = 1 surface acre of water (43,560 ft²) 1 foot deep.

Effectiveness of Herbicides for Aquatic Weed Control

Lijjectiveness oj nert		,.	4									1			•		
Weed	Copper complexes (Copper sulfate)	2,4-D	Diquat (Reward)	Endothol Aquathol K & G	Endothol Hydrothol G & 191	Florpyrauxifen	Fluridone	Glyphosate	Sodium Carbonate Peroxyhydrate	Trichlopyr	lmazapyr	Carfentrazone	Penoxsulam	Imazamox	Flumioxazin	Bispyribac	Tompramezone
Algae																	
Filamentous	E	P	P	-	G	-	P	P	E	-	-	-	-	-	Е	-	-
Planktonic	E	P	G	-	G	-	P	P	E	-	-	-	-	-	P	-	-
Branched (Chara)	E	P	G	-	G	-	P	P	P	-	-	-	-	-	F	P	-
Nitella	E	P	G	1	G	1	P	P	P	-	-	-	ı	ı	F	P	-
Floating plants											-						
Bladderwort	P	P	Е	-	-	-	Е	-	P	-	-	-	-	G	-	-	F
Duckweeds	P	G^1	G	P	P	-	Е	P	P	-	Е	Е	E	-	Е	-	-
Floating heart	-	-	-	-	-	E	-	-	-	-	-	-	-	-	-	-	-
Mosquito fern	-	-	-	-	-	E	-	-	-	-	-	ı	-	-	-	-	-
Water hyacinth	P	E	Е	-	-	E	P	G	P	Е	E	Е	E	Е	P	Е	G
Watermeal	P	P	P	-	-	-	G	P	P	-	-	G	G	-	Е	F	-
Submersed plants																	
Broadleaf watermilfoil	P	-	Е	Е	Е	Е	Е	P	P	Е	-	G	E	-	G	G	F
Coontail	P	G	Е	E	E	G	E	P	P	-	-	-	-	-	G	P	-
Egeria	P	P	G	F	F	-	E	P	P	-	-	-	E	-	-	-	-
Elodea	P	-	Е	F	F	-	Е	P	P	-	-	-	Е	-	Е	-	-
Eurasian millfoil	P	E	Е	Е	Е	-	E	P	P	E	-	Е	E	F	G	G	-
Fanwort	P	F	G	Е	Е	-	Е	P	P	ı	1	ı	-	-	G	-	-
Hydrilla	F ²	P	G	G	G	G	Е	P	P	-	-	-	Е	F	G	Е	G
Naiads	P	F	Е	Е	Е	-	Е	P	P	-	-	-	G	-	Е	-	F
Parrotfeather	P	Е	Е	Е	Е	G	-	F	P	F	Е	Е	G	G	G	-	-
Pondweeds (Potamogeton) F-eycellent control (90 to	P	Р	G	Е	E	-	Е	Р	Р	-	-	-	Е	G	G	G	G

E=excellent control (90 to 100%); G=good control (80 to 89%); F=fair control (70 to 79%); P=poor control (<70%). A blank space (-) indicates weed response is not known.

1Ester formulations only.

²Copper complex only

Effectiveness of Herbicides for Aquatic Weed Control - Continued

Effectiveness of Her	bicia	ies fa	or Aq	luati	c We	ed C	ontr	<u> 101 - 101 </u>	Cont	<u>ınue</u>	<u>a</u>						
Weed	Copper complexes (Copper sulfate)	2,4-D	Diquat (Reward)	Endothol Aquathol K & G	Endothol Hydrothol G & 191	Florpyrauxifen	Fluridone	Glyphosate	Sodium, Carbonate Peroxyhydrate	Trichlopyr	lmazapyr	Carfentrazone	Penoxsulam	Imazamox	Flumioxazin	Bispyribac	Tompramezone
Emergent plants																	
Alders	Р	Е	F	P	Р	-	P	Е	P	-	-	-	-	-	-	-	-
Alligatorweed	P	F	P	P	P	Е	G	E	P	Е	Е	G	G	G	G	Е	-
American lotus	P	Е	P	P	Р	Е	F	G	P	Е	Е	-	-	F	-	-	F
Arrowhead	Р	Е	G	G	G	-	-	Е	P	-	Е	-	G	-	G	Е	G
Buttonbush	P	Е	F	P	P	-	P	G	P	-	Е	-	-	-	G	-	-
Cattails	P	G	G	P	P	-	F	Е	P	-	Е	-	-	Е	P	-	-
Common reed	P	P	P	P	P	-	P	G	P	-	Е	-	-	FG	P	-	-
Fragrant & white waterlily	P	Е	P	P	P	-	Е	Е	P	Е	Е		-	G	F	F	-
Frogbit	P	Е	Е	-	-	-	-	-	P	Е	Е	-	-	E	G	Е	-
Grasses, most	P	P	P	P	P	-	P	G	P	-	Е	-	-	F	-	-	-
Maidencane	P	P	F	-	-	-	F	E	P	-	Е	-	-	-	-	-	-
Pickerelweed	P	G	G	-	-	-	P	F	P	Е	Е	-	G	E	-	F	-
Pond-edge annuals	P	-	G	ı	-	ı	Е	E	P	ı	Е	ı	•	-	ı	-	-
Rush	P	P	F	P	P	-	F	E	P	-	Е	-	-	-	-	-	-
Sedges and rushes	P	F	F	P	P	-	P	G	P	-	Е	-	-	-	P	F	-
Slender spikerush	P	-	G	-	-	-	G	P	P	-	-	-	G	F	-	-	-
Smartweed	P	Е	F	-	-	-	F	E	P	Е	Е	-	G	G	P	G	F
Spatterdock	P	Е	P	P	P	-	Е	G- E	P	Е	Е	-	-	G	-	-	-
Southern watergrass	P	P	-	-	-	ı	G	E	P	-	-	-	-	-	-	-	-
Torpedograss	P	P	P	-	-	-	F	G	P	-	Е	-	-	-	-	-	F
Watershield	P	Е	P	-	-	Е	G	G	P	-	-	-	-	G	G	-	-
Water pennywort	P	G	G	P	P	Е	P	G	P	Е	Е	-	Е	Е	G	G	-
Water primrose	P	Е	F	-	-	Е	F	Е	P	Е	Е	G	-	F	G	-	-
Willows	P	E	F	P	P	-	P	E	P	-	Е	-	-	-	-	P	-

E=excellent control (90 to 100%); G=good control (80 to 89%); F=fair control (70 to 79%); P=poor control (<70%). A blank space (-) indicates weed response is not known. ¹Ester formulations only.

²Copper complex only

Waiting Period (Days) Before Using Water After Application of Herbicides for Aquatic Weed Control

Control			F1 1	***					
Common Name	Trade Name	Irrigation	Fish Consumption	Watering Livestock	Swimming				
Copper	Crystalline copper sulfate and various liquid organic copper complexes	NR¹	NR	NR	NR				
2,4-D	Various formulations and manufacturers ²	Water use restrictions vary by formulation and manufacturer. Cellabels allow irrigation if an approved chemical assay has real acceptable levels. A few labels allow irrigation with specific wa							
Diquat	Reward	1 to 3 ³	NR	1	NR				
7. 1. 1. 11	Weedtrine D	5	NR	5	NR				
Endothall	Aquathol K	7 to 25	NR	7 to 25	NR				
	Aquathol granular	7 to 25	NR	7 to 25	NR				
	Aquathol Super K	7 to 25	NR	7 to 25	NR				
	Hydrothol 191	7 to 25	NR	7 to 25	NR				
	Hydrothol 191 granular	7 to 25	NR	7 to 25	NR				
Florpyrauxifen	ProcellaCOR	0.5-35	NR	NR	NR				
Fluridone	Avast, Sonar AS, Sonar SRP, Sonar PR, Sonar Q	7-30+	NR	NR	NR				
Glyphosate	Rodeo, AquaNeat, AquaMaster, AquaPro	NR	NR	NR	NR				
Sodium Carbonate Peroxyhydrate	Green Clean, Pak 27, Phycomycin	NR	NR	NR	NR				
Triclopyr	Renovate	1204		NR ⁵	NR				
Imazapyr	Habitat	120	NR	NR	NR				
Carfentrazone	Stingray	0-146	NR	0 to 1	NR				
Penoxsulam	Galleon	<30 ppb Turf <1 ppb Others	NR	NR	NR				
Imazamox	Clearcast	See note 7	NR	NR	NR				
Flumioxazin	Clipper	5 days	NR	NR	NR				
Bispyribac	Tradewind	< 1 ppb	NR	< 1 ppb	NR				
Tompramezone	Oasis	< 1 ppb	0	0	0				
1NR - No restrictions									

 $^{{}^{1}}NR$ = No restrictions.

 $^{^2 \}mbox{Most}$ formulations do not permit application to ponds used for irrigation or for watering dairy cattle.

³Three days for irrigation of turf and nonfood crops; five days for irrigation of food crops (including tobacco) or for preparation of agricultural sprays.

⁴No restriction for established grasses and assay to reduce restriction time.

⁵14-day restriction on grazing site and growing. Season grazing restriction on lactating livestock after irrigating pasture.

⁶¹ day if <20% of surface acreage is treated. 14 days if >than 20% is treated. Certified lab test of <5 ppb.

⁷ DO NOT use treated water for greenhouses, nurseries or hydroponics – bioassay for canola, onions, potatoes or sugar beets; other crops 1 day

Common Aquatic Plants Consumed by Grass Carp¹

Plants in order of common name preference

land in order of common name preferen		
hydrilla 1	hygrophila 9	maidencane ² (<i>Panicum</i>) 16
chara (muskgrass) 2	cattail ² 10	parrot feather 16
pondweeds (Potamogetan) 3	torpedograss 10	know grass (Paspalum) 17
bushy pondweed (Southern naiad) 4	salvinia 10	water hyacinth 17
elodea 5	water-aloe (Stratiotes) 11	giant bulrush ² 18
watermeal 6	watercress 12	water lettuce 18
duckweeds 7	torpedograss 13	soft-stem bulrush ² 19
water-fern (Azolla) 7	Eurasian watermilfoil 14	
coontail 8	eel grass (Vallisneria) 15	

¹ Adapted from "Grass Carp - A Fish for Biological Management of Hydrilla and Other Aquatic Weeds in Florida" by David L. Sutton and Vernon V. Vandiver, Jr., University of Florida IFAS, Bulletin 867; and from "Managing Aquatic Vegetation With Grass Carp - A Guide For Water Resource Managers" edited by John R. Cassani, American Fisheries Society, Bethesda, Maryland.

Aquatic Plant Management Internet References

AQUAPLANT - A Pond Manager Diagnostic Tool – Texas AgriLife Extension Service, Texas A&M University http://aquaplant.tamu.edu/

Aquatic Plant Control Research Program - U.S. Army Corps of Engineers http://el.erdc.usace.army.mil/aqua/

Aquatic Plant Information System

http://el.erdc.usace.army.mil/aqua/apis/apishelp.htm

Center for Aquatic and Invasive Plants - University of Florida, IFAS

http://plants.ifas.ufl.edu/

South Carolina Department of Health and Environmental Control - NPDES Permitting

http://www.scdhec.gov/environment/water/npdes_pesticide.htm

South Carolina Department of Natural Resources - Commercial Aquatic Pesticide Applicators

www.dnr.sc.gov/wildlife/publications/pdf/LakeMgtConsultants.pdf

Aquatic Plant Management Mobile Apps

AQUAPLANT - A Pond Manager Diagnostic Tool – Texas AgriLife Extension Service, Texas A&M University http://aquaplant.tamu.edu/useful-apps/

AQUACIDE - Aquatic Herbicide Selection, Effectiveness, and Restriction Guide - Texas AgriLife Extension Service,

Texas A&M University

http://aquaplant.tamu.edu/useful-apps/

PONDCALC - Pond Size and Volume Calculator – Texas AgriLife Extension Service, Texas A&M University http://aquaplant.tamu.edu/useful-apps/

Aquatic Plants - Aquatic Plant Identification Tool -NC State University

http://www.weedscience.ncsu.edu/aquaticweeds

²Young, succulent, underwater shoots are preferred. Some plants have the same number, which means grass carp like them equally

Pesticide Recordkeeping Form

Name and Certification Number	Application Date*	Brand or Product Name	EPA Registration Number	Size of Area Treated	Rate Per Unit**	Total Amount Applied	Location	Crop
BT .		L					l	1

Notes:		

DEPARTMENT OF PESTICIDE REGULATION

https://www.clemson.edu/public/regulatory/pesticide-regulation/

The Department of Pesticide Regulation (DPR) is the South Carolina regulatory and investigative agency for pesticides. The DPR enforces the South Carolina Pesticide Control Act (SCPCA), the South Carolina Chemigation Act (SCCA), the state groundwater plan, as well as the Federal Pesticide Recordkeeping Requirement and the EPA's Worker Protection Standard (WPS) and the Fish & Wildlife Service's Endangered Species Program. The DPR also registers pesticides for South Carolina, licenses pesticide applicators and pesticide dealers, and performs quality assurance analysis of pesticide formulations



Regulatory Inspectors Territory Map:

Territory 1	Territory 2	Territory 3
Donell Glover 864.646.2174 <u>donellg@clemson.edu</u>	Ernie Schoonover 864.245.2488 <u>ernestj@clemson.edu</u>	Abe Green 803.628.0303 <u>jonieg@clemson.edu</u>
Territory 4	Territory 5	Territory 6
Dan James 803.403.7262 <u>wdjames@clemson.edu</u>	Leslie Godfrey, Field Supervisor 803.736.7680 x.112 <u>lgdfry@clemson.edu</u>	Roger Lind 803.736.7680 x.116 <u>rlind@clemson.edu</u>
Territory 7	Territory 8	Territory 9
Michael Tucker 843.667.1393 mt6@clemson.edu	Diana Canaday¹ 843.957.1727 dcanada@clemson.edu	Michael Russell 843.225.7063 russel4@clemson.edu Matthew Rogers ² 864.655.5034 rogers4@clemson.edu
Territory 10	Territory 11	Territory 12
Cecil Hernandez³ Field Supervisor 843.225.7062 chrnndz@clemson.edu Vacant 864.646.2150	Kristin Lenox-Rustin 843.696.5839 klenox@clemson.edu	Kevin DeLorenzo ⁴ Structural Program Manager 843.225.7065 <u>kdelore@clemson.edu</u>

1Georgetown - northern half, North of Winyah Bay across to North of Andrews; ²Structural Compliance Inspections ³Charleston - eastern half East of Cooper RiverGeorgetown - southern half to Hwy 17 bridge across to Andrews; ⁴Downtown Charleston, North Charleston, West Ashley including all the sea islands down to and including Edisto.

Disclaimer

The mention of a pesticide product is not an endorsement nor discrimination against any other product by Clemson University Cooperative Extension Service. Pesticide products not mentioned here may also be efficacious and their absence from these recommendations does not necessarily mean that they are not also effective pest management tools. These recommendations are not meant to be an exhaustive recommendation, and associated comments, given here are in all cases are superseded by the pesticide product labels.

It is your responsibility as a pesticide user to read and follow the instructions on the product label in deciding your pesticide purchases and in their use, including mix/loading of the product, application, clean-up, and the disposal of unwanted product, rinsates, and clean empty product containers. **Remember: The Label is the Law**. For further assistance, please contact your local county Extension office.

The Clemson University Cooperative Extension Service offers its programs to people of all ages, regardless of race, color, sex, religion, national origin, disability, political beliefs, sexual orientation, marital or family status and is an equal opportunity employer.

Clemson University Cooperating with U.S. Department of Agriculture, South Carolina Counties, Extension Service, Clemson, South Carolina. Issued in Furtherance of Cooperative Extension Work in Agriculture and Home Economics, Acts of May 8 and June 30, 1914

Public Service Activities